

Statewide Sanitary Sewer Overflow (SSO) Reduction Program Review and Update

Jim Fischer, P.E.

Division of Water Quality / WDR Unit

State Water Resources Control Board

1001 I Street, 15th Floor, Sacramento, CA 95818

Slide

Overview

- 1. Program Goals
- 2. Background and History
- 3. Goals of Review and Update Process
- 4. Next Steps
- 5. Statewide Spill Data Summary
- 6. Statewide Implementation Activities
- 7. Program Contacts & Information

1. Program Goals

- Reduce Sanitary Sewer Overflows (SSOs) and the volume of sewage spilled statewide
- Protect public health, safety and the environment
- Timely notification for spill responders

2. Background and History

Slide !

- Resolution No. 2004-0080 directed staff to develop statewide program to reduce SSOs
- Statewide SSO General Order <u>adopted May 2, 2006</u>
- Monitoring and Reporting Program (MRP) revised February 2008 to enhance early notification requirements
- Over 3 years experience implementing program

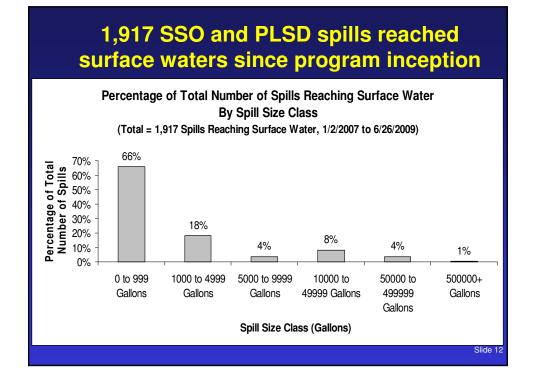
3. Goals of Review and Update Process

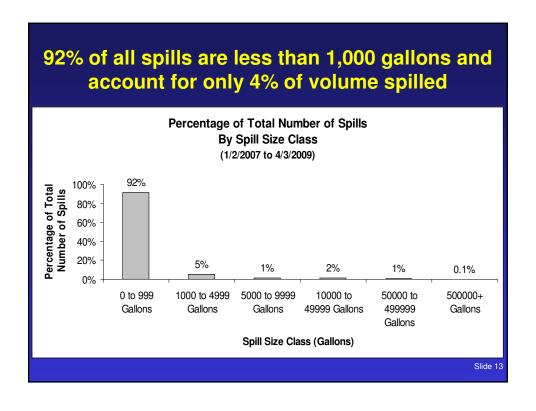
- 1. Improve performance of statewide SSO Reduction Program
- 2. Improve existing SSO General Order
- 3. Accurately capture stakeholder experiences, suggestions and comments in a transparent manner to help shape future staff proposal

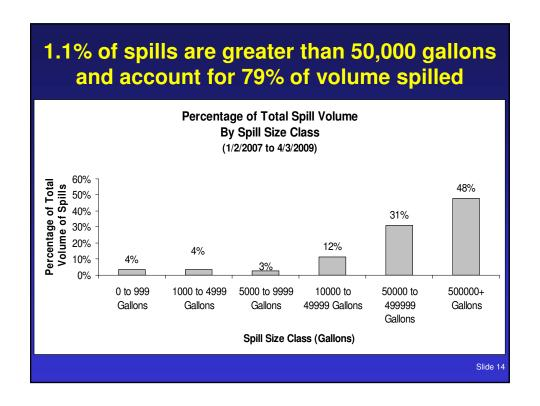
4. Next Steps

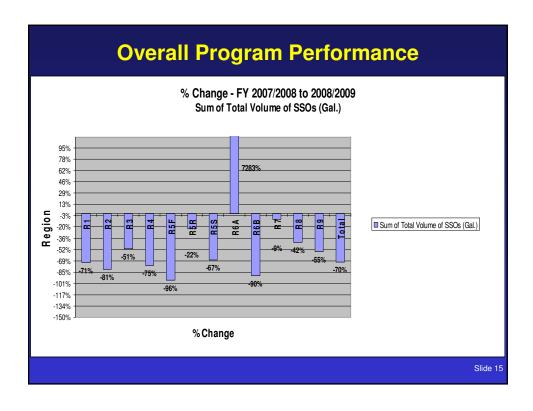
- 1. Comments solicited from public meetings will be compiled and posted on SSO website
- 2. Staff will meet with Regional Boards to solicit input and draft new Order (to be circulated for public comment est. 12/2009)
- 3. State Water Board will hold a public workshop on staff proposal (est. early 2010)
- 4. Final staff proposal will be presented to State Water Board for adoption (est. mid 2010)

5. Statewide Spill Data Summary



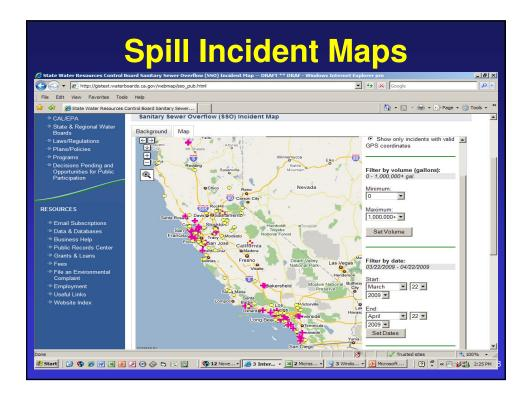






Spill Incident Maps Slide 16

- Provides geospatial presentation of <u>certified</u> SSO and Private Lateral spills
- Helps Water Boards fulfill mandates to make sewage spill maps available to the public using GIS wherever possible
- Released to public May 2009 (version 1)



6. Statewide Implementation Activities

Slide 19

Initial areas of implementation:

- 1. Enrollment for Coverage (~1,100 systems)
- 2. Online SSO Data System (California Integrated Water Quality System, CIWQS)
- 3. Outreach and Education

Current areas of implementation:

- 1. Compliance and Enforcement
- 2. Collection System Audits
 - targeted and random conducted with staff from Regional Water Boards

Appendix 4

Statewide Sanitary Sewer Overflow Reduction Program Annual Compliance Report



(avaliable for download on State Water Board SSO website)

Slide 21

Target Areas for Compliance

- Enrollment for Coverage: applicable dischargers failing to enroll for coverage under the SSO General Order
- SSO Monthly Reporting: enrollees failing to report monthly SSOs or execute required monthly "No Spill Certifications"
- SSMP CIWQS Certification (time schedule): enrollees failing to comply with the CIWQS certification for all SSMP elements
- <u>Collection System Questionnaire:</u> enrollees failing to complete and annually update required Collection System Questionnaire
- SSMP Completeness: completeness of individual SSMP elements
- Reporting Accuracy: evaluate accuracy of enrollee reporting
- SSO Spill Enforcement: assist Regional Water Boards with follow-up spill enforcement actions and investigations

Statewide Compliance Summary

- CIWQS Monthly Reporting Compliance
 (Spill Reporting / No Spill Certifications) ~ 61%
- SSMP Certification Compliance ~ 50%
- Collection System Questionnaire Compliance ~ 85%

Slide 23

Statewide Compliance and Enforcement Plan

- Discusses details of State and Regional Board work activities to help improve statewide compliance over next 12 months
- Public release 11/09 (est.)

2009-2010 Compliance Goals

- SSO Reporting: current = 61% target 85%
- SSMP CIWQS Certification: current = 50% target 75%
- Collection System Question: current = 85% target 95%
- SSMP Completeness: target 24 statewide audits
- Reporting Accuracy: target 24 statewide audits
- SSO Spill Enforcement: target increase by 25%

Slide 25

Program Contacts & Information

Jim Fischer, P.E.

SSO Review and Update
Audits: northern California

916-341-5548

jfischer@waterboards.ca.gov

Russell Norman, P.E.

Data & SSO User Group

Audits: southern California

916-323-5598

rnorman@waterboards.ca.gov

SSO Main Website:

http://www.waterboards.ca.gov/water_issues/programs/sso/index.shtml

List Serve Sign-Up:

http://www.waterboards.ca.gov/resources/email_subscriptions/swrcb_subscribe.shtml

List of Questions

1. SSO General Order Applicability and Enrollment

2:00-2:30pm

Slide 27

List of Questions

2. Notification and Reporting Requirements

2:30-3:00pm

List of Questions

3. Sewer System Management Plan (SSMP) Requirements

3:00-3:30pm

Slide 29

List of Questions

4. Compliance

3:30-4:00pm

List of Questions

5. Order Interpretation

4:00-4:30pm

Slide 31

List of Questions

6. Other Issues

4:30-5:00pm

Program Contacts & Information

Jim Fischer, P.E.

SSO Review and Update Audits: northern California

916-341-5548

jfischer@waterboards.ca.gov

Russell Norman, P.E.

Data & SSO User Group Audits: southern California

916-323-5598

rnorman@waterboards.ca.gov

SSO Main Website:

http://www.waterboards.ca.gov/water_issues/programs/sso/index.shtml

List Serve Sign-Up:

http://www.waterboards.ca.gov/resources/email_subscriptions/swrcb_subscribe.shtml