BACKGROUND

- SCCWRP conducts a laboratory intercalibration study once every five years
 - Done as part of our collaborative regional monitoring program to ensure that data from multiple laboratories are comparable
- We have done exercises for a wide array of analytes
 - Organic chemistry
 - Inorganic chemistry
 - Nutrient and acidification chemistry
 - Microbiology
 - Toxicology
 - Benthic invertebrate identifications
- The SCCWRP Commission tells me that this is the most valuable part of our regional monitoring

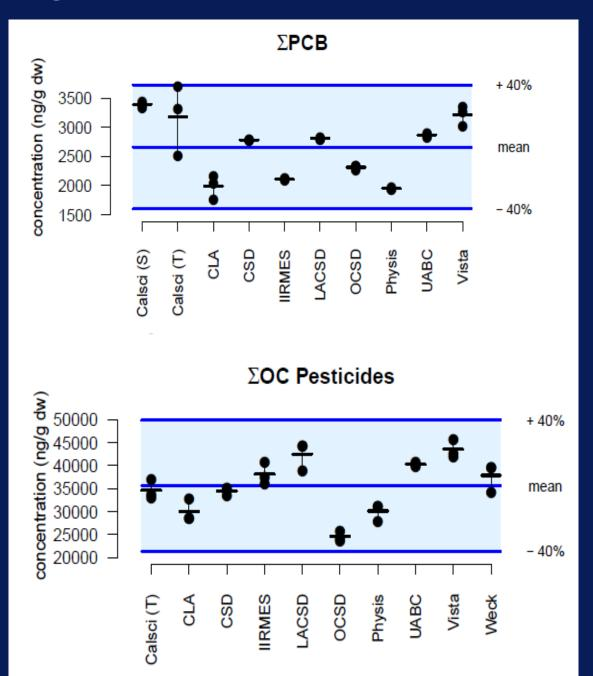
WHY AM I HERE TODAY?

- ELAP asked SCCWRP to include other laboratories in the chemistry portion of the 2018 exercise
 - Historically, it has been limited to laboratories participating in the regional monitoring
 - We are also in discussion with SFEI about including some of the labs that participate in the San Francisco Bay RMP
- I would like to discuss with you how ELAP labs might participate
 - Provide some details about what is involved for participants
- Get your feedback on how we can make this most valuable to ELAP and ELAP labs

APPROACH

- Gather large volume ambient sediment samples
 - Carefully and completely homogenize the sample
 - Send samples (and replicates) blind to each participating laboratory
- Examine reproducibility within and across laboratories
- Several potential analytes
 - We have historically done PAHs, PCBs, pesticides, and metals
 - We are considering adding harmful algal bloom chemistry this year
 - We are open to adding/modifying to accommodate ELTAC interests

Bight '13 Sediment Intercalibration



BENEFITS

- ELAP clients benefit from better understanding of within/across laboratory consistency
 - How much uncertainty do we have with results for real world samples
- Individual laboratories benefit from a better understanding of their relative performance
 - Many labs improve comparability following the study
 - It is also a potential marketing tool some Southern California entities even require it now as part of they RFP process
- ELAP benefits from the context for results from traditional performance evaluation samples
 - How do results compare between the PE and real world samples?

1998 SEDIMENT PAHs – FIRST ROUND

COMPOUND	LAB-1	LAB-2	LAB-3	LAB-4	LAB-5	LAB-6
2-Methylnaphthalene	ND	57	78	5	54	119
Biphenyl	ND	44	54	17	25	57
2,6-Dimethylnaphthalene	28	30	62	ND	39	64
Phenanthrene	ND	36	60	9	64	52
Fluoranthene	ND	ND	53	12	57	64
Pyrene	43	255	374	20	109	108
Benz[a]anthracene	ND	ND	79	9	47	49
Chrysene	ND	ND	67	9	53	25
Benzo[e]pyrene	ND	233	241	19	191	77
Benzo[a]pyrene	ND	ND	236	16	186	64
Perylene	41	359	312	20	165	138
Benzo[g,h,i]pyrene	ND	ND	91	ND	112	37
TOTAL	137	1130	2300	177	1430	1280

1998 SEDIMENT PAHS – FINAL ROUND

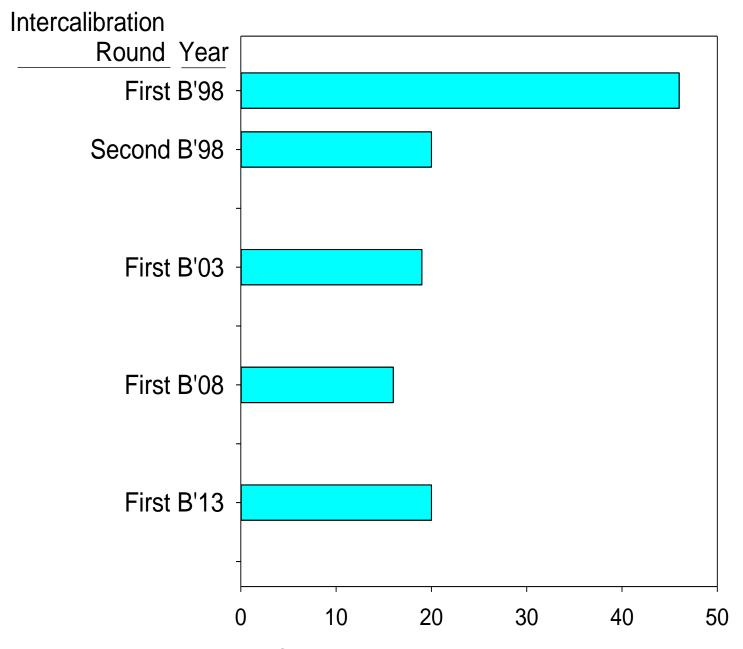
COMPOUND	LAB-1	LAB-2	LAB-3	LAB-4	LAB-5	LAB-6
2-Methylnapthalene	59	54	63	56	62	54
Biphenyl	53	26	39	47	41	33
2,6- Dimethylnaphtalene	103	31	75	79	46	28
	70	74	5 2	50	C4	CC
Phenanthrene	76	71	53	58	64	66
Fluoranthene	45	68	55	39	75	75
Pyrene	139	215	137	138	163	168
Benz[a]anthracene	51	46	61	56	52	60
Chrysene	49	58	63	78	71	63
Benzo[e]pyrene	139	124	193	131	103	113
Benzo[a]pyrene	95	141	203	109	79	52
Perylene	168	259	227	237	119	142
Benzo[g,h,l,]perylene	25	99	75	ND	110	91
TOTAL	1,391	1,572	1,748	1,418	1,344	1,296

THERE IS MEMORY IN THE SYSTEM

Range Between Laboratories - PAHs

Study	Concentration Range (ng/dry g)	Coefficient of Variation
Bight 98- Before	137 - 2,300	67%
Bight 98- After	1,180 - 1,750	15%
Bight 03- Before	1,035 - 1,936	27%
Bight 08- Before	1,251 - 1,982	21%

Split Sediment Sample for Total PCBs

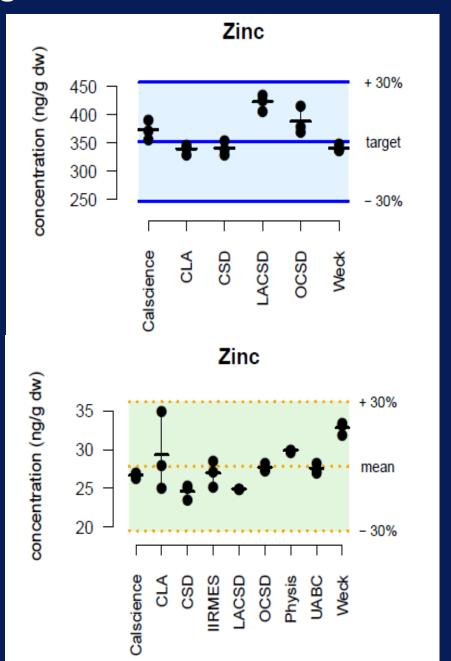


Coefficient of Variation Among Labs

BENEFITS

- ELAP clients benefit from better understanding of within/across laboratory consistency
 - How much uncertainty do we have with results for real world samples
- Individual laboratories benefit from a better understanding of their relative performance
 - Many labs improve comparability following the study
 - It is also a potential marketing tool some Southern California entities even require it now as part of they RFP process
- ELAP benefits from the context for results from traditional performance evaluation samples
 - How do results compare between the PE and real world samples?

Bight '13 Sediment Intercalibration



ERA Certified Reference Material

Field Collected Material

VISION

Voluntary

- ELAP is not using this as part of their accreditation process
- They hope this process will help labs improve

Anonymous

- Lab results will be presented by lab "letter"
- Labs will know which letter they are, but not that of other labs
- Labs are free to disclose their results and to use them in marketing if they so choose

No cost

- There will be no charge by SCCWRP to participate
- Labs will not be paid to participate
- ELAP will cover the cost of sample shipment
- Labs cover their own travel cost to the post-exercise debrief meeting

TIMING

- Planning to conduct the intercalibration study in March
 - Results from the laboratories would be due by April
- Need to decide on matrices and analytes by February
- Would like an idea of how many additional laboratories will be participating by end of January