CALIFORNIA REGIONAL WATER QUALITY CONTROL BOARD SAN DIEGO REGION

2375 Northside Drive. Suite 100, San Diego, CA 92108 (619) 516-1990 • Fax (619) 516-1994 http://www.waterboards.ca.gov/sandiego/

TENTATIVE ORDER NO. R9-2018-0059 NPDES NO. CA0107395

WASTE DISCHARGE REQUIREMENTS FOR THE ENCINA WASTEWATER AUTHORITY ENCINA WATER POLLUTION CONTROL FACILITY AND SATELLITE WASTEWATER TREATMENT PLANTS DISCHARGE TO THE PACIFIC OCEAN THROUGH THE ENCINA OCEAN OUTFALL

The following Discharger is subject to waste discharge requirements (WDRs) set forth in this Order:

Table 1. Discharger Information

Discharger	Encina Wastewater Authority (EWA)	Encina Wastewater Authority (EWA)				
Name of Facility	Encina Ocean Outfall (EOO)	Encina Ocean Outfall (EOO)				
	Encina Water Pollution Control Facility (EWPCF)	6200 Avenida Encinas Carlsbad, CA 92011-1095				
Facility Address	Meadowlark Water Reclamation Plant (MWRP)	7941 Corintia Street Carlsbad, CA 92009				
	Carlsbad Water Reclamation Facility (CWRF)	6220 Avenida Encinas Carlsbad, CA 92011				

Table 2. Discharge Location

Discharge Point	Effluent Description	Discharge Point Latitude (North)	Discharge Point Longitude (West)	Receiving Water
001	Secondary- and tertiary-treated wastewater, and waste brine	33º 06' 33.59"	117º 20' 52.77"	Pacific Ocean

Table 3. Administrative Information

This Order was adopted on:	September 12, 2018
This Order shall become effective on:	November 1, 2018
This Order shall expire on:	October 31, 2023
The Discharger shall file a Report of Waste Discharge (ROWD) as an application for reissuance of WDRs in accordance with title 23, California Code of Regulations (CCR), and an application for reissuance of a National Pollutant Discharge Elimination System (NPDES) permit no later than:	180 days prior to the Order expiration date
The U.S. Environmental Protection Agency (USEPA) and the California Regional Water Quality Control Board, San Diego Region have classified this discharge as follows	Major

I, David W. Gibson, Executive Officer, do hereby certify that this Order with all attachments is a
full, true, and correct copy of the Order adopted by the California Regional Water Quality
Control Board, San Diego Region, on the date indicated above.

 Tentative
David W. Gibson, Executive Office

CONTENTS

Ι.	Facility Information	3
II.	Findings	
III.	Discharge Prohibitions	4
IV.	Effluent Limitations and Discharge Specifications	4
	A. Effluent Limitations and Performance Goals – Discharge Point No. 001	4
	1. Effluent Limitations – Discharge Point No. 001	4
	2. Performance Goals	7
	B. Land Discharge Specifications – Not Applicable	12
	C. Recycling Specifications – Not Applicable	
٧.	Receiving Water Limitations	
	A. Surface Water Limitation	12
	B. Groundwater Limitations – Not Applicable	14
VI.	Provisions	14
	A. Standard Provisions	14
	B. Monitoring and Reporting Program (MRP) Requirements	14
	C. Special Provisions	
	1. Reopener Provisions	15
	2. Special Studies, Technical Reports, and Additional Monitoring Requirements	16
	3. Best Management Practices and Pollution Prevention	18
	4. Construction, Operation and Maintenance Specifications	19
	5. Special Provisions for Publicly-Owned Treatment Works (POTWs)	20
	6. Other Special Provisions – Not Applicable	29
	7. Compliance Schedules – Not Applicable	29
VII.	Compliance Determination	29
	TADLES	
Toh	TABLES ble 1. Discharger Information	4
	ble 2. Discharge Location	
	ble 3. Administrative Information	
Tab	ble 4. EPWCF Effluent Limitations at M-001 ¹	ا 5
	ble 5. MWRP Effluent Limitations at M-002 ¹	
	ble 6. CWRF Effluent Limitations at M-005 ¹	
	ble 7. Effluent Limitations at Discharge Point No. 001 (M-004) ¹	
	ble 8. Performance Goals ¹	
Tab	Die 6. Felloffilance Goals	
	ATTACHMENTS	
	achment A – Definitions	
	achment B – Map	
	achment C – Flow Schematic	
	achment D – Standard Provisions	
	achment E – Monitoring and Reporting Program	
	achment F – Fact Sheet	
	achment G – Discharge Prohibitions contained in the Ocean Plan and Basin Plan	
Λtta	achment H - Dilution Model Information	H_1

I. FACILITY INFORMATION

Information describing the Encina Water Pollution Control Facility (EWPCF), the Meadowlark Water Reclamation Plant (MWRP), the Carlsbad Water Reclamation Facility (CWRF), the land outfall for the MWRP, and the Encina Ocean Outfall (EOO) (collectively referred to as the Facilities) is summarized in Table 1 and in sections I and II of the Fact Sheet (Attachment F). Section I of the Fact Sheet also includes information regarding the Encina Wastewater Authority's (EWA's or Discharger's) permit application.

II. FINDINGS

The California Regional Water Quality Control Board, San Diego Region (San Diego Water Board), finds:

- A. Legal Authorities. This Order serves as WDRs pursuant to article 4, chapter 4, division 7 of the California Water Code (Water Code) (commencing with section 13260). This Order is also issued pursuant to section 402 of the federal Clean Water Act (CWA) and implementing regulations adopted by the USEPA and chapter 5.5, division 7 of the Water Code (commencing with section 13370). This Order shall serve as an NPDES permit authorizing the Discharger to discharge into waters of the U.S. at the discharge location described in Table 2 subject to the WDRs in this Order.
- **B.** Background and Rationale for Requirements. The San Diego Water Board developed the requirements in this Order based on information submitted as part of the application, through monitoring and reporting programs, and other available information. The Fact Sheet (Attachment F), which contains background information and rationale for the requirements in this Order, is hereby incorporated into and constitutes Findings for this Order. Attachments A through E, G, and H are also incorporated into this Order.
- C. Provisions and Requirements Implementing State Law. The provisions/requirements in subsections IV.B, IV.C, and V.B, VI.A.2.a, VI.C.1.b, VI.C.1.c, and VI.C.4.a-d are included to implement State law only. These provisions/requirements are not required or authorized under the federal CWA; consequently, violations of these provisions/requirements are not subject to the enforcement remedies that are available for NPDES violations.
- D. Executive Officer Delegation of Authority. The San Diego Water Board by prior resolution has delegated all matters that may legally be delegated to its Executive Officer to act on its behalf pursuant to Water Code section 13223. Therefore, the Executive Officer is authorized to act on the San Diego Water Board's behalf on any matter within this Order unless such delegation is unlawful under Water Code section 13223 or this Order explicitly states otherwise.
- **E. Notification of Interested Parties.** The San Diego Water Board has notified the Discharger and interested agencies and persons of its intent to prescribe WDRs for the discharge and has provided them with an opportunity to submit their written comments and recommendations. The San Diego Water Board has also provided an opportunity for the Discharger and interested agencies and persons to submit oral comments and recommendations at a public hearing. Details of the notification are provided in the Fact Sheet (Attachment F).
- **F.** Consideration of Public Comment. The San Diego Water Board, in a public meeting, heard and considered all comments pertaining to the discharge. Details of the Public Hearing are provided in the Fact Sheet.

THEREFORE, IT IS HEREBY ORDERED, that this Order supersedes Order No. R9-2011-0019 except for enforcement purposes, and, in order to meet the provisions contained in division 7 of the Water Code (commencing with section 13000) and regulations adopted thereunder, and the provisions of the CWA and regulations and guidelines adopted thereunder, the Discharger shall comply with the requirements in this Order. The Discharger is hereby authorized to discharge subject to WDRs in this Order at the discharge location described in Table 2 to the Pacific Ocean off the coast of San Diego County. If any part of this Order is subject to a temporary stay of enforcement, unless otherwise specified in the order granting stay, the Discharger shall comply with the analogous portions of Order No. R9-2011-0019. This action in no way prevents the San Diego Water Board from taking enforcement action for past violations of Order No. R9-2011-0019.

III. DISCHARGE PROHIBITIONS

- **A.** The discharge of waste from the EWPCF and the MWRP not treated by a secondary treatment process and not in compliance with the effluent limitations specified in section IV.A of this Order, and/or to a location other than Discharge Point No. 001, unless specifically regulated by this Order or separate WDRs, is prohibited.
- **B.** The discharge of waste from the CWRF not in compliance with the effluent limitations specified in section IV.A of this Order, and/or to a location other than Discharge Point No. 001, unless specifically regulated by this Order or separate WDRs, is prohibited.
- **C.** The Discharger must comply with *Water Quality Control Plan for Ocean Waters of California, California Ocean Plan* (Ocean Plan) Discharge Prohibitions, incorporated into this Order as if fully set forth herein and summarized in Attachment G, as a condition of this Order.
- **D.** The Discharger must comply with Discharge Prohibitions contained in chapter 4 of the *Water Quality Control Plan for the San Diego Basin* (Basin Plan), incorporated into this Order as if fully set forth herein and summarized in Attachment G, as a condition of this Order.

IV. EFFLUENT LIMITATIONS AND DISCHARGE SPECIFICATIONS

- A. Effluent Limitations and Performance Goals Discharge Point No. 001
 - 1. Effluent Limitations Discharge Point No. 001
 - a. The Discharger shall maintain compliance with the following effluent limitations for the EWPCF, with compliance measured at Monitoring Location M-001, as described in the Monitoring and Reporting Program (MRP, Attachment E):

Table 4. EPWCF Effluent Limitations at M-0011

			Effluent Limitations ^{2,3}				
Parameter	Units	Average Monthly	Average Weekly	Instantaneous Minimum	Instantaneous Maximum		
Flow	million gallons per day (MGD)	40.5					
Carbonaceous Biochemical Oxygen Demand 5-day @ 20 degrees Celsius (°C)	milligram per liter (mg/L)	25	40				
	pounds per day (lbs/day)	8,400	14,000				
(CBOD ₅)	% Removal	≥85					
	mg/L	30	45				
Total Suspended Solids(TSS)	lbs/day	10,000	15,000				
301103(133)	% Removal	≥85					
Oil and Grease	mg/L	25	40		75		
Oli and Grease	lbs/day	8,400	14,000		25,000		
Settleable Solids	milliliter per liter (ml/L)	1.0	1.5		3.0		
Turbidity	nephelometric turbidity unit (NTU)	75	100		225		
рН	standard units			6.0	9.0		

See Attachment A for definitions of abbreviations and a glossary of common terms used in this Order.

b. The Discharger shall maintain compliance with the following effluent limitations for the MWRP, with compliance measured at Monitoring Location M-002, as described in the MRP, Attachment E:

Table 5. MWRP Effluent Limitations at M-0021

		Effluent Limitations ^{2,3}						
Parameter	Units	Average Monthly	Average Weekly	Maximum Daily	Instantaneous Minimum	Instantaneous Maximum		
Flow	MGD			5				
	mg/L	25	40					
CBOD ₅	lbs/day	1,000	1,700					
	% Removal	≥85						
	mg/L	30	45					
TSS	lbs/day	1,300	1,900					
	% Removal	≥85						
Oil and Grease	mg/L	25	40			75		
Oil and Grease	lbs/day	1,000	1,700			3,100		
Settleable Solids	ml/L	1.0	1.5			3.0		
Turbidity	NTU	75	100			225		
pН	standard units				6.0	9.0		

² Scientific "E" notation is used to express certain values. In scientific "E" notation, the number following the "E" indicates that position of the decimal point in the value. Negative numbers after the "E" indicate that the value is less than 1, and positive numbers after the "E" indicate that the value is greater than 1. In this notation, a value of 6.1E-02 represents 6.1 x 10⁻² or 0.061, 6.1E+02 represents 6.1 x 10² or 610, and 6.1E+00 represents 6.1 x 10⁰ or 6.1.

³ The mass emission rate (MER) limitation, in lbs/day, was calculated based on the following equation: MER (lbs/day) = 8.34 x Q x C, where Q is the permitted flow for the EWPCF (40.5 MGD) and C is the concentration (mg/L).

6.0

9.0

- ¹ See Attachment A for definitions of abbreviations and a glossary of common terms used in this Order.
- ² Scientific "E" notation is used to express certain values. In scientific "E" notation, the number following the "E" indicates that position of the decimal point in the value. Negative numbers after the "E" indicate that the value is less than 1, and positive numbers after the "E" indicate that the value is greater than 1. In this notation, a value of 6.1E-02 represents 6.1 x 10⁻² or 0.061, 6.1E+02 represents 6.1 x 10⁰ or 610, and 6.1E+00 represents 6.1 x 10⁰ or 6.1.
- ³ The MER limitation, in lbs/day, was calculated based on the following equation: MER (lbs/day) = 8.34 x Q x C, where Q is the permitted flow for the MWRP (5 MGD) and C is the concentration (mg/L).
 - c. The Discharger shall maintain compliance with the following effluent limitations for the CWRF, with compliance measured at Monitoring Location M-005, as described in the MRP, Attachment E:

Effluent Limitations Parameter Units Average Maximum Instantaneous Instantaneous Average Monthly Maximum Weekly Daily Minimum Flow MGD 0.2 60 -mg/L ------**Total Suspended Solids** lbs/day 100 mg/L 25 40 75 Oil and Grease 42 125 lbs/dav 67 Settleable Solids ml/L 1.0 1.5 ----3.0 NTU **Turbidity** 75 100 225 --

Table 6. CWRF Effluent Limitations at M-005¹

See Attachment A for definitions of abbreviations and a glossary of common terms used in this Order.

standard units

рΗ

- Scientific "E" notation is used to express certain values. In scientific "E" notation, the number following the "E" indicates that position of the decimal point in the value. Negative numbers after the "E" indicate that the value is less than 1, and positive numbers after the "E" indicate that the value is greater than 1. In this notation, a value of 6.1E-02 represents 6.1 x 10⁻² or 0.061, 6.1E+02 represents 6.1 x 10² or 610, and 6.1E+00 represents 6.1 x 10⁰ or 6.1.
- The MER limitation, in lbs/day, was calculated based on the following equation: MER (lbs/day) = 8.34 x Q x C, where Q is the permitted flow for the CWRF (0.2 MGD) and C is the concentration (mg/L).
 - d. The Discharger shall maintain compliance with the following effluent limitations for the combined flow from the EWPCF, the MWRP, and the CWRF at Discharge Point No. 001, with compliance measured at Monitoring Location M-004, as described in the MRP (Attachment E):

Table 7. Effluent Limitations at Discharge Point No. 001 (M-004)¹

		Effluent Limitations ^{2,3}					
Parameter	Units	6-Month Median	Average Monthly	Maximum Daily	Instantaneous Minimum		
Flow	MGD		4				
Total Chlorine Residual⁵	microgram per liter (µg/L)	2.9E+02		1.2E+03	8.7E+03		
	lbs/day	1.0E+02	-	4.2E+02	3.1E+03		
Chronic Toxicity ^{6,7}	"Pass" / "Fail"		1	"Pass"			

- ¹ See Attachment A for definitions of abbreviations and a glossary of common terms used in this Order.
- ² Scientific "E" notation is used to express certain values. In scientific "E" notation, the number following the "E" indicates that position of the decimal point in the value. Negative numbers after the "E" indicate that the value is less than 1, and

positive numbers after the "E" indicate that the value is greater than 1. In this notation a value of 6.1E-02 represents 6.1 \times 10⁻² or 0.061, 6.1E+02 represents 6.1 \times 10⁰ or 6.1E, and 6.1E+00 represents 6.1 \times 10⁰ or 6.1.

- The MER limitation, in lbs/day, was calculated based on the following equation: MER (lbs/day) = 8.34 x Q x C, where Q is the permitted flow for the EOO (43.3 MGD) and C is the concentration (mg/L).
- During dry-weather months (May to October) the calendar-monthly average flow rate shall not exceed 43.3 MGD. During wet-weather months (November to April) the calendar-monthly average flow rate shall not exceed 52.6 MGD.
- The water quality objectives for total chlorine residual applicable to intermittent discharges not exceeding two hours, shall be determined through the use of the following equation:

 $\log y = 0.43 (\log x) + 1.8,$

where

- y = The water quality objective (in ug/l) to apply when chlorine is being discharged.
- x =The duration of uninterrupted chlorine discharge in minutes.

Actual effluent limitations for total chlorine, when discharging intermittently, shall then be determined according to Implementation Procedures for Table B from the Ocean Plan, using a minimum probable initial dilution factor of 144 and a flow rate of 43.3 MGD.

If the water quality objectives and effluent limitations for total chlorine residual are calculated using the above produces, the calculations shall be included in the Self-Monitoring Report (SMR) as an attachment.

- ⁶ As specified in section VII.L of this Order and section III.C of the MRP (Attachment E).
- The chronic toxicity effluent limitation is protective of both the numeric acute and chronic toxicity 2015 Ocean Plan water quality objectives. The effluent limitation will be implemented using Short-term Methods for Estimating the Chronic Toxicity of Effluents and Receiving Waters to West Coast Marine and Estuarine Organisms (EPA/600/R-95/136, 1995); current USEPA guidance in the National Pollutant Discharge Elimination System Test of Significant Toxicity Implementation Document (EPA 833-R-10-003, June 2010) (https://www3.epa.gov/npdes/pubs/wet_final_tst_implementation2010.pdf); and USEPA Regions 8, 9, and 10, Toxicity Training Tool (January 2010).

2. Performance Goals

Parameters that do not have reasonable potential to cause or contribute to an exceedance of water quality objectives, or for which reasonable potential to cause or contribute to an exceedance of water quality objectives cannot be determined, are referred to as performance goal parameters and are assigned the performance goals listed in Table 8. Performance goal parameters shall be monitored at Monitoring Location M-004, as described in the MRP (Attachment E). The San Diego Water Board will use the results for informational purposes only, not compliance determinations. The performance goals in Table 8 are not water quality-based effluent limitations (WQBELs) and are not enforceable, as such.

Table 8. Performance Goals¹

		Performance Goals ^{2,3}							
Parameter	Unit	6-Month Median	Average Monthly	Maximum Daily	Instantaneous Maximum				
OBJECTIVES FOR PROTECTION OF MARINE AQUATIC LIFE									
Arsenic, Total Recoverable	μg/L	7.3E+02		4.2E+03	1.1E+04				
	lbs/day	2.6E+02		1.5E+03	4.0E+03				
Cadmium, Total Recoverable	μg/L	1.5E+02		5.8E+02	1.5E+03				
Cadiffiditi, Total Necoverable	lbs/day	5.2E+01		2.1E+02	5.2E+02				
Chromium (VI), Total	μg/L	2.9E+02		1.2E+03	2.9E+03				
Recoverable ⁴	lbs/day	1.0E+02		4.2E+02	1.0E+03				
Copper, Total Recoverable	μg/L	1.5E+02		1.5E+03	4.1E+03				
	lbs/day	5.3E+01		5.2E+02	1.5E+03				

			Perform	ance Goals ^{2,3}			
Parameter	Unit	6-Month Median	Average Monthly	Maximum Daily	Instantaneous Maximum		
Lead, Total Recoverable	μg/L	2.9E+02		1.2E+03	2.9E+03		
Lead, Total Recoverable	lbs/day	1.0E+02		4.2E+02	1.0E+03		
Manager Tatal Danagerals	μg/L	5.7E+00		2.3E+01	5.8E+01		
Mercury, Total Recoverable	lbs/day	2.1E+00		8.4E+00	2.1E+01		
Nickel, Total Recoverable	μg/L	7.3E+02		2.9E+03	7.3E+03		
Nickei, Total Necoverable	lbs/day	2.6E+02		1.0E+03	2.6E+03		
Selenium, Total Recoverable	μg/L	2.2E+03		8.7E+03	2.2E+04		
Selemani, Total Necoverable	lbs/day	7.9E+02		3.1E+03	7.9E+03		
Silver, Total Recoverable	μg/L	7.8E+01		3.8E+02	9.9E+02		
	lbs/day	2.8E+01		1.4E+02	3.6E+02		
Zinc, Total Recoverable	μg/L	1.7E+03		1.0E+04	2.8E+04		
	lbs/day	6.3E+02		3.8E+03	1.0E+04		
Cyanide, Total	μg/L	1.5E+02		5.8E+02	1.5E+03		
	lbs/day	5.2E+01		2.1E+02	5.2E+02		
Ammonia Total (as NI)	μg/L	8.7E+04		3.5E+05	8.7E+05		
Ammonia, Total (as N)	lbs/day	3.1E+04		1.3E+05	3.1E+05		
Phenolic Compounds	μg/L	4.4E+03		1.7E+04	4.4E+04		
(non-chlorinated) ¹	lbs/day	1.6E+03		6.3E+03	1.6E+04		
Chlorinated Phenolics ¹	μg/L	1.5E+02		5.8E+02	1.5E+03		
Chlorinated Friendlics	lbs/day	5.2E+01		2.1E+02	5.2E+02		
Endosulfan ¹	μg/L	1.3E+00		2.6E+00	3.9E+00		
Endosulian	lbs/day	4.7E-01		9.4E-01	1.4E+00		
Endrin	μg/L	2.9E-01		5.8E-01	8.7E-01		
Enaili	lbs/day	1.0E-01		2.1E-01	3.1E-01		
HCH (BHC) ¹	μg/L	5.8E-01		1.2E+00	1.7E+00		
non (Bho)	lbs/day	2.1E-01		4.2E-01	6.3E-01		
Radioactivity	Not to exceed limits specified in title 17, division 1, chapter 5 subchapter 4, group 3, article 3, section 30253 of the CCR reference to section 30253 is prospective, including future changes to any incorporated provisions of federal law, as the changes take effect.						
OBJECTIVES F	OR PROTECTION	I OF HUMAN HE	EALTH - NON	NCARCINOGEN	S		
Acrolein	μg/L		3.2E+04				
ACIUICIII	lbs/day		1.2E+04				
Antimony	μg/L		1.7E+05				
Antimony	lbs/day		6.3E+04				
Dia/2 oblaroathaway Mathama	μg/L		6.4E+02				
Bis(2-chloroethoxy) Methane	lbs/day		2.3E+02				

		Performance Goals ^{2,3}				
Parameter	Unit	6-Month Median	Average Monthly	Maximum Daily	Instantaneous Maximum	
Dis (O al la crista de la N. Ett. et	μg/L		1.7E+05			
Bis(2-chloroisopropyl) Ether	lbs/day		6.3E+04			
Chlarahanzana	μg/L		8.3E+04			
Chlorobenzene	lbs/day		3.0E+04			
Chromium (III), Total	μg/L		2.8E+07			
Recoverable ⁴	lbs/day		9.9E+06			
Di-n-butyl Phthalate	μg/L		5.1E+05			
	lbs/day		1.8E+05			
Dichlorobenzenes ¹	μg/L		7.4E+05			
	lbs/day		2.7E+05			
Diethyl Phthalate	μg/L		4.8E+06			
	lbs/day		1.7E+06			
Dimethyl Phthalate	μg/L		1.2E+08			
	lbs/day		4.3E+07			
4.6 dinitro 2 mothylphonol	μg/L		3.2E+04			
4,6-dinitro-2-methylphenol	lbs/day		1.2E+04			
O. A. dinitara han al	μg/L		5.8E+02			
2,4-dinitrophenol	lbs/day		2.1E+02			
Ethylbenzene	μg/L		5.9E+05			
Euryiberizerie	lbs/day		2.1E+05			
Fluoranthene	μg/L		2.2E+03			
i idoranti lene	lbs/day		7.9E+02			
Hexachlorocyclopentadiene	μg/L		8.4E+03			
r lexacilior ocycloperitadierie	lbs/day		3.0E+03			
Nitrobenzene	μg/L		7.1E+02			
Millobelizerie	lbs/day		2.6E+02			
Thallium, Total Recoverable	μg/L		2.9E+02			
Thailidin, Total Necoverable	lbs/day		1.0E+02			
- .	μg/L		1.2E+07			
Toluene	lbs/day		4.5E+06			
T21 (10)	μg/L		2.0E-01			
Tributyltin	lbs/day		7.3E-02			
4.4.4.4.4.4.4.4.4.4.4.4.4.4.4.4.4.4.4.	μg/L		7.8E+07			
1,1,1-trichloroethane	lbs/day		2.8E+07			

	Unit	Performance Goals ^{2,3}			
Parameter		6-Month Median	Average Monthly	Maximum Daily	Instantaneous Maximum
A on donitrilo	μg/L		1.5E+01		
Acrylonitrile	lbs/day		5.2E+00		
Aldrin	μg/L		3.2E-03		
Aldrin	lbs/day		1.2E-03		
Benzene	μg/L		8.6E+02		
Delizerie	lbs/day		3.1E+02		
Benzidine -	μg/L		1.0E-02		
Delizialile	lbs/day		3.6E-03		
Dandlium Total Dagovarable	μg/L		4.8E+00		
Beryllium, Total Recoverable	lbs/day		1.7E+00		
Dia/2 ablaraathyl\ Ethar	μg/L		6.5E+00		
Bis(2-chloroethyl) Ether	lbs/day		2.4E+00		
Dia/2 athlyhayyd\ Dhthalata	μg/L		5.1E+02		
Bis(2-ethlyhexyl) Phthalate	lbs/day		1.8E+02		
Combon Totrophlamida	μg/L		1.3E+02		
Carbon Tetrachloride	lbs/day		4.7E+01		
Ohlandan at	μg/L		3.3E-03		
Chlordane ¹	lbs/day		1.2E-03		
Chlorodibromomethane	μg/L		1.2E+03		
(Dibromochloromethane)	lbs/day		4.5E+02		
Chlarafarra	μg/L		1.9E+04		
Chloroform	lbs/day		6.8E+03		
Dichlorodiphenyltrichloroethane	μg/L		2.5E-02		
(DDT) ¹	lbs/day		8.9E-03		
4.4 diablarahannan	μg/L		2.6E+03		
1,4-dichlorobenzene	lbs/day		9.4E+02		
2.21 diablerahanzidina	μg/L		1.2E+00		
3,3'-dichlorobenzidine	lbs/day		4.2E-01		
4. O dishlara ath and	μg/L		4.1E+03		
1,2-dichloroethane	lbs/day		1.5E+03		
1.1 diablaraathulana	μg/L		1.3E+02		
1,1-dichloroethylene	lbs/day		4.7E+01		
Dichlorobromomethane -	μg/L		9.0E+02		
Dignioropromomethane	lbs/day		3.2E+02		
Dichloromethane	μg/L		6.5E+04		
(Methylene Chloride)	lbs/day		2.4E+04		
1,3-dichloropropene	μg/L		1.3E+03		
(1,3-Dichloropropylenes)	lbs/day		4.7E+02		

Parameter	Unit	Performance Goals ^{2,3}			
		6-Month Median	Average Monthly	Maximum Daily	Instantaneous Maximum
BOLLE.	μg/L		5.8E-03		
Dieldrin	lbs/day		2.1E-03		
O 4 dimitratal cons	μg/L		3.8E+02		
2,4-dinitrotoluene	lbs/day		1.4E+02		
4.2 diphopulhydrozino	μg/L		2.3E+01		
1,2-diphenylhydrazine	lbs/day		8.4E+00		
Lipione atherin and	μg/L		1.9E+04		
Halomethanes ¹	lbs/day		6.8E+03		
He de al les	μg/L		7.3E-03		
Heptachlor	lbs/day		2.6E-03		
Harris Harris Erra 11a	μg/L		2.9E-03		
Heptachlor Epoxide	lbs/day		1.0E-03		
He salle ale sale	μg/L		3.0E-02		
Hexachlorobenzene	lbs/day		1.1E-02		
	μg/L		2.0E+03		
Hexachlorobutadiene	lbs/day		7.3E+02		
	μg/L		3.6E+02		
Hexachloroethane	lbs/day		1.3E+02		
	μg/L		1.1E+05		
Isophorone	lbs/day		3.8E+04		
	μg/L		1.1E+03		
N-nitrosodimethylamine	lbs/day		3.8E+02		
NI - Maria - P. NI - and I - and a	μg/L		5.5E+01		
N-nitrosodi-N-propylamine	lbs/day		2.0E+01		
	μg/L		3.6E+02		
N-nitrosodiphenylamine	lbs/day		1.3E+02		
Polynuclear Aromatic	μg/L		1.3E+00		
Hydrocarbons (PAHs) ¹	lbs/day		4.6E-01		
Polychlorinated Biphenyls	μg/L		2.8E-03		
(PCBs) ¹	lbs/day		9.9E-04		
TODD ! ! . ! . !	μg/L		5.7E-07		
TCDD equivalents ¹	lbs/day		2.0E-07		
440000	μg/L		3.3E+02		
1,1,2,2-tetrachloroethane	lbs/day		1.2E+02		
Tetrachloroethylene	μg/L		2.9E+02		
(Tetrachloroethene)	lbs/day		1.0E+02		
Tayonhana	μg/L		3.0E-02		
Toxaphene	lbs/day		1.1E-02		

Parameter	Unit	Performance Goals ^{2,3}			
		6-Month Median	Average Monthly	Maximum Daily	Instantaneous Maximum
Trichloroothydono	μg/L		3.9E+03		
Trichloroethylene	lbs/day		1.4E+03		
1.1.2 triphloroothono	μg/L		1.4E+03		
1,1,2-trichloroethane	lbs/day		4.9E+02		
2,4,6-trichlorophenol	μg/L		4.2E+01		
	lbs/day		1.5E+01		
Viscal Chlorida	μg/L		5.2E+03		
Vinyl Chloride	lbs/day		1.9E+03		

¹ See Attachment A for definitions of abbreviations and a glossary of common terms used in this Order.

B. Land Discharge Specifications – Not Applicable

C. Recycling Specifications – Not Applicable

V. RECEIVING WATER LIMITATIONS

A. Surface Water Limitation

The receiving water limitations set forth below for ocean waters are based on water quality objectives contained in the Basin Plan and Ocean Plan and are a required part of this Order. The discharge of waste shall not cause or contribute to violation of these limitations in the Pacific Ocean. Compliance with these limitations shall be determined from samples collected at stations representative of the area outside of the zone of initial dilution (ZID).

1. Bacterial Characteristics

- a. Within a zone bounded by the shoreline and a distance of three nautical miles from the shoreline, including all kelp beds, the following bacterial objectives shall be maintained throughout the water column. The ZID for the ocean outfall is excluded.
 - i. 30-day Geometric Mean The following standards are based on the geometric mean of the five most recent samples from each site:
 - (a) Total coliform density (colony forming units, CFU) shall not exceed 1,000 per 100 milliliter (ml);
 - (b) Fecal coliform density (CFU) shall not exceed 200 per 100 mL; and
 - (c) Enterococcus density (CFU) shall not exceed 35 per 100 mL.
 - ii. Single Sample Maximum:
 - (a) Total coliform density (CFU) shall not exceed 10,000 per 100 mL;
 - (b) Fecal coliform density (CFU) shall not exceed 400 per 100 mL;

² Scientific "E" notation is used to express certain values. In scientific "E" notation, the number following the "E" indicates that position of the decimal point in the value. Negative numbers after the "E" indicate that the value is less than 1, and positive numbers after the "E" indicate that the value is greater than 1. In this notation a value of 6.1 E-02 represents 6.1 x 10⁻² or 0.061, 6.1E+02 represents 6.1 x 10² or 610, and 6.1E+00 represents 6.1 x 10⁰ or 6.1.

³ The MER limitation, in lbs/day, was calculated based on the following equation: MER (lbs/day) = 8.34 x Q x C, where Q is the permitted flow for the EOO (43.3 MGD) and C is the concentration (mg/L).

Dischargers may, at their option, apply this performance goal as a total chromium performance goal.

- (c) Enterococcus density (CFU) shall not exceed 104 per 100 mL; and
- (d) Total coliform density (CFU) shall not exceed 1,000 per 100 mL when the fecal coliform/total coliform ratio exceeds 0.1.
- b. The ZID of any wastewater outfall shall be excluded from designation as kelp beds for purposes of bacterial standards. Adventitious assemblages of kelp plants on waste discharge structures (e.g., outfall pipes and diffusers) do not constitute kelp beds for purposes of bacterial standards.
- c. At all areas where shellfish may be harvested for human consumption, as determined by the San Diego Water Board, the median total coliform density (CFU) shall not exceed 70 per 100 ml throughout the water column, and not more than 10 percent of the samples shall exceed 230 per 100 ml.

2. Physical Characteristics

- a. Floating particulates and grease and oils shall not be visible.
- b. The discharge of waste shall not cause aesthetically undesirable discoloration of the ocean surface.
- c. Natural light shall not be significantly reduced at any point outside the initial dilution zone as a result of the discharge of waste.
- d. The rate of deposition of inert solids and the characteristics of inert solids in the ocean sediments shall not be changed such that benthic communities are degraded.
- e. Trash shall not be present in ocean waters, along shorelines or adjacent areas in amounts that adversely affect beneficial uses or cause nuisance.

3. Chemical Characteristics

- a. The dissolved oxygen concentration shall not at any time be depressed more than 10 percent from that which occurs naturally, as the result of the discharge of oxygen demanding waste materials.
- b. The pH shall not be changed at any time more than 0.2 units from that which occurs naturally.
- c. The dissolved sulfide concentration of waters in and near sediments shall not be significantly increased above that present under natural conditions.
- d. The concentration of substances set forth in chapter II, Table 1 of the Ocean Plan, shall not be increased in marine sediments to levels that would degrade indigenous biota
- e. The concentration of organic materials in marine sediments shall not be increased to levels that would degrade marine life.
- f. Nutrient materials shall not cause objectionable aquatic growths or degrade indigenous biota.
- g. Numerical water quality objectives established in chapter II, Table 1 of the Ocean Plan apply to all discharges within the jurisdiction of the Ocean Plan. Unless otherwise specified, all metal concentrations are expressed as total recoverable concentrations.

4. Biological Characteristics

- a. Marine communities, including vertebrate, invertebrate, and plant species, shall not be degraded.
- b. The natural taste, odor, color of fish, shellfish, or other marine resources used for human consumption shall not be altered.
- c. The concentration of organic materials in fish, shellfish, or other marine resources used for human consumption shall not bioaccumulate to levels that are harmful to human health.

5. Radioactivity

Discharge of radioactive waste shall not degrade marine life.

B. Groundwater Limitations – Not Applicable

VI. PROVISIONS

A. Standard Provisions

- 1. **Federal Standard Provisions.** The Discharger shall comply with all Standard Provisions included in Attachment D of this Order.
- 2. **San Diego Water Board Standard Provisions.** The Discharger shall comply with the following provisions. In the event that there is any conflict, duplication, or overlap between provisions specified by this Order, the more stringent provision shall apply.
 - a. The Facilities shall be supervised and operated by persons possessing certificates of appropriate grade pursuant to title 23, division 3, chapter 26 of the CCR. The Facilities shall be provided with a sufficient number of qualified personnel to operate the Facilities effectively so as to achieve the required level of treatment at all times.
 - b. The expiration date of this Order is contained in Table 3 of this Order. After the expiration date, the terms and conditions of this Order are automatically continued pending issuance of a new permit, provided that all requirements of USEPA's NPDES regulations at title 40 of the Code of Federal Regulations (40 CFR) section 122.6 and the State's regulations at title 23, division 3, chapter 9, article 3, section 2235.4 of the CCR regarding the continuation of expired permits and WDRs are met.
 - c. A copy of this Order shall be posted at a prominent location and shall be available to site personnel, San Diego Water Board, State Water Resources Control Board (State Water Board), and USEPA or their authorized representative at all times.

B. Monitoring and Reporting Program (MRP) Requirements

- 1. The Discharger shall comply with the MRP, and future revisions thereto, in Attachment E of this Order.
- Notifications required to be provided under this Order to the San Diego Water Board shall be made to:

E-mail – SanDiego@waterboards.ca.gov, or Telephone – (619) 516-1990, or Facsimile – (619) 516-1994.

C. Special Provisions

1. Reopener Provisions

- a. This Order may be reopened for modification to include an effluent limitation if monitoring establishes that the discharge causes, has the reasonable potential to cause, or contributes to an excursion above a performance goal(s) set forth in section IV.A.2, Table 8, of this Order or as otherwise described in Table 1 of the Ocean Plan. (40 CFR section 122.44(d)(1))
- b. This Order may be reopened for modification of the monitoring and reporting requirements and/or special studies requirements, at the discretion of the San Diego Water Board. Such modification(s) may include, but is (are) not limited to, revision(s) (i) to implement recommendations from Southern California Coastal Water Research Project (SCCWRP); (ii) to develop, refine, implement, and/or coordinate a regional monitoring program; (iii) to develop and implement improved monitoring and assessment programs in keeping with San Diego Water Board Resolution No. R9 2012-0069, Resolution in Support of a Regional Monitoring Framework; and/or (iv) to add provisions to require the Discharger to evaluate and provide information on cost and values of the MRP (Attachment E).
- c. This Order may be modified, revoked and reissued, or terminated for cause in accordance with the provisions of 40 CFR parts 122, 124, and 125 at any time prior to its expiration under any of the following circumstances:
 - Violation of any terms or conditions of this Order. (Water Code section 13381(a));
 - ii. Obtaining this Order by misrepresentation or failure to disclose fully all relevant facts. (Water Code section 13381(b)); and
 - iii. A change in any condition that requires either a temporary or permanent reduction or elimination of the authorized discharge. (Water Code section 13381(c)).
- d. The filing of a request by the Discharger for modifications, revocation and reissuance, or termination of this Order does not stay any condition of this Order. Notification by the Discharger of planned operational or facility changes, or anticipated noncompliance with this Order does not stay any condition of this Order. (40 CFR section 122.41(f))
- e. If any applicable toxic effluent standard or prohibition (including any schedule of compliance specified in such effluent standard or prohibition) is promulgated under CWA section 307(a) for a toxic pollutant and that standard or prohibition is more stringent than any limitation on the pollutant in this Order, the San Diego Water Board may institute proceedings under these regulations to modify or revoke and reissue this Order to conform to the toxic effluent standard or prohibition. (40 CFR section 122.44(b)(1))
- f. This Order may be reopened and modified for consistency with any new water quality control plan, policy, law, or regulation. (40 CFR section 122.62(a)(3).)
- g. This Order may be reopened and modified to revise effluent limitations as a result of future Ocean Plan, Basin Plan, and/or other statewide Water Quality Control Plan amendments; or the adoption of a total maximum daily load (TMDL) for the receiving water. (40 CFR section 122.62(a)(2))

- h. This Order may be reopened upon submission by the Discharger of adequate information, as determined by the San Diego Water Board, to provide for dilution credits or a mixing zone, as may be appropriate. (40 CFR section 122.62(a)(2))
- i. This Order may also be reopened and modified, revoked and reissued, or terminated in accordance with the provisions of 40 CFR sections 122.44, 122.62 to 122.64, and 125.62. Causes for taking such actions include, but are not limited to, failure to comply with any condition of this Order, and endangerment to human health or the environment resulting from the permitted activity.
- j. The mass emission performance goals, contained in section IV.A.2 of this Order, may be re-evaluated and modified during this Order term, or this Order may be modified to incorporate WQBELs, in accordance with the requirements set forth at 40 CFR sections 122.62 and 124.5.

2. Special Studies, Technical Reports, and Additional Monitoring Requirements

a. Spill Prevention and Response Plans

- i. For purposes of this section of the Order, a spill is a discharge that occurs at or downstream of the EWPCF's or the MWRP's headworks, including at the CWRF and the EOO, in violation of Discharge Prohibition III.A or Discharge Prohibition III.B of this Order. A spill may include a discharge of treated or untreated wastewater, or material other than treated or untreated wastewater that causes, may cause, or is caused by significant operational failure, and/or endangers or may endanger human health or the environment. The term "spill" as used in this section of the Order does not include sanitary sewer overflows from the sewage collection system that are reportable under separate WDRs. (See section VI.C.5.d of this Order for more information.)
- ii. The Discharger shall maintain a Spill Prevention Plan (SPP) and a Spill Response Plan (SRP) for the Facilities, including the EOO, in an up-to-date condition and shall amend the SPP/SRP whenever there is a change (e.g., in the design, construction, operation, or maintenance of the sewerage system or sewerage facilities) which materially affects the potential for spills and the response required for each potential spill. The Discharger shall review and amend the SPP/SRP as appropriate after each spill from the Facilities and/or EOO. The SPP/SRP and any amendments thereto shall be subject to the approval of the San Diego Water Board and shall be modified as directed by the San Diego Water Board. The Discharger shall submit the SPP/SRP and any amendments thereto to the San Diego Water Board upon request of the San Diego Water Board. The Discharger shall ensure that the up-to-date SPP/SRP is readily available to the Facilities personnel at all times and that the sewerage system personnel are familiar with it.

b. Spill Reporting Requirements

The Discharger shall report spills, as defined in section VI.C.2.a.i above, in accordance with the following procedures:

i. If a spill results in a discharge of treated or untreated wastewater that is equal to or exceeds 1,000 gallons, and/or results in a discharge to a drainage channel and/or surface water, or results in a discharge to a storm drain that was not fully captured and returned to the sanitary sewer system, the Discharger shall:

- (a) Report the spill to the San Diego Water Board by email at SanDiego@waterboards.ca.gov within 24 hours from the time the Discharger becomes aware of the spill. If email communication is not possible, report the spill by telephone (619-516-1990) within 24 hours from the time the Discharger becomes aware of the spill. The report shall include a description of the spill and its cause; the spill material; the duration of the spill including exact dates and times; the estimated spill volume and its destination; if the spill has not been terminated, the anticipated time it is expected to continue; and steps taken or planned to reduce and/or eliminate the spill.
- (b) Submit a written report by email at SanDiego@waterboards.ca.gov, as well as any additional pertinent information, to the San Diego Water Board no later than five days from the time the Discharger becomes aware of the spill. The written report must be signed and certified as required by section V of the Standards Provisions (Attachment D).
- (c) The San Diego Water Board may waive the above-required written report under this provision on a case-by-case basis if an oral report has been received within 24 hours.
- ii. If a spill results in a discharge of treated or untreated wastewater less than 1,000 gallons and the discharge does not reach a drainage channel or surface waters, or results in a discharge to a storm drain that was fully captured and returned to the wastewater treatment facility, the Discharger is not required to notify the San Diego Water Board within 24 hours, or provide a 5-day written report.
- iii. For spills of material other than treated or untreated wastewater that cause, may cause, or are caused by significant operational failure, and/or endangers or may endanger human health or the environment, the Discharger shall:
 - (a) Notify the San Diego Water Board by email at SanDiego@waterboards.ca.gov within 24 hours from the time the Discharger becomes aware of the spill. If email communication is not possible, report the spill by telephone (619-516-1990) within 24 hours from the time the Discharger becomes aware of the spill. The report shall include a description of the spill and its cause; the spill material; the duration of the spill including exact dates and times; the estimated spill volume and its destination; if the spill has not been terminated, the anticipated time it is expected to continue; and steps taken or planned to reduce and/or eliminate the spill.
 - (b) Submit a written report by email at SanDiego@waterboards.ca.gov, as well as any additional pertinent information, to the San Diego Water Board no later than five days from the time the Discharger becomes aware of the spill. The written report must be signed and certified as required by section V of the Standards Provisions (Attachment D).
 - (c) The San Diego Water Board may waive the above-required written report under this provision on a case-by-case basis if the email or oral report has been received within 24 hours.
- iv. For all spills, the Discharger shall include a detailed summary of spills in the monthly Self-Monitoring Report (SMR) for the month in which the spill occurred.

- If no spills occurred during the calendar month, the Discharger shall report no spills in the monthly SMR for that calendar month.
- v. The spill reporting requirements contained in this Order do not relieve the Discharger of responsibilities to report spills to other agencies, such as the California Office of Emergency Services and the County of San Diego Department of Environmental Health Services.

3. Best Management Practices and Pollution Prevention

Pollutant Minimization Program (PMP) - Reporting protocols in the MRP (Attachment E) describe sample results that are to be reported as Detected, But Not Quantified (DNQ) or Not Detected (ND). Definitions for a reported Minimum Level (ML) and Method Detection Limit (MDL) are provided in the Ocean Plan and in Abbreviation and Definitions (Attachment A). These reporting protocols and definitions are used in determining the need to conduct a PMP, as follows:

- a. The Discharger shall develop and conduct a PMP as further described below when there is evidence (e.g., sample results reported as DNQ when the effluent limitation is less than the MDL, sample results from analytical methods more sensitive than those methods required by this Order, presence of whole effluent toxicity (WET), health advisories for fish consumption, results of benthic or aquatic organism tissue sampling) that a pollutant is present in the effluent above an effluent limitation and either:
 - i. The concentration of the pollutant is reported as DNQ and the effluent limitation is less than the reported ML; or
 - ii. The concentration of the pollutant is reported as ND and the effluent limitation is less than the MDL.

The goal of the PMP shall be to reduce all potential sources of a pollutant through pollutant minimization (control) strategies, including pollution prevention measures as appropriate, to maintain the effluent concentration at or below the effluent limitation. Pollution prevention measures may be particularly appropriate for persistent bioaccumulative priority pollutants where there is evidence that beneficial uses are being impacted. The San Diego Water Board may consider cost-effectiveness when establishing the requirements of a PMP. The completion and implementation of a Pollution Prevention Plan (PPP), if required pursuant to Water Code section 13263.3(d), shall be considered as fulfilling the PMP requirements.

- b. The PMP shall include, but not be limited to, the following actions and submittals acceptable to the San Diego Water Board:
 - An annual review and semi-annual monitoring of potential sources of the reportable pollutant(s), which may include fish tissue monitoring and other biouptake sampling;
 - ii. Quarterly monitoring for the reportable pollutant(s) in the influent to the wastewater treatment system;
 - Submittal of a control strategy designed to proceed toward the goal of maintaining concentrations of the reportable pollutant(s) in the effluent at or below the effluent limitation;
 - iv. Implementation of appropriate cost-effective control measures for the reportable pollutant(s), consistent with the control strategy; and

- v. An annual status report that shall be sent to the San Diego Water Board including:
 - (a) All PMP monitoring results for the previous year;
 - (b) A list of potential sources of the reportable pollutant(s);
 - (c) A summary of all actions undertaken pursuant to the control strategy; and
 - (d) A description of actions to be taken in the following year.

4. Construction, Operation and Maintenance Specifications

- a. All proposed new treatment facilities and expansions of existing treatment facilities shall be completely constructed and operable prior to initiation of the discharge from the new or expanded facilities. The Discharger shall submit a certification report for each new treatment facility, expansion of an existing treatment facility, and design capacity re-ratings, prepared by the design engineer. For design capacity re-ratings, the certification report shall be prepared by the engineer who evaluated the treatment facility design capacity. The signature and engineering license number of the engineer preparing the certification report shall be affixed to the report. If reasonable, the certification report shall be submitted prior to beginning construction of new treatment facilities or expansions of existing treatment facilities.
 - i. The certification report shall:
 - (a) Identify the design capacity of the treatment facility, including the daily and 30-day design capacity;
 - (b) Certify the adequacy of each component of the treatment facility; and
 - (c) Contain a requirement-by-requirement analysis, based on acceptable engineering practices, of the process and physical design of the facility to ensure compliance with this Order.
 - ii. The Discharger shall not initiate a discharge from a treatment facility at a daily flow rate in excess of its previously approved design capacity until:
 - (a) The certification report is received by the San Diego Water Board,
 - (b) The San Diego Water Board has received written notification of completion of construction (new or expanded treatment facilities only),
 - (c) An inspection of the facility has been made by the San Diego Water Board or its designated representatives (new or expanded treatment facilities only), and
 - (d) The San Diego Water Board has provided the Discharger with written authorization to initiate discharge from a new or expanded treatment facility or at a daily flow rate in excess of its previously approved design capacity.
- b. The Facilities shall be protected against a 100-year storm event as defined by the San Diego County Flood Control District (FCD).
- c. The Facilities shall be protected against erosion, overland runoff, and other impacts resulting from a 100-year, 24-hour storm event as defined by the San Diego County FCD.
- d. The Facilities shall be protected against regional impacts due to climate change (e.g., sea level rise and floods).

e. The Discharger shall provide and maintain in good working order a sufficient alternate power source(s) to assure that, in the event of the loss, reduction, or failure of electrical power, the Facilities are in compliance with the terms and conditions of this Order. In addition to a sufficient alternate power source(s), backup systems may also include auxiliary power generators, retention storage capacity, emergency operation procedures, and other contingencies to ensure continuous operation of all critical devices and systems used in the conveyance, storage, treatment, and recycling of municipal wastewater in the event of the loss, reduction, or failure of electrical power. All equipment shall be located to minimize failure due to moisture, liquid spray, flooding, sea level rise, and other physical phenomena. The alternate power source(s) shall be designed to permit inspection and maintenance and shall provide for periodic testing.

5. Special Provisions for Publicly-Owned Treatment Works (POTWs)

a. Ensuring Adequate Treatment Plant Capacity

Four years prior to reaching POTW design capacity, the Discharger shall submit a Treatment Plant Capacity Report to the San Diego Water Board showing how flow volumes will be prevented from exceeding existing capacity or how capacity will be increased. A notification and copy of the report shall be sent to appropriate local elected officials, local permitting agencies, and the press. The required technical report shall be reviewed, approved, and jointly submitted by all planning and building departments having jurisdiction in the area served by the POTW. Opportunities for public participation and involvement are required during the preparation and development of the technical report. The report shall be accompanied by a statement outlining how interested persons were involved in the preparation of the technical report.

b. Pretreatment Program

- i. The Discharger shall be responsible for the performance of all pretreatment requirements contained in 40 CFR part 403, including any subsequent revisions in 40 CFR part 403. Where 40 CFR part 403 or subsequent revisions place mandatory actions upon the Discharger but do not specify a timetable for completion, the Discharger shall complete the mandatory actions within six months of the issuance date of this Order, or the effective date of the revisions to 40 CFR part 403, whichever comes later. For violations of pretreatment requirements, the Discharger shall be subject to enforcement actions, penalties, fines, and other remedies imposed by the USEPA and/or the San Diego Water Board, as provided in the CWA and/or the Water Code.
- ii. The Discharger shall implement and enforce its approved pretreatment program, and all subsequent revisions, which are hereby made enforceable conditions of this Order. The Discharger shall enforce the requirements promulgated pursuant to sections 307(b), 307 (c), 307 (d), and 402 (b) of the CWA with timely, appropriate, and effective enforcement actions. The Discharger shall cause industrial users subject to federal categorical standards to achieve compliance no later than the date specified in those requirements, or in the case of a new industrial user, upon commencement of the discharge.
- iii. The Discharger shall perform the pretreatment functions required by 40 CFR part 403, including, but not limited to:

- (a) Implement the necessary legal authorities as required by 40 CFR section 403.8(f)(1);
- (b) Enforce the pretreatment requirements under 40 CFR sections 403.5 and 403.6:
- (c) Implement the programmatic functions as required by 40 CFR section 403.8 (f)(2); and
- (d) Provide the requisite funding and personnel to implement the pretreatment program, as required by 40 CFR section 403.8 (f) (3).
- iv. By March 1 of each year, the Discharger shall submit an annual pretreatment report to the USEPA by email (R9Pretreatment@epa.gov), to the San Diego Water Board via the State Water Board's California Integrated Water Quality System (CIWQS) program website (http://www.waterboards.ca.gov/water_issues/programs/ciwqs/), and the San Diego County Department of Environmental Health Services, Hazardous Materials Division, describing its pretreatment activities over the previous calendar year. In the event the Discharger is not in compliance with any condition or requirement of this Order, or any pretreatment compliance inspection/audit requirements, the Discharger shall include the reasons for noncompliance and state how and when it will comply with such conditions and requirements. The annual pretreatment report shall contain, but not be limited to, the following information:
 - (a) A summary of analytical results from representative flow-proportioned 24-hour composite sampling of the Discharger's influent and effluent for those pollutants known or suspected to be discharged by industrial users that the USEPA has identified under section 307 (d) of the CWA. This will include an annual full priority pollutant scan. Wastewater sampling and analysis shall be performed in accordance with the minimum frequency of analysis required by the MRP of this Order (Attachment E). The Discharger shall also provide influent and effluent monitoring data for non-priority pollutants, which the Discharger believes may be causing or contributing to interference or pass through. The Discharger is not required to sample and analyze for asbestos. Sludge sampling and analysis is addressed in the section VI.C.5.c of this Order. Wastewater sampling and analysis shall be performed in accordance with 40 CFR part 136.
 - (b) A discussion of upset, interference, or pass through, if any, at the EWPCF and the MWRP, which the Discharger knows or suspects were caused by nondomestic users of the POTW system. The discussion shall include the reasons why the incidents occurred, any corrective actions taken, and, if known, the name and address of the responsible nondomestic user(s). The discussion shall also include a review of the applicable local pollutant limitations to determine whether any additional limitations or changes to existing limitations are necessary to prevent pass-through, interference, or noncompliance with sludge disposal requirements.
 - (c) The Discharger shall characterize the compliance status of each Significant Industrial User (SIU) by providing a list or table for the following:

- (1) Name of SIU and category, if subject to categorical standards;
- (2) Type of wastewater treatment or control processes in place;
- (3) Number of samples taken by SIU during the year;
- (4) Number of samples and inspections by Discharger during the year;
- (5) For an SIU subject to discharge requirements for total toxic organics, whether all required certifications were provided;
- (6) A list of pretreatment standards (categorical or local) violated during the year, or any other violations;
- (7) Industries in significant non-compliance (SNC) as defined at 40 CFR section 403.12(f)(2)(vii), at any time during the year;
- (8) A summary of enforcement actions or any other actions taken against SIUs during the year. Describe the type of action, final compliance date, and the amount of fines and/or penalties collected, if any. Describe any proposed actions for bringing SIUs into compliance; and
- (9) The name(s) of any SIU(s) required to submit a baseline monitoring report and any SIUs currently discharging under a baseline monitoring report.
- (d) A brief description of any programs the Discharger implements to reduce pollutants from industrial users not classified as SIUs.
- (e) A brief description of any significant changes in operating the pretreatment program which differ from the previous year, including, but not limited to, changes in the program's administrative structure, local limits, monitoring program, legal authority, enforcement policy, funding, and staffing levels;
- (f) A summary of the annual pretreatment program budget, including the cost of pretreatment program functions and equipment purchases;
- (g) A summary of activities to involve and inform the public of the pretreatment program, including a copy of the newspaper notice, if any, required by 40 CFR section 403.8 (f) (2) (vii);
- (h) A description of any changes in sludge disposal methods; and
- (i) A discussion of any concerns not described elsewhere in the annual pretreatment report.
- v. The Discharger shall provide a written technical evaluation of the need to revise local limits under 40 CFR section 403.5(c)(1) following permit reissuance (40 CFR section 122.44(j)(2)(ii)).
- vi. The Discharger shall continue with its implementation of a Non-Industrial Source Control Program (Program), consisting of a public education program designed to minimize the entrance of non-industrial toxic pollutants and pesticides into the sanitary sewer system. The Program shall be reviewed periodically and addressed in the annual pretreatment report required under section VI.C.5.c.iv.

c. Sludge (Biosolids) Disposal Requirements

i. General Requirements

(a) All biosolids generated by the Discharger during the treatment of wastewater shall be used or disposed of in compliance with applicable portions of: 40 CFR part 503-for biosolids that are land applied, placed on a surface disposal site (dedicated land disposal site, monofill, or sludgeonly parcel at a municipal landfill), or incinerated; 40 CFR part 258-for biosolids disposed of in a municipal solid waste landfill (with other materials); and 40 CFR part 257-for all biosolids use and disposal practices not covered under 40 CFR parts 258 or 503.

Requirements for biosolids that are applied for the purpose of enhancing plant growth or for land reclamation are set forth in 40 CFR part 503, subpart B (land application). Requirements for biosolids that are placed on land for the purpose of disposal are set forth in 40 CFR part 503, subpart C (surface disposal).

The Discharger shall take all reasonable steps to ensure that all biosolids produced at the EWPCF and the MWRP are used or disposed of in accordance with these rules, whether the Discharger uses or disposes of the biosolids itself, or transfers their biosolids to another party for further treatment, use, or disposal. The Discharger is responsible for informing subsequent preparers, appliers, and disposers of requirements they must meet under these rules.

- (b) The Discharger shall take all reasonable steps to prevent or minimize any biosolids use or disposal which has a likelihood of adversely affecting human health or the environment.
- (c) No biosolids shall be allowed to enter wetlands or other waters of the U.S.
- (d) Biosolids treatment, storage, use, or disposal shall not contaminate groundwater.
- (e) Biosolids treatment, storage, use, or disposal shall not create a nuisance condition such as objectionable odors or flies.
- (f) The Discharger shall take all reasonable steps to ensure that haulers transporting biosolids offsite for treatment, storage, use, or disposal are contractually required to take all necessary measures to keep the biosolids contained. Trucks hauling biosolids that are not classified Class A with respect to pathogens, as defined at 40 CFR section 503.32(a), shall be cleaned as necessary after loading and after unloading, so as to have no biosolids on the exterior of the truck, or wheels. Trucks hauling biosolids that are not Class A shall be tarped. All haulers must have and implement spill clean-up procedures. Trucks hauling biosolids that are not Class A shall not be used for hauling food or feed crops after unloading the biosolids unless the Discharger submits a hauling description, to be approved by USEPA, describing how trucks will be thoroughly cleaned prior to adding food or feed.
- (g) If biosolids are stored for over two years from the time they are generated, the Discharger must ensure compliance with all requirements for surface disposal under 40 CFR part 503, subpart C, or must submit a written

notification to USEPA, State Water Board, and San Diego Water Board with the information specified under 40 CFR section 503.20(b), demonstrating the need for longer temporary storage. During storage of any length for non-Class A biosolids, whether on the EWPCF or the MWRP site or offsite, adequate procedures must be taken to restrict access by the public and domestic animals.

- (h) Any biosolids treatment, disposal, or storage site shall have facilities adequate to divert surface runoff from adjacent areas, to protect the site boundaries from erosion, and to prevent any conditions that would cause drainage from the materials to escape from the site. Adequate protection is defined as protection from at least a 100-year storm event and the highest tidal stage which may occur.
- (i) There shall be adequate screening at the EWPCF and the MWRP headworks and/or at the biosolids treatment units to ensure that all pieces of metal, plastic, glass, and other inert objects with a diameter greater than 3/4 inches are removed.

ii. Inspection and Entry

The USEPA, San Diego Water Board, State Water Board, or an authorized representative thereof, upon the presentation of credentials, shall be allowed by the Discharger directly, or through contractual arrangements with their biosolids management contractors, to:

- (a) Enter upon all premises where biosolids produced by the Discharger are treated, stored, used, or disposed of, by either the Discharger or another party to whom the Discharger transfers biosolids for further treatment, storage, use, or disposal;
- (b) Have access to and copy any records that must be kept by either the Discharger or another party to whom the Discharger transfers biosolids for further treatment, storage, use, or disposal, under the conditions of this Order or 40 CFR part 503; and
- (c) Inspect any facilities, equipment (including monitoring and control equipment), practices, or operations used in biosolids treatment, storage, use, or disposal by either the Discharger or another party to whom the Discharger transfers biosolids for further treatment, storage, use, or disposal.

iii. Monitoring

Biosolids shall be monitored for the following constituents, at the frequency stipulated in Table 1 of 40 CFR section 503.16:

- · arsenic,
- · cadmium.
- chromium,
- copper,
- · lead.
- mercury,
- molybdenum,
- nickel,
- selenium,

- zinc, and
- total solids.

If biosolids are removed for use or disposal on a routine basis, sampling should be scheduled at regular intervals throughout the year. If biosolids are stored for an extended period prior to use or disposal, sampling may occur at regular intervals, or samples of the accumulated stockpile may be collected prior to use or disposal, corresponding to the tons accumulated in the stockpile over that period.

Monitoring shall be conducted using the methods in Test Methods for Evaluating Solid Waste, Physical/Chemical Methods (SW-846), or as otherwise required under 40 CFR section 503.8(b). All results must be reported on a 100% dry weight basis and records of all analyses must state on each page of the analytical results whether the reported results are expressed on an "as-is" or a "100% dry weight" basis.

iv. Pathogen and Vector Control

- (a) Prior to land application, the permittee shall demonstrate that biosolids meet Class A or Class B pathogen reduction levels by one of the methods listed under 40 CFR section 503.32.
- (b) Prior to disposal on a surface disposal site, the Discharger shall demonstrate that biosolids meet Class B pathogen reduction levels, or ensure that the site is covered at the end of each operating day. If pathogen reduction is demonstrated using a "Process to Further Reduce Pathogens" or one of the "Processes to Significantly Reduce Pathogens." the Discharger shall maintain daily records of the operating parameters used to achieve this reduction. If pathogen reduction is demonstrated by testing for fecal coliform and/or pathogens, samples must be collected at the frequency specified in Table 1 of 40 CFR section 503.16. If Class B is demonstrated using fecal coliform, at least seven grab samples must be collected during each monitoring period and a geometric mean calculated from these samples. The following holding times between sample collection and analysis shall not be exceeded: fecal coliform-24 hours when cooled to four °C; Salmonella spp. bacteria-24 hours when cooled to four °C; enteric viruses-two weeks when frozen; and helminth ova-one month when cooled to four °C.
- (c) For biosolids that are land applied or placed on a surface disposal site, the Discharger shall track and keep records of the operational parameters used to achieve the Vector Attraction Reduction requirements under 40 CFR section 503.33(b).

v. Surface Disposal

If biosolids are placed on a surface disposal site (dedicated land disposal site or monofill), a qualified groundwater scientist shall develop a groundwater monitoring program for the site, or shall certify that the placement of biosolids on the site will not contaminate an aquifer.

vi. Landfill Disposal

Biosolids placed in a municipal landfill shall be tested by the Paint Filter Test (Method 9095) at the frequency specified in Table 1 of 40 CFR section 503.16, or more often if necessary to demonstrate that there are no free liquids.

vii. Notifications

The Discharger, either directly or through contractual arrangements with their biosolids management contractors, shall comply with the following notification requirements.

(a) Notification of Noncompliance

The Discharger shall notify USEPA, State Water Board, and San Diego Water Board (for both Discharger and use or disposal site) of any noncompliance with the biosolids within 24 hours, if the noncompliance may endanger health or the environment. For other instances of noncompliance with the biosolids, the Discharger shall notify USEPA, State Water Board, and San Diego Water Board of the noncompliance in writing within five working days of becoming aware of the noncompliance. The Discharger shall require their biosolids management contractors to notify USEPA, State Water Board, and San Diego Water Board of any noncompliance within these same time-frames.

(b) Interstate Notification

If biosolids are shipped to another State or tribal land, the Discharger shall send 60 days prior notice of the shipment to the permitting authorities in the receiving State or tribal land, and the USEPA.

(c) Land Application Notification

Prior to using any biosolids from the EWPCF or the MWRP (other than composted biosolids) at a new or previously unreported site, the Discharger shall notify USEPA, State Water Board, and San Diego Water Board. This notification shall include a description and topographic map of the proposed site(s), names and addresses of the applier and site owner, and a listing of any State or local permits which must be obtained. It shall also include a description of the crops or vegetation to be grown, proposed loading rates, and a determination of agronomic rates.

Within a given monitoring period, if any biosolids do not meet the applicable metals concentration limits specified under 40 CFR section 503.13, then the Discharger (or its contractor) must pre-notify USEPA, State Water Board, and San Diego Water Board, and determine the cumulative metals loading at that site to date, as required by 40 CFR section 503.12.

The Discharger shall notify the applier of all subject requirements under 40 CFR part 503, including the requirement for the applier to certify that management practices, site restrictions, and applicable vector attraction reduction requirements have been met. The Discharger shall require the applier to certify at the end of 38 months, following application of Class B biosolids, that harvesting restrictions in effect for up to 38 months have been met.

(d) Surface Disposal Notification

Prior to disposal at a new or previously unreported site, the Discharger shall notify USEPA, State Water Board, and San Diego Water Board. The notice shall include a description and topographic map of the proposed site, depth to groundwater, whether the site is lined or unlined, site operator and site owner, and any State or local permits. It shall also describe procedures for ensuring grazing and public access restrictions for three years following site closure. The notice shall include a groundwater monitoring plan or description of why groundwater monitoring is not required.

viii. Reporting

The Discharger shall submit an annual biosolids report to the State Water Board's California Integrated Water Quality System (CIWQS) program website (http://www.waterboards.ca.gov/water_issues/programs/ciwqs/), to the USEPA Biosolids Coordinator (CDX NeT electronic reporting system), and, if applicable, to the Arizona Department of Environmental Quality Biosolids Program Coordinator by February 19 of each year for the period covering the previous calendar year. The report shall include:

- (a) The amount of biosolids generated that year, in dry metric tons, and the amount accumulated from previous years.
- (b) Results of all pollutant monitoring required under section VI.C.5.d.iii of this Order. Results must be reported on a 100% dry weight basis.
- (c) Demonstrations of pathogen and vector attraction reduction methods, as required under 40 CFR sections 503.17 and 503.27, and certifications.
- (d) Names, mailing addresses, and street addresses of persons who received biosolids for storage, further treatment, disposal in a municipal landfill, or other use or disposal method not covered above, and volumes delivered to each.
- (e) The following information must be submitted by the Discharger, unless the Discharger requires its biosolids management contractors to report this information directly to the USEPA Biosolids Coordinator:
 - (1) For land application sites:
 - Locations of land application sites (with field names and numbers) used that calendar year, size of each field applied to, applier, and site owner;
 - Volumes applied to each field (in wet tons and dry metric tons), nitrogen applied, and calculated plant available nitrogen;
 - Crops planted, dates of planting and harvesting;
 - For biosolids exceeding 40 CFR section 503.13 Table 3 metals concentrations, the locations of sites where the biosolids were applied and cumulative metals loading at the sites to date;
 - Certifications of management practices at 40 CFR section 503.14; and
 - Certifications of site restrictions at 40 CFR section 503.32(b)(5).

(2) For surface disposal sites:

- Locations of sites, site operator and site owner, size of parcel on which biosolids were disposed;
- Results of any required groundwater monitoring;
- Certifications of management practices at 40 CFR section 503.24; and
- For closed sites, the date of site closure and certifications of management practices for three years following site closure.

ix. All reports shall be submitted to:

State Water Board's CIWQS program website (http://www.waterboards.ca.gov/water_issues/programs/ciwqs/)

Regional Biosolids Coordinator
U.S. Environmental Protection Agency
EPA's CDX NeT electronic reporting system

If applicable,
Biosolids Program Coordinator
Arizona Department of Environmental Quality
Mail Code: 5415B-1
1110 West Washington Street
Phoenix, AZ 85007

d. Sewage Collection System

The Discharger's member agencies are subject to the requirements of, and must comply with State Water Board Order No. 2006-0003-DWQ, *Statewide General Waste Discharge Requirements for Sanitary Sewer Systems* (Statewide General SSO Order), including monitoring and reporting requirements as amended by State Water Board Order WQ 2013-0058-EXEC and any subsequent amendment/reissuance order. The Discharger's member agencies are also subject to the requirements of, and must comply with the San Diego Water Board Order No. R9-2007-0005, *Waste Discharge Requirements for Sewage Collection Agencies in the San Diego Region* (Regional General SSO Order), and any subsequent amendment/reissuance order.

Regardless of the coverage obtained under Order No. 2006-0003-DWQ or Order No. R9-2007-0005, the Discharger's member agencies' collection system is part of the treatment system that is subject to this Order. As such, pursuant to federal regulations, the Discharger's member agencies must report any noncompliance (40 CFR sections 122.44(1)(6) and (7)), properly operate and maintain its collection system [40 CFR section 122.41(e)], and mitigate or prevent any discharge from the collection system in violation of this Order [40 CFR section 122.41(d)].

e. Resource Recovery from Anaerobically Digestible Material

If the Discharger plans to receive hauled-in anaerobically digestible material for injection into an anaerobic digester, the Discharger shall notify the San Diego Water Board and develop and implement Standard Operating Procedures (SOPs) for this activity. The SOPs shall be developed prior to receiving hauled-in anaerobically digestible material. The SOPs shall address material handling, including unloading, screening, or other processing prior to anaerobic digestion; transportation; spill prevention; and spill response. In addition, the SOPs shall address avoidance of the

introduction of materials that could cause interference, pass-through, or upset of the treatment processes; avoidance of prohibited material; vector control; odor control; operation and maintenance; and the disposition of any solid waste segregated from introduction to the digester. The Discharger shall train its staff on the SOPs and shall maintain records for a minimum of five years for each load received, describing the hauler, waste type, and quantity received. In addition, the Discharger shall maintain records for a minimum of five years for the disposition, location, and quantity of cumulative pre-digestion-segregated solid waste hauled offsite.

6. Other Special Provisions – Not Applicable

7. Compliance Schedules – Not Applicable

VII. COMPLIANCE DETERMINATION

Compliance with the effluent limitations contained in section IV of this Order will be determined as specified below:

A. Compliance with Average Monthly Effluent Limitation (AMEL)

If the average of daily discharges over a calendar month exceeds the AMEL for a given parameter, an alleged violation will be flagged and the Discharger will be considered out of compliance for each day of that month for that parameter (e.g., resulting in 31 days of noncompliance in a 31-day month). The average of daily discharges over the calendar month that exceeds the AMEL for a parameter will be considered out of compliance for the month only. If only a single sample is taken during the calendar month and the analytical result for that sample exceeds the AMEL, the Discharger will be considered out of compliance for that calendar month. For any one calendar month during which no sample (daily discharge) is taken, no compliance determination can be made for that calendar month.

B. Compliance with Average Weekly Effluent Limitation (AWEL)

If the average of daily discharges over a calendar week (Sunday through Saturday) exceeds the AWEL for a given parameter, an alleged violation will be flagged and the Discharger will be considered out of compliance for each day of that week for that parameter, resulting in seven days of noncompliance. The average of daily discharges over the calendar week that exceeds the AWEL for a parameter will be considered out of compliance for that week only. If only a single sample is taken during the calendar week and the analytical result for that sample exceeds the AWEL, the Discharger will be considered out of compliance for that calendar week. For any one calendar week during which no sample (daily discharge) is taken, no compliance determination can be made for that calendar week.

C. Compliance with Maximum Daily Effluent Limitation (MDEL)

The MDEL shall apply to flow weighted 24-hour composite samples, or grab samples, as specified in the MRP (Attachment E). If a daily discharge exceeds the MDEL for a given parameter, an alleged violation will be flagged and the Discharger will be considered out of compliance for that parameter for that one day only within the reporting period. For any one day during which no sample is taken, no compliance determination can be made for that day.

D. Compliance with Instantaneous Minimum Effluent Limitation

The instantaneous minimum effluent concentration limitation shall apply to grab sample determinations. If the analytical result of a single grab sample is lower than the instantaneous minimum effluent limitation for a parameter, a violation will be flagged and the Discharger will be considered out of compliance for that parameter for that single sample. Non-compliance for each sample will be considered separately (e.g., the results of two grab samples taken

within a calendar day that both are lower than the instantaneous minimum effluent limitation would result in two instances of noncompliance with the instantaneous minimum effluent limitation).

E. Compliance with Instantaneous Maximum Effluent Limitation

The instantaneous maximum effluent concentration limitation shall apply to grab sample determinations. If the analytical result of a single grab sample is higher than the instantaneous maximum effluent limitation for a parameter, a violation will be flagged and the Discharger will be considered out of compliance for that parameter for that single sample. Non-compliance for each sample will be considered separately (e.g., the results of two grab samples taken within a calendar day that both exceed the instantaneous maximum effluent limitation would result in two instances of noncompliance with the instantaneous maximum effluent limitation).

F. Compliance with 6-Month Median Effluent Limitation

If the median of daily discharges over any 180-day period exceeds the 6-month median effluent limitation for a given parameter, an alleged violation will be flagged and the Discharger will be considered out of compliance for each day of that 180-day period for that parameter. The next assessment of compliance will occur after the next sample is taken. If only a single sample is taken during a given 180-day period and the analytical result for that sample exceeds the 6-month median, the Discharger will be considered out of compliance for the 180-day period. For any 180-day period during which no sample is taken, no compliance determination can be made for the 6-month median limitation.

G. Mass and Concentration Limitations

Compliance with mass and concentration effluent limitations for the same parameter shall be determined separately with their respective limitations. When the concentration of a constituent in an effluent sample is determined to be ND or DNQ, the corresponding MER determined from that sample concentration shall also be reported as "ND" or "DNQ."

H. Percent Removal

Compliance with percent removal requirements for average monthly percent removal of CBOD₅ and TSS shall be determined separately for each wastewater treatment facility discharging through an outfall. For each wastewater treatment facility, the monthly average percent removal is the average of the calculated daily discharge percent removals only for days on which the constituent concentration is monitored in both the influent and effluent of the wastewater treatment facility at the locations specified in the MRP (Attachment E) within a calendar month.

The percent removal for each day shall be calculated according to the following equation:

Daily discharge percent removal = $\frac{\textit{Influent concentration} - \textit{Effluent concentration}}{\textit{Influent concentration}} \times 100\%$

I. Ocean Plan Provisions for Table 1 Constituents

Sufficient sampling and analysis shall be required to determine compliance with the effluent limitation.

1. Compliance with Single-constituent Effluent Limitations

The Discharger shall be deemed out of compliance with an effluent limitation or discharge specification if the concentration of the constituent in the monitoring sample is

greater than the effluent limitation or discharge specification and greater than or equal to the Minimum Level (ML).

2. Compliance with Effluent Limitations Expressed as a Sum of Several Constituents

The Discharger is out of compliance with an effluent limitation that applies to the sum of a group of chemicals (e.g., PCBs) if the sum of the individual pollutant concentrations is greater than the effluent limitation. Individual pollutants of the group will be considered to have a concentration of zero if the constituent is reported as ND or DNQ.

3. Multiple Sample Data Reduction

The concentration of the pollutant in the effluent may be estimated from the result of a single sample analysis or by a measure of central tendency (arithmetic mean, geometric mean, median, etc.) of multiple sample analyses when all sample results are quantifiable (i.e., greater than or equal to the reported ML). When one or more sample results are reported as ND or DNQ, the central tendency concentration of the pollutant shall be the median (middle) value of the multiple samples. If, in an even number of samples, one or both of the middle values is ND or DNQ, the median will be the lower of the two middle values.

4. Mass Emission Rate (MER)

The MER, in lbs/day, shall be obtained from the following calculation for any calendar day:

MER (lbs/day) = $8.34 \times Q \times C$

In which Q and C are the flow rate in MGD and the constituent concentration in mg/L, respectively, and 8.34 is a conversion factor (lbs/gallon of water). If a composite sample is taken, then C is the concentration measured in the composite sample and Q is the average flow rate occurring during the period over which the samples are composited.

J. Bacterial Standards and Analysis

1. The geometric mean used for determining compliance with bacterial standards is calculated with the following equation:

Geometric Mean =
$$(C_1 \times C_2 \times ... \times C_n)^{1/n}$$

Where n is the number of days samples were collected during the period and C is the concentration of bacteria (CFU/100 mL) found on each day of sampling.

2. For all bacterial analyses, sample dilutions should be performed so the range of values extends from 2 to 16,000 CFU (colony-forming units). The detection methods used for each analysis shall be reported with the results of the analysis. Detection methods used for coliforms (total and fecal) shall be those listed in 40 CFR part 136 or any improved method determined by the San Diego Water Board (and approved by USEPA) to be appropriate. Detection methods used for enterococcus shall be those presented in USEPA publication USEPA 600/4-85/076, Test Methods for Escherichia coli and Enterococci in Water by Membrane Filter Procedure, listed under 40 CFR part 136, and any other method approved by the San Diego Water Board.

K. Single Operational Upset (SOU)

A SOU that leads to simultaneous violations or more than one pollutant parameter shall be treated as a single violation and limits the Discharger's liability in accordance with the following conditions:

- A SOU is broadly defined as a single unusual event that temporarily disrupts the usually satisfactory operation of a system in such a way that it results in violation of multiple pollutant parameters.
- A Discharger may assert SOU to limit liability only for those violations which the Discharger submitted notice of the upset as required in section I.H of Attachment D.
- 3. For purposes outside of Water Code section 13385(h) and (i), determination of compliance and civil liability (including any more specific definition of SOU), the requirements for Dischargers to assert the SOU limitation of liability, and the manner of counting violations, shall be in accordance with the USEPA Memorandum *Issuance of Guidance Interpreting Single Operational Upset* (September 27, 1989).
- 4. For purposes of Water Code section 13385(h) and (i), determination of compliance and civil liability (including any more specific definition of SOU), the requirements for Dischargers to assert the SOU limitation of liability, and the manner of counting violations shall be in accordance with Water Code section 13385(f)(2).

L. Chronic Toxicity

The discharge is subject to determination of "Pass" or "Fail" from a chronic toxicity test using the Test of Significant Toxicity (TST) statistical t-test approach described in *National Pollutant Discharge Elimination System Test of Significant Toxicity Implementation Document* (EPA 833-R-10-003, 2010), Appendix A, Figure A-1 and Table A-1, and Appendix B, Table B-1. The null hypothesis (Ho) for the TST statistical approach is:

Mean discharge "in-stream" waste concentration (IWC) response ≤0.75 × Mean control response.

A test result that rejects this null hypothesis is reported as "Pass." A test result that does not reject this null hypothesis is reported as "Fail." This is a t-test (formally Student's t-test), a statistical analysis comparing two sets of replicate observations—in the case of WET test, only two test concentrations (i.e., a control and IWC). The purpose of this statistical test is to determine if the means of the two sets of observations are different (i.e., if the IWC or receiving water concentration differs from the control (the test result is "Pass" or "Fail")). The Welch's t-test employed by the TST statistical approach is an adaptation of Student's t-test and is used with two samples having unequal variances.

The MDEL for chronic toxicity is exceeded and a violation will be flagged when a chronic toxicity test, analyzed using the TST statistical approach, results in "Fail."

The MDEL for chronic toxicity is set at the IWC for the discharge (0.69% effluent¹) and expressed in units of the TST statistical approach ("Pass" or "Fail"). All monitoring for the MDEL for chronic toxicity shall be reported using the IWC effluent concentration and negative control, expressed in units of the TST. The TST hypothesis (see above) is statistically analyzed using the IWC and a negative control. Effluent toxicity tests shall be run using *Short-Term Methods for Estimating the Chronic Toxicity of Effluent and Receiving Waters to West Coast Marine Estuarine Organisms* (EPA/600/R-95/136, 1995). The San Diego Water Board's review of reported toxicity test results will include review of concentration-response patterns as appropriate (see section IV.C.5 of the Fact Sheet (Attachment F)). As described in the laboratory audit directives to the San Jose Creek Water Quality Laboratory from the State Water Board dated August 07, 2014, and from USEPA dated December 24, 2013, the Percent Minimum Significant Difference (PMSD) criteria only apply to compliance reporting for the no-observed-effect-concentration (NOEC) and the sublethal statistical endpoints of the

¹ IWC = 1/minimum initial dilution factor (Dm) = 1/144 = 0.0069 = 0.69%

NOEC, and therefore are not used to interpret TST results. SOPs used by the toxicity testing laboratory to identify and report valid, invalid, anomalous, or inconclusive effluent (and receiving water) toxicity test measurement results from the TST statistical approach, including those that incorporate a consideration of concentration-response patterns, must be submitted to the San Diego Water Board (40 CFR section 122.41(h)). The San Diego Water Board will make a final determination as to whether a toxicity test result is valid, and may consult with the Discharger, USEPA, the State Water Board's Quality Assurance (QA) Officer, or the State Water Board, Division of Drinking Water (DDW) Environmental Laboratory Accreditation Program (ELAP) as needed.

ATTACHMENT A - DEFINITIONS

Part 1. – Abbreviations

Abbreviation	Definition
40 CFR	Title 40 of the Code of Federal Regulations
AMEL ¹	Average Monthly Effluent Limitation
AQUA	Aquaculture
ASBS ¹	Areas of Special Biological Significance
AUV	Autonomous Underwater Vehicle
AWEL ¹	Average Weekly Effluent Limitation
Basin Plan	Water Quality Control Plan for the San Diego Basin
BIOL	Preservation of Biological Habitats of Special Significance
BOD ₅	Biochemical Oxygen Demand (5-Day @ 20°C)
BPJ	Best Professional Judgement
BRI	Benthic Response Index
°C	Degrees Celsius
CBOD ₅	Carbonaceous Biochemical Oxygen Demand (5-Day @ 20°C)
CCAP	Climate Change Action Plan
CCR	California Code of Regulations
CEQA	California Environmental Quality Act
CFR	Code of Federal Regulations
CFU	Colony Forming Units
CIWQS	California Integrated Water Quality System
COMM	Commercial and Sport Fishing
CSM	Conceptual Site Model
CTD	Conductivity-Temperature-Depth
CWA	Clean Water Act
CWRF	Carlsbad Water Reclamation Facility
DAF	Dissolved Air Flotation
DDT ¹	Dichlorodiphenyltrichloroethane
DDW	State Water Board, Division of Drinking Water
Discharger	Encina Wastewater Authority
DMR ¹	Discharge Monitoring Report
DNQ ¹	Detected, But Not Quantified
EC25	Effects Concentration at 25 Percent
ELAP	Environmental Laboratory Accreditation Program
E00	Encina Ocean Outfall
eSMR	Electronic Self-Monitoring Reports
EWA	Encina Wastewater Authority
EWPCF	Encina Water Pollution Control Facility
°F	Degrees Fahrenheit
	The Encina Water Pollution Control Facility (EWPCF), the Meadowlark
Facilities	Water Reclamation Plant (MWRP), the Carlsbad Water Reclamation
1 dollidos	Facility (CWRF), the land outfall for the MWRP, and the Encina Ocean
	Outfall (EOO)
FCD	Flood Control District
GPS	Global Positioning System

Abbreviation	Definition
GWRP	Gafner Water Reclamation Plant
HCH ¹	Hexachlorocyclohexane
Но	Hypothesis
IND	Industrial Service Supply
IU	Industrial User
IWC ¹	"In-Stream" Waste Concentration
IWS	Industrial Waste Survey
lbs/day	Pounds per Day
LC	Lethal Concentration
LC 50	Percent Waste Giving 50 Percent Survival of Test Organisms
LWD	Leucadia Wastewater District
MAR	Marine Habitat
MCRT	Mean Cell Residence Time
MDEL ¹	Maximum Daily Effluent Limitation
MDL ¹	Method Detection Limit
MEC	Maximum Effluent Concentration
MER	Mass Emission Rate
MF	Microfiltration
mg/kg	Milligram per Kilogram
mg/L	Milligram per Liter
MGD	Million Gallons per Day
MIGR	Migration of Aquatic Organisms
ML ¹	Minimum Level
ml	Milliliter
ml/L	Milliliter per Liter
MRP	Monitoring and Reporting Program
MWRP	Meadowlark Water Reclamation Plant
NAV	Navigation
ND ¹	Not Detected
ng/kg	Nanogram per Kilogram
NOAA's	National Oceanic and Atmospheric Administration's
NOEC	No Observed Effect Concentration
NOEL	No Observed Effect Level
NPDES	National Pollutant Discharge Elimination System
NTU	Nephelometric Turbidity Unit
INTO	Water Quality Control Plan for Ocean Waters of California, California
Ocean Plan	Ocean Plan
PAHs ¹	Polynuclear Aromatic Hydrocarbons
PCBs ¹	Polychlorinated Biphenyls
pCi/L	Picocuries per Liter
PMP ¹	Pollutant Minimization Program
PMSD	Percent Minimum Significant Difference
POTWs	Publicly-Owned Treatment Works
PPP	Pollution Prevention Plan
ppt	Parts per Thousand
psu	Practical Salinity Unit
QA	Quality Assurance
QAPP	Quality Assurance Project Plan

Abbreviation	Definition
QC	Quality Control
RARE	Rare, Threatened, or Endangered Species
REC-1	Contact Water Recreation
REC-2	Non-Contact Water Recreation
RCRA	Resource Conservation and Recovery Act
	California Regional Water Quality Control Board Region 9, San Diego
Regional General SSO	Region Order No. R9-2007-0005, Waste Discharge Requirements for
Order	Sewage Collection Agencies in the San Diego Region
RL	Reporting Level
RO	Reverse Osmosis
ROTV	Remotely Operated Towed Vehicle
ROWD	Report of Waste Discharge
RPA	Reasonable Potential Analysis
San Diego Water Board	California Regional Water Quality Control Board, San Diego Region
SCCWRP	Southern California Coastal Water Research Project
SHELL	Shellfish Harvesting
SIC	Standard Industrial Classification
SIUs	Significant Industrial Users
SMR	Self-Monitoring Report
SOPs	Standard Operating Procedures
SOU	Single Operational Upset
SPP	Spill Prevention Plan
SPWN	Spawning, Reproduction, and/or Early Development
SRP	Spill Response Plan
SSMPs	Sanitary Sewer Management Plans
SSO ¹	Sanitary Sewer Overflow
State Water Board	State Water Resources Control Board
Statewide General SSO	State Water Board Order No. 2006-0003-DWQ, Statewide General
Order	Waste Discharge Requirements for Sanitary Sewer Systems
SWRP	Shadowridge Water Reclamation Plant
TAC	Test Acceptability Criteria
TBELs	Technology-Based Effluent Limitations
TCDD ¹	Tetrachlorodibenzodioxin
TIE ¹	Toxicity Identification Evaluation
TMDL	Total Maximum Daily Load
TRE ¹	Toxicity Reduction Evaluation
TSD	Technical Support Document
TSS	Total Suspended Solids
TST	Test of Significant Toxicity
TUc ¹	Toxic Units Chronic
UF	Ultrafiltration
μg	Microgram
μg/kg	Microgram per Kilogram
μg/L	Microgram per Liter
UM3	USEPA Modeling Application Visual Plumes
U.S.C.	United States Code
USEPA	United States Code United States Environmental Protection Agency
U.S.	United States United States
0.3.	United States

Abbreviation	Definition
Water Code	California Water Code
WDRs	Waste Discharge Requirements
WET	Whole Effluent Toxicity
WILD	Wildlife Habitat
WQBELs	Water Quality-Based Effluent Limitations
ZID	Zone of Initial Dilution

¹ See Part 2 of Attachment A (Glossary of Common Terms) for further definition.

30-day average

The arithmetic mean of pollutant parameter values of samples collected in a period of 30 consecutive days.

Acute Toxicity

a. Acute Toxicity (TUa)

Expressed in Toxic Units Acute (TUa)

TUa =
$$\frac{100}{96 - \text{hr LC } 50\%}$$

b. Lethal Concentration 50% (LC 50)

LC 50 (percent waste giving 50% survival of test organisms) shall be determined by static or continuous flow bioassay techniques using standard marine test species as specified in Ocean Plan Appendix III. If specific identifiable substances in wastewater can be demonstrated by the discharger as being rapidly rendered harmless upon discharge to the marine environment, but not as a result of dilution, the LC 50 may be determined after the test samples are adjusted to remove the influence of those substances.

When it is not possible to measure the 96-hour LC 50 due to greater than 50 percent survival of the test species in 100 percent waste, the toxicity concentration shall be calculated by the expression:

TUa =
$$\frac{\log (100 - S)}{1.7}$$

where:

S = percentage survival in 100% waste. If S > 99, TUa shall be reported as zero.

Anaerobically Digestible Material

Inedible kitchen grease as defined in section 19216 of the Food and Agricultural Code and food material as defined in title 14, division 7, chapter 3.1, article 1, section 17582(a)(20) of the CCR.

Antidegradation

Policies which ensure protection of water quality for a particular body where the water quality exceeds levels necessary to protect fish and wildlife propagation and recreation on and in the water. This also includes special protection of waters designated as outstanding natural resource waters.

Areas of Special Biological Significance (ASBS)

Those areas designated by the State Water Board as ocean areas requiring protection of species or biological communities to the extent that alteration of natural water quality is undesirable. All Areas of Special Biological Significance are also classified as a subset of State Water Quality Protection Areas.

Average Monthly Effluent Limitation (AMEL)

The highest allowable average of daily discharges over a calendar month, calculated as the sum of all daily discharges measured during a calendar month divided by the number of daily discharges measured during that month.

Average Weekly Effluent Limitation (AWEL)

The highest allowable average of daily discharges over a calendar week (Sunday through Saturday), calculated as the sum of all daily discharges measured during a calendar week divided by the number of daily discharges measured during that week.

Beneficial Uses

The uses of water necessary for the survival or well being of man, plants, and wildlife. These uses of water serve to promote the tangible and intangible economic, social, and environmental goals. "Beneficial Uses" of the waters of the State that may be protected against include, but are not limited to, domestic, municipal, agricultural and industrial supply; power generation; recreation; aesthetic enjoyment; navigation; and preservation and enhancement of fish, wildlife, and other aquatic resources or preserves. In the Basin Plan, existing beneficial uses are uses that were attained in the surface or ground water on or after November 28, 1975; and potential beneficial uses are uses that would probably develop in future years through the implementation of various control measures. "Beneficial Uses" are equivalent to "Designated Uses" under federal law. [Water Code section 13050(f)].

Bioaccumulation

The accumulation of contaminants in the tissues of organisms through any route, including respiration, ingestion, or direct contact with contaminated water, sediment, food, or dredged material.

Biosolids

Nutrient-rich organic materials resulting from the treatment of sewage sludge. When treated and processed, sewage sludge becomes biosolids which can be safely recycled and applied as fertilizer to sustainably improve and maintain productive soils and stimulate plant growth.

Bypass

The intentional diversion of waste streams from any portion of a treatment facility. (40 CFR section 122.41(m)(1)(i).)

Chlordane

Shall mean the sum of chlordane-alpha, chlordane-gamma, chlordene-alpha, chlordene-gamma, nonachlor-alpha, nonachlor-gamma, and oxychlordane.

Chronic Toxicity

This parameter shall be used to measure the acceptability of waters for supporting a healthy marine biota until improved methods are developed to evaluate biological response.

a. Chronic Toxicity (TUc)
 Expressed as Toxic Units Chronic (TUc)

$$TUc = \frac{100}{NOEL}$$

b. No Observed Effect Level (NOEL)

The NOEL is expressed as the maximum percent effluent or receiving water that causes no observable effect on a test organism, as determined by the result of a critical life stage toxicity test listed in Ocean Plan Appendix II.

Chlorinated Phenolics

The sum of 4-chloro-3-methylphenol, 2-chlorophenol, pentachlorophenol, 2,4,5-trichlorophenol, and 2,4,6-trichlorophenol.

Composite Sample

A composite sample is defined as a combination of at least eight sample aliquots of at least 100 ml, collected at periodic intervals during the operating hours of a. facility over a 24-hour period. For volatile pollutants, aliquots must be combined in the laboratory immediately before analysis. The composite must be flow proportional; either the time interval between each aliquot or the volume of each aliquot must be proportional to either the stream flow at the time of sampling or the total stream flow since the collection of the previous aliquot. Aliquots may be collected manually or automatically. The 100 ml minimum volume of an aliquot does not apply to automatic self-purging samplers. If one day is defined as a 24-hour period other than a calendar day, the analytical result for the 24-hour period will be considered as the result for the calendar day in which the 24-hour period ends.

Daily Discharge

Daily Discharge is defined as either: (1) the total mass of the constituent discharged over the calendar day (12:00 am through 11:59 pm) or any 24-hour period that reasonably represents a calendar day for purposes of sampling (as specified in the permit), for a constituent with limitations expressed in units of mass; or (2) the unweighted arithmetic mean measurement of the constituent over the day for a constituent with limitations expressed in other units of measurement (e.g., concentration).

The daily discharge may be determined by the analytical results of a composite sample taken over the course of one day (a calendar day or other 24-hour period defined as a day) or by the arithmetic mean of analytical results from one or more grab samples taken over the course of the day.

A composite sample is defined as a combination of at least eight sample aliquots of at least 100 ml, collected at periodic intervals during the operating hours of a. facility over a 24-hour period. For volatile pollutants, aliquots must be combined in the laboratory immediately before analysis. The composite must be flow proportional; either the time interval between each aliquot or the volume of each aliquot must be proportional to either the stream flow at the time of sampling or the total stream flow since the collection of the previous aliquot. Aliquots may be collected manually or automatically. The 100 ml minimum volume of an aliquot does not apply to automatic self-purging samplers. If one day is defined as a 24-hour period other than a calendar day, the analytical result for the 24-hour period will be considered as the result for the calendar day in which the 24-hour period ends.

A grab sample is an individual sample of at least 100 ml collected at a randomly selected time over a period not exceeding 15 minutes.

Degrade

Degradation shall be determined by comparison of the waste field and reference site(s) for characteristic species diversity, population density, contamination, growth anomalies, debility, or supplanting of normal species by undesirable plant and animal species. Degradation occurs if there are significant differences in any of three major biotic groups, namely, demersal fish, benthic invertebrates, or attached algae. Other groups may be evaluated where benthic species are not affected, or are not the only ones affected.

Detected, but Not Quantified (DNQ)

Sample results that are less than the reported ML, but greater than or equal to the laboratory's MDL. Sample results reported as DNQ are estimated concentrations.

Dichlorobenzenes

Shall mean the sum of 1,2- and 1,3-dichlorobenzene.

Dichlorodiphenyltrichloroethane (DDT)

Shall mean the sum of 4,4'DDT, 2,4'DDT, 4,4'DDE, 2,4'DDE, 4,4'DDD, and 2,4'DDD.

Discharge

Discharge of a pollutant means: (a) Any addition of any "pollutant" or combination of pollutants to "waters of the United States" from any "point source," or (b) Any addition of any pollutant or combination of pollutants to the waters of the "contiguous zone" or the ocean from any point source other than a vessel or other floating craft which is being used as a means of transportation. This definition includes additions of pollutants into waters of the United States from: surface runoff which is collected or channelled by man; discharges through pipes, sewers, or other conveyances owned by a State, municipality, or other person which do not lead to a treatment works; and discharges through pipes, sewers, or other conveyances, leading into privately owned treatment works. This term does not include an addition of pollutants by any "indirect discharger."

Discharge Monitoring Reports (DMRs)

The DMRs means the U.S. Environmental Protection Agency (USEPA) uniform national form, including any subsequent additions, revisions, or modifications for the reporting of self-monitoring results by permittees. DMRs must be used by "approved States" as well as by USEPA. USEPA will supply DMRs to any approved State upon request. The USEPA national forms may be modified to substitute the State agency name, address, logo, and other similar information, as appropriate, in place of USEPA's.

Downstream Ocean Waters

Waters downstream with respect to ocean currents.

Dredged Material

Any material excavated or dredged from the navigable waters of the U.S., including material otherwise referred to as "spoil."

Enclosed Bays

Indentations along the coast that enclose an area of oceanic water within distinct headlands or harbor works. Enclosed bays include all bays where the narrowest distance between headlands or outermost harbor works is less than 75 percent of the greatest dimension of the enclosed portion of the bay. This definition includes but is not limited to: Humboldt Bay, Bodega Harbor, Tomales Bay, Drakes Estero, San Francisco Bay, Morro Bay, Los Angeles Harbor, Upper and Lower Newport Bay, Mission Bay, and San Diego Bay.

Endosulfan

The sum of endosulfan-alpha and -beta and endosulfan sulfate.

Estuaries and Coastal Lagoons

Estuaries and Coastal Lagoons are waters at the mouths of streams that serve as mixing zones for fresh and ocean waters during a major portion of the year. Mouths of streams that are temporarily separated from the ocean by sandbars shall be considered as estuaries. Estuarine waters will generally be considered to extend from a bay or the open ocean to the upstream limit of tidal action but may be considered to extend seaward if significant mixing of fresh and salt water occurs in the open coastal waters. The waters described by this definition include but are not limited to the Sacramento-San Joaquin Delta as defined by section 12220 of the Water Code, Suisun Bay, Carquinez Strait downstream to Carquinez Bridge, and appropriate areas of the Smith, Klamath, Mad, Eel, Noyo, and Russian Rivers.

Facilities

The Encina Water Pollution Control Facility (EWPCF), the Meadowlark Water Reclamation Plant (MWRP), the Carlsbad Water Reclamation Facility (CWRF), the land outfall for the MWRP, and the Encina Ocean Outfall (EOO)

Halomethanes

The mean the sum of bromoform, bromomethane (methyl bromide) and chloromethane (methyl chloride).

HCH

The mean the sum of the alpha, beta, gamma (lindane) and delta isomers of hexachlorocyclohexane.

Initial Dilution

The process that results in the rapid and irreversible turbulent mixing of wastewater with ocean water around the point of discharge.

For a submerged buoyant discharge, characteristic of most municipal and industrial wastes that are released from the submarine outfalls, the momentum of the discharge and its initial buoyancy act together to produce turbulent mixing. Initial dilution in this case is completed when the diluting wastewater ceases to rise in the water column and first begins to spread horizontally.

For shallow water submerged discharges, surface discharges, and non-buoyant discharges, characteristic of cooling water wastes and some individual discharges, turbulent mixing results primarily from the momentum of discharge. Initial dilution, in these cases, is considered to be completed when the momentum induced velocity of the discharge ceases to produce significant mixing of the waste, or the diluting plume reaches a fixed distance from the discharge to be specified by the San Diego Water Board, whichever results in the lower estimate for initial dilution.

Instantaneous Maximum Effluent Limitation

The highest allowable value for any single grab sample or aliquot (i.e., each grab sample or aliquot is independently compared to the instantaneous maximum limitation).

Instantaneous Minimum Effluent Limitation

The lowest allowable value for any single grab sample or aliquot (i.e., each grab sample or aliquot is independently compared to the instantaneous minimum limitation).

In-stream Waste Concentration (IWC)

The concentration of a toxicant of effluent in the receiving water after mixing (the inverse of the dilution factor). A discharge of 100% effluent will be considered the IWC whenever mixing zones or dilution credits are not authorized by the applicable Water Board.

Interference

A discharge which, alone or in conjunction with a discharge or discharges from other sources, both:

- (1) Inhibits or disrupts the POTW, its treatment processes or operations, or its sludge processes, use or disposal; and
- (2) Therefore is a cause of a violation of any requirement of the POTW's NPDES permit (including an increase in the magnitude or duration of a violation) or of the prevention of sewage sludge use or disposal in compliance with the following statutory provisions and regulations or permits issued thereunder (or more stringent State or local regulations): Section 405 of the CWA, the Solid Waste Disposal Act (SWDA) (including title II, more commonly referred to as the Resource Conservation and Recovery Act (RCRA), and including State regulations contained in any State sludge management plan prepared pursuant to subtitle D of the SWDA), the Clean Air Act, the Toxic Substances Control Act, and the Marine Protection, Research and Sanctuaries Act.

Kelp Beds

For purposes of the bacteriological standards of the Ocean Plan, kelp beds are significant aggregations of marine algae of the genera <u>Macrocystis</u> and <u>Nereocystis</u>. Kelp beds include the total foliage canopy of <u>Macrocystis</u> and <u>Nereocystis</u> plants throughout the water column.

Mariculture

The culture of plants and animals in marine waters independent of any pollution source.

Material

(a) In common usage: (1) the substance or substances of which a thing is made or composed (2) substantial; (b) For purposes of the Ocean Plan relating to waste disposal, dredging and the disposal of dredged material and fill, MATERIAL means matter of any kind or description which is subject to regulation as waste, or any material dredged from the navigable waters of the U.S.. See also, DREDGED MATERIAL.

Maximum Daily Effluent Limitation (MDEL)

The highest allowable daily discharge of a pollutant.

Method Detection Limit (MDL)

The minimum concentration of a substance that can be reported with 99 percent confidence that the measured concentration is distinguishable from method blank results, as defined in 40 CFR part 136, Attachment B.

Minimum Level (ML)

The concentration at which the entire analytical system must give a recognizable signal and acceptable calibration point. The ML is the concentration in a sample that is equivalent to the concentration of the lowest calibration standard analyzed by a specific analytical procedure, assuming that all the method specified sample weights, volumes, and processing steps have been followed.

Natural Light

Reduction of natural light may be determined by the San Diego Water Board by measurement of light transmissivity or total irradiance, or both, according to the monitoring needs of the San Diego Water Board.

Not Detected (ND)

Those sample results less than the laboratory's MDL.

Ocean Waters

The territorial marine waters of the State as defined by California law to the extent these waters are outside of enclosed bays, estuaries, and coastal lagoons. If a discharge outside the territorial waters of the State could affect the quality of the waters of the State, the discharge may be regulated to assure no violation of the Ocean Plan will occur in ocean waters.

Pass Through

A discharge which exits the POTW into waters of the U.S. in quantities or concentrations which, alone or in conjunction with a discharge or discharges from other sources, is a cause of a violation of any requirement of the POTW's NPDES permit (including an increase in the magnitude or duration of a violation).

Percent Removal

A percentage expression of the removal efficiency across a treatment plant for a given pollutant parameter, as determined from the average values of the raw wastewater influent pollutant concentrations to the facility and the average values of the effluent pollutant concentrations for a given time period.

PAHs (polynuclear aromatic hydrocarbons)

The sum of acenaphthylene, anthracene, 1,2-benzanthracene, 3,4-benzofluoranthene, benzo[k]fluoranthene, 1,12-benzoperylene, benzo[a]pyrene, chrysene, dibenzo[ah]anthracene, fluorene, indeno[1,2,3-cd]pyrene, phenanthrene and pyrene.

PCBs (polychlorinated biphenyls)

The sum of chlorinated biphenyls whose analytical characteristics resemble those of Aroclor-1016, Aroclor-1221, Aroclor-1232, Aroclor-1242, Aroclor-1248, Aroclor-1254 and Aroclor-1260.

Phenolic Compounds (non-chlorinated)

The sum of 2,4-dimethylphenol, 4,6-Dinitro-2-methylphenol, 2,4-dinitrophenol, 2-methylphenol, 4-methylphenol, 2-nitrophenol, 4-nitrophenol, and phenol.

Pollutant

Pollutant means dredged spoil, solid waste, incinerator residue, filter backwash, sewage, garbage, sewage sludge, munitions, chemical wastes, biological materials, radioactive materials (except those regulated under the Atomic Energy Act of 1954, as amended (42 U.S.C. 2011 et seq.)), heat, wrecked or discarded equipment, rock, sand, cellar dirt and industrial, municipal, and agricultural waste discharged into water. It does not mean: (a) Sewage from vessels; or (b) Water, gas, or other material which is injected into a well to facilitate production of oil or gas, or water derived in association with oil and gas production and disposed of in a well, if the well used either to facilitate production or for disposal purposes is approved by authority of the State in which the well is located, and if the State determines that the injection or disposal will not result in the degradation of ground or surface water resources.

Pollutant Minimization Program (PMP)

PMP means waste minimization and pollution prevention actions that include, but are not limited to, product substitution, waste stream recycling, alternative waste management methods, and education of the public and businesses. The goal of the PMP shall be to reduce all potential sources of Ocean Plan Table 1 pollutants through pollutant minimization (control) strategies, including pollution prevention measures as appropriate, to maintain the effluent concentration at or below the water quality-based effluent limitations. Pollution prevention measures may be particularly appropriate for persistent bioaccumulative priority pollutants where there is evidence that beneficial uses are being impacted. The San Diego Water Board may consider cost effectiveness when establishing the requirements of a PMP. The completion and implementation of a Pollution Prevention Plan (PPP), if required pursuant to Water Code section 13263.3(d), shall be considered to fulfill the PMP requirements.

Recycled Water

Recycled water means water which, as a result of treatment of waste, is suitable for a direct beneficial use or a controlled use that would not otherwise occur and is therefore considered a valuable resource.

Reported Minimum Level

The reported ML (also known as the Reporting Level or RL) is the ML (and its associated analytical method) chosen by the Discharger for reporting and compliance determination from the MLs included in this Order, including an additional factor if applicable as discussed herein. The MLs included in this Order correspond to approved analytical methods for reporting a sample result that are selected by the San Diego Water Board either from Appendix II of the Ocean Plan in accordance with section III.C.5.a. of the Ocean Plan or established in accordance with section III.C.5.b. of the Ocean Plan. The ML is based on the proper application of method-based analytical procedures for sample preparation and the absence of any matrix interferences. Other factors may be applied to the ML depending on the specific sample preparation steps employed. For example, the treatment typically applied in cases where there are matrix-effects is to dilute the sample or sample aliquot by a factor of ten. In such cases, this additional factor must be applied to the ML in the computation of the reported ML.

Sanitary Sewer Overflow (SSO)

An SSO is any overflow, spill, release, discharge or diversion of untreated or partially treated wastewater from a sanitary sewer system. SSOs include: (i) Overflows or releases of untreated or partially treated wastewater that reach waters of the United States; (ii) Overflows or releases of untreated or partially treated wastewater that do not reach waters of the United States; and (iii) Wastewater backups into buildings and on private property that are caused by blockages or flow conditions within the publicly owned portion of a sanitary sewer system.

Sanitary Sewer System

Any system of pipes, pump stations, sewer lines, or other conveyances, upstream of a wastewater treatment plant headworks used to collect and convey wastewater to the publicly owned treatment facility. Temporary storage and conveyance facilities (such as vaults, temporary piping, construction trenches, wet wells, impoundments, tanks, etc.) are considered to be part of the sanitary sewer system, and discharges into these temporary storage facilities are not considered to be SSOs.

Severe Property Damage

Substantial physical damage to property, damage to the treatment facilities, which causes them to become inoperable, or substantial and permanent loss of natural resources that can reasonably be expected to occur in the absence of a bypass. Severe property damage does not mean economic loss caused by delays in production. (40 CFR section 122.41(m)(1)(ii))

Shellfish

Organisms identified by the California Department of Health Services as shellfish for public health purposes (i.e., mussels, clams and oysters).

Significant Difference

Defined as a statistically significant difference in the means of two distributions of sampling results at the 95 percent confidence level.

Six-Month Median Effluent Limitation

The highest allowable moving median of all daily discharges for any 180-day period.

Sludge

Any solid, semisolid, or liquid waste generated from a municipal, commercial, or industrial wastewater treatment plant, water supply treatment plant, or air pollution control facility or any other such waste having similar characteristics and effect.

State Water Quality Protection Areas (SWQPAs)

Non-terrestrial marine or estuarine areas designated to protect marine species or biological communities from an undesirable alteration in natural water quality. All AREAS OF SPECIAL BIOLOGICAL SIGNIFICANCE (ASBS) that were previously designated by the State Water Board in Resolutions 74-28, 74-32, and 75-61 are now also classified as a subset of State Water Quality Protection Areas and require special protections afforded by the Ocean Plan.

TCDD Equivalents

The sum of the concentrations of chlorinated dibenzodioxins (2,3,7,8-CDDs) and chlorinated dibenzofurans (2,3,7,8-CDFs) multiplied by their respective toxicity factors, as shown in the table below.

	Toxicity Equivalence
Isomer Group	Factor
	1.0
2,3,7,8-tetra CDD	
2,3,7,8-penta CDD	0.5
2,3,7,8-hexa CDDs	0.1
2,3,7,8-hepta CDD	0.01
octa CDD	0.001
2,3,7,8 tetra CDF	0.1
1,2,3,7,8 penta CDF	0.05
2,3,4,7,8 penta CDF	0.5
2,3,7,8 hexa CDFs	0.1
2,3,7,8 hepta CDFs	0.01
octa CDF	0.001

Thirty-Day Average

See 30-day average above for definition of this term.

Toxicity Identification Evaluation (TIE)

A set of procedures conducted to identify the specific chemical(s) responsible for toxicity. These procedures are performed in three phases (characterization, identification, and confirmation) using aquatic organism toxicity tests.

Toxicity Reduction Evaluation (TRE)

A study conducted in a step-wise process designed to identify the causative agents of effluent or ambient toxicity, isolate the sources of toxicity, evaluate the effectiveness of toxicity control options, and then confirm the reduction in toxicity. The first steps of the TRE consist of the collection of data relevant to the toxicity, including additional toxicity testing, and an evaluation of facility operations and maintenance practices, and best management practices. A TIE may be required as part of the TRE, if appropriate.

Trash

Trash means all improperly discarded solid material from any production, manufacturing, or processing operation including, but not limited to, products, product packaging, or containers constructed of plastic, steel, aluminum, glass, paper, or other synthetic or natural materials.

Waste

As used in the Ocean Plan, waste includes a Discharger's total discharge, of whatever origin, i.e., gross, not net, discharge.

Water Quality Control Plans

There are two types of water quality control plans - Basin Plans and Statewide Plans. Regional Boards adopt Basin Plans for each region based upon surface water hydrologic basin boundaries. The Regional Basin Plans designates or describes (1) existing and potential beneficial uses of ground and surface water; (2) water quality objectives to protect the beneficial uses; (3) implementation programs to achieve these objectives; and (4) surveillance and monitoring activities to evaluate the effectiveness of the water quality control plan. The Statewide Plans address water quality concerns for surface waters that overlap Regional Board boundaries, are statewide in scope, or are otherwise considered significant and contain the same four elements. Statewide Water Quality Control Plans include the Ocean Plan, the Enclosed Bays and Estuaries Plan, the Inland Surface Waters Plan, and the Thermal Plan. A water quality control plan consists of a designation or establishment for the waters within a specified area of (1) beneficial uses to be protected, (2) water quality objectives, and (3) a program of implementation needed for achieving water quality objectives [Water Code section 13050(j)].

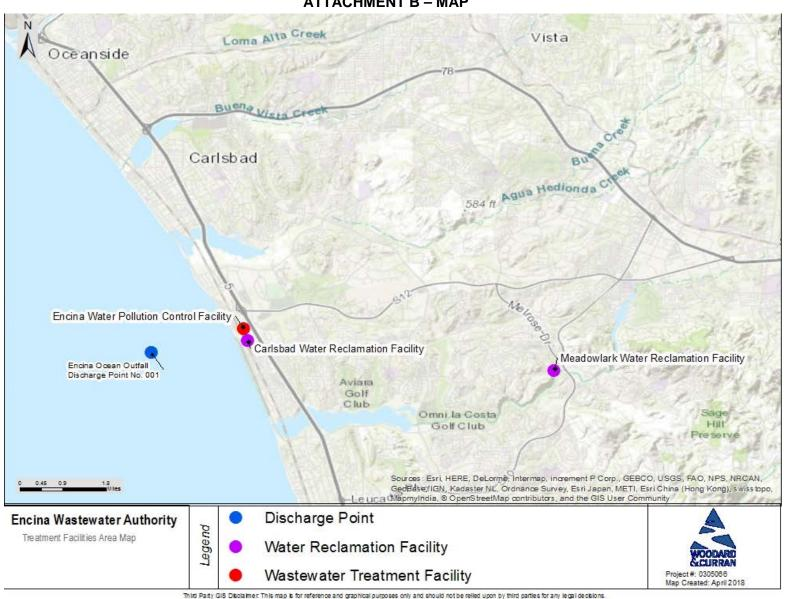
Water Quality Objectives

Numerical or narrative limits on constituents or characteristics of water designed to protect designated beneficial uses of the water. [Water Code section 13050(h)]. California's water quality objectives are established by the State and Regional Water Boards in the Water Quality Control Plans.

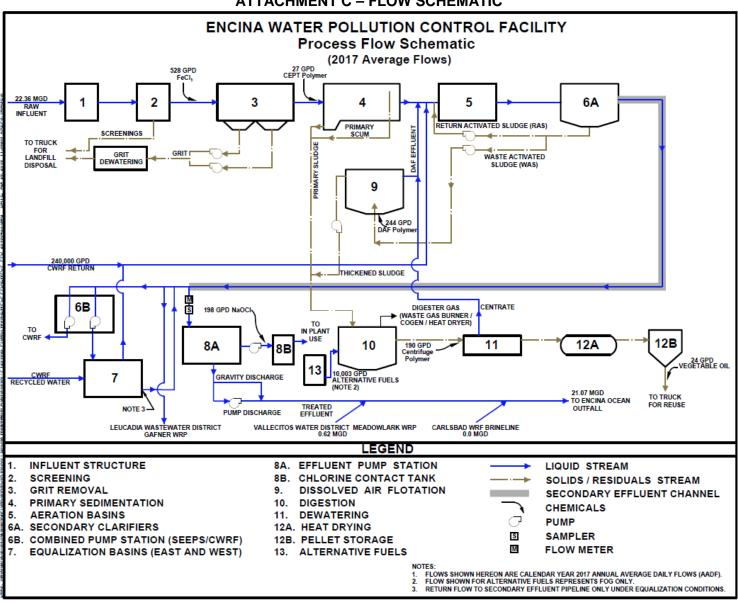
Water Quality Standards

Provisions of State or federal law which consist of a designated use or uses for waters of the United States and water quality criteria for such waters based upon such uses. Water quality standards are to protect the public health or welfare, enhance the quality of water and serve the purposes of the Clean Water Act [40 CFR section 131.3(i)]. Under State law, the Water Boards establish beneficial uses and water quality objectives in their water quality control plans or basin plans. Together with an antidegradation policy, these beneficial uses and water quality objectives serve as water quality standards under the Clean Water Act. In Clean Water Act parlance, state beneficial uses are called "designated uses" and state water quality objectives are called "criteria." Throughout this Order, the relevant term is used depending on the statutory scheme.

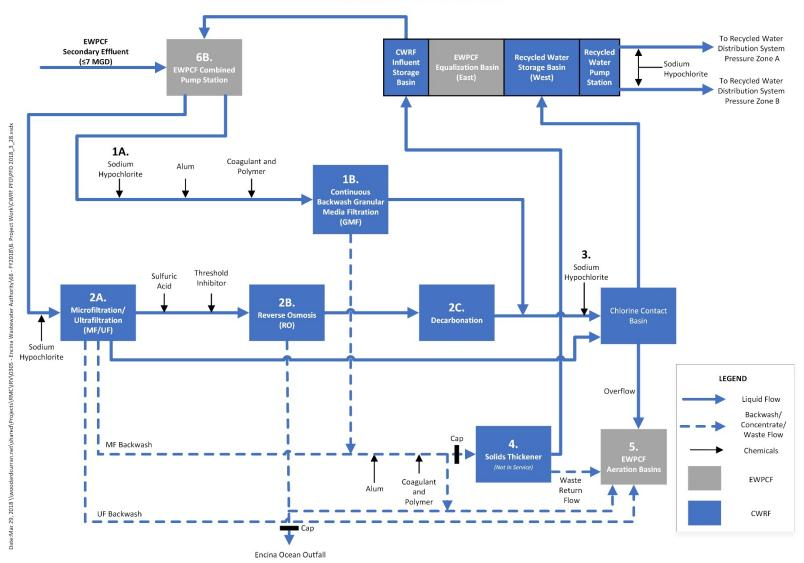
ATTACHMENT B - MAP



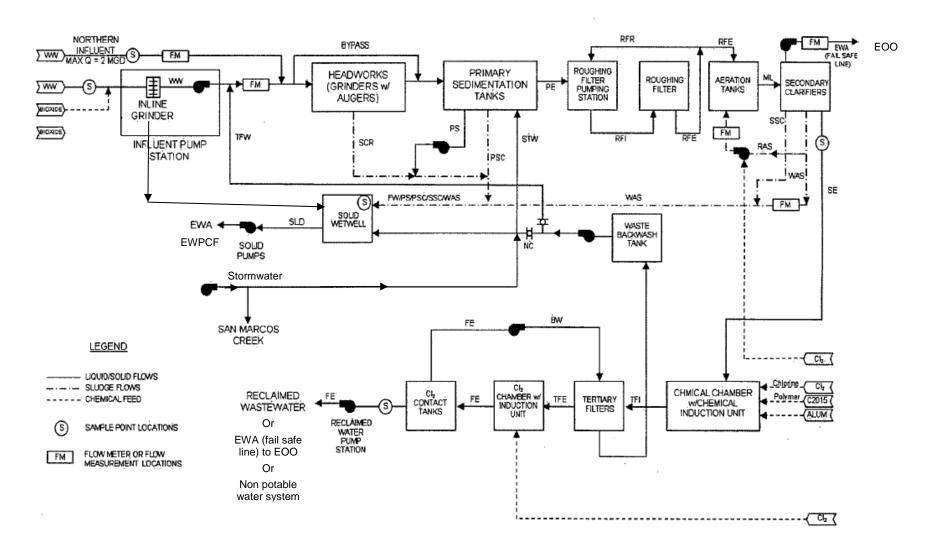
ATTACHMENT C - FLOW SCHEMATIC



Carlsbad Water Reclamation Facility Process Flow Schematic



Meadowlark Reclamation Plant Process Flow Schematic



ATTACHMENT D - STANDARD PROVISIONS

I. STANDARD PROVISIONS – PERMIT COMPLIANCE

A. Duty to Comply

- 1. The Discharger must comply with all of the terms, requirements, and conditions of this Order. Any noncompliance constitutes a violation of the Clean Water Act (CWA) and the California Water Code (Water Code) and is grounds for enforcement action; permit termination, revocation and reissuance, or modification; denial of a permit renewal application; or a combination thereof. (40 CFR sections 122.41(a); Water Code, sections 13261, 13263, 13265, 13268, 13000, 13001, 13304, 13350, 13385.)
- 2. The Discharger shall comply with effluent standards or prohibitions established under section 307(a) of the CWA for toxic pollutants within the time provided in the regulations that establish these standards or prohibitions, even if this Order has not yet been modified to incorporate the requirement. (40 CFR section 122.41(a)(1).)

B. Need to Halt or Reduce Activity Not a Defense

It shall not be a defense for a Discharger in an enforcement action that it would have been necessary to halt or reduce the permitted activity in order to maintain compliance with the conditions of this Order. (40 CFR section 122.41(c).)

C. Duty to Mitigate

The Discharger shall take all reasonable steps to minimize or prevent any discharge in violation of this Order that has a reasonable likelihood of adversely affecting human health or the environment. (40 CFR section 122.41(d).)

D. Proper Operation and Maintenance

The Discharger shall at all times properly operate and maintain all facilities and systems of treatment and control (and related appurtenances) which are installed or used by the Discharger to achieve compliance with the conditions of this Order. Proper operation and maintenance also includes adequate laboratory controls and appropriate quality assurance procedures. This provision requires the operation of backup or auxiliary facilities or similar systems that are installed by a Discharger only when necessary to achieve compliance with the conditions of this Order. (40 CFR section 122.41(e).)

E. Property Rights

- 1. This Order does not convey any property rights of any sort or any exclusive privileges. (40 CFR section 122.41(g).)
- 2. The issuance of this Order does not authorize any injury to persons or property or invasion of other private rights, or any infringement of State or local law or regulations. (40 CFR section 122.5(c).)

F. Inspection and Entry

The Discharger shall allow the San Diego Water Board, State Water Board, U.S. Environmental Protection Agency (USEPA), and/or their authorized representatives (including an authorized contractor acting as their representative), upon the presentation of credentials and other documents, as may be required by law, to (33 U.S.C. section 1318(a)(4)(b); 40 CFR section 122.41(i); Water Code, sections 13267, 13383):

- Enter upon the Discharger's premises where a regulated facility or activity is located or conducted, or where records are kept under the conditions of this Order (33 U.S.C. section 1318(a)(4)(b)(i); 40 CFR section 122.41(i)(1); Water Code, sections 13267, 13383);
- Have access to and copy, at reasonable times, any records that must be kept under the conditions of this Order (33 U.S.C. section 1318(a)(4)(b)(ii); 40 CFR section 122.41(i)(2); Water Code, sections 13267, 13383);
- 3. Inspect and photograph, at reasonable times, any facilities, equipment (including monitoring and control equipment), practices, or operations regulated or required under this Order (33 U.S.C. section 1318(a)(4)(b)(ii); 40 CFR section 122.41(i)(3); Water Code, sections 13267, 13383); and
- 4. Sample or monitor, at reasonable times, for the purposes of assuring Order compliance or as otherwise authorized by the CWA or the Water Code, any substances or parameters at any location. (33 U.S.C. section 1318(a)(4)(b); 40 CFR section 122.41(i)(4); Water Code, sections 13267, 13383.)

G. Bypass

- 1. Definitions
 - a. "Bypass" means the intentional diversion of waste streams from any portion of a treatment facility. (40 CFR section 122.41(m)(1)(i).)
 - b. "Severe property damage" means substantial physical damage to property, damage to the treatment facilities, which causes them to become inoperable, or substantial and permanent loss of natural resources that can reasonably be expected to occur in the absence of a bypass. Severe property damage does not mean economic loss caused by delays in production. (40 CFR section 122.41(m)(1)(ii).)
- Bypass not exceeding limitations. The Discharger may allow any bypass to occur which
 does not cause exceedances of effluent limitations, but only if it is for essential
 maintenance to assure efficient operation. These bypasses are not subject to the
 provisions listed in Standard Provisions Permit Compliance I.G.3, I.G.4, and I.G.5
 below. (40 CFR section 122.41(m)(2).)
- 3. Prohibition of bypass. Bypass is prohibited, and the San Diego Water Board may take enforcement action against a Discharger for bypass, unless (40 CFR section 122.41(m)(4)(i)):
 - a. Bypass was unavoidable to prevent loss of life, personal injury, or severe property damage (40 CFR section 122.41(m)(4)(i)(A));
 - b. There were no feasible alternatives to the bypass, such as the use of auxiliary treatment facilities, retention of untreated wastes, or maintenance during normal periods of equipment downtime. This condition is not satisfied if adequate back-up equipment should have been installed in the exercise of reasonable engineering judgment to prevent a bypass that occurred during normal periods of equipment downtime or preventive maintenance (40 CFR section 122.41(m)(4)(i)(B)); and
 - c. The Discharger submitted notice to the San Diego Water Board as required under Standard Provisions Permit Compliance I.G.5 below. (40 CFR section 122.41(m)(4)(i)(C).)

4. The San Diego Water Board may approve an anticipated bypass, after considering its adverse effects, if the San Diego Water Board determines that it will meet the three conditions listed in Standard Provisions – Permit Compliance I.G.3 above. (40 CFR section 122.41(m)(4)(ii).)

5. Notice

- a. Anticipated bypass. If the Discharger knows in advance of the need for a bypass, it shall submit prior notice, if possible at least 10 days before the date of the bypass. The notice shall be sent to the San Diego Water Board. (40 CFR section 122.41(m)(3)(i).)
- b. Unanticipated bypass. The Discharger shall submit a notice of an unanticipated bypass as required in Standard Provisions - Reporting V.E below (24-hour notice). The notice shall be sent to the San Diego Water Board. (40 CFR section 122.41(m)(3)(ii).)

H. Upset

Upset means an exceptional incident in which there is unintentional and temporary noncompliance with technology based permit effluent limitations because of factors beyond the reasonable control of the Discharger. An upset does not include noncompliance to the extent caused by operational error, improperly designed treatment facilities, inadequate treatment facilities, lack of preventive maintenance, or careless or improper operation. (40 CFR section 122.41(n)(1).)

- 1. Effect of an upset. An upset constitutes an affirmative defense to an action brought for noncompliance with such technology based permit effluent limitations if the requirements of Standard Provisions Permit Compliance I.H.2 below are met. No determination made during administrative review of claims that noncompliance was caused by upset, and before an action for noncompliance, is final administrative action subject to judicial review. (40 CFR section 122.41(n)(2).)
- Conditions necessary for a demonstration of upset. A Discharger who wishes to establish
 the affirmative defense of upset shall demonstrate, through properly signed,
 contemporaneous operating logs or other relevant evidence that (40 CFR
 section 122.41(n)(3)):
 - a. An upset occurred and that the Discharger can identify the cause(s) of the upset (40 CFR section 122.41(n)(3)(i));
 - b. The permitted facility was, at the time, being properly operated (40 CFR section 122.41(n)(3)(ii));
 - c. The Discharger submitted notice of the upset as required in Standard Provisions Reporting V.E.2.b below (24-hour notice) (40 CFR section 122.41(n)(3)(iii)); and
 - The Discharger complied with any remedial measures required under Standard Provisions – Permit Compliance I.C above. (40 CFR section 122.41(n)(3)(iv).)
- 3. Burden of proof. In any enforcement proceeding, the Discharger seeking to establish the occurrence of an upset has the burden of proof. (40 CFR section 122.41(n)(4).)

II. STANDARD PROVISIONS - PERMIT ACTION

A. General

This Order may be modified, revoked and reissued, or terminated for cause. The filing of a request by the Discharger for modification, revocation and reissuance, or termination, or a notification of planned changes or anticipated noncompliance does not stay any Order condition. (40 CFR section 122.41(f).)

B. Duty to Reapply

If the Discharger wishes to continue an activity regulated by this Order after the expiration date of this Order, the Discharger must apply for and obtain a new permit. (40 CFR section 122.41(b).)

C. Transfers

This Order is not transferable to any person except after notice to the San Diego Water Board. The San Diego Water Board may require modification or revocation and reissuance of this Order to change the name of the Discharger and incorporate such other requirements as may be necessary under the CWA and the Water Code. (40 CFR sections 122.41(I)(3), 122.61.)

III. STANDARD PROVISIONS - MONITORING

- **A.** Samples and measurements taken for the purpose of monitoring shall be representative of the monitored activity. (40 CFR section 122.41(j)(1).)
- **B.** Monitoring must be conducted according to test procedures approved under 40 CFR part 136 for the analyses of pollutants unless another method is required under 40 CFR chapter 1, subchapter N. Monitoring must be conducted according to sufficiently sensitive test methods approved under 40 CFR part 136 for the analysis of pollutants or pollutant parameters or as required under 40 CFR chapter 1, subchapter N. For the purposes of this paragraph, a method is sufficiently sensitive when:
 - 1. The method minimum level (ML) is at or below the level of the most stringent effluent limitation established in the permit for the measured pollutant or pollutant parameter, and either the method ML is at or below the level of the most stringent applicable water quality criterion for the measured pollutant or pollutant parameter or the method ML is above the applicable water quality criterion but the amount of the pollutant or pollutant parameter in the facility's discharge is high enough that the method detects and quantifies the level of the pollutant or pollutant parameter in the discharge; or
 - 2. The method has the lowest ML of the analytical methods approved under 40 CFR part 136 or required under 40 CFR chapter 1, subchapter N for the measured pollutant or pollutant parameter.

In the case of pollutants or pollutant parameters for which there are no approved methods under 40 CFR part 136 or otherwise required under 40 CFR chapter 1, subchapter N, monitoring must be conducted according to a test procedure specified in this Order for such pollutants or pollutant parameters. (40 CFR sections 122.21(e)(3),122.41(j)(4), 122.44(i)(1)(iv).)

IV. STANDARD PROVISIONS - RECORDS

A. The Discharger shall retain records of all monitoring information, including all calibration and maintenance records and all original strip chart recordings for continuous monitoring instrumentation, copies of all reports required by this Order, and records of all data used to

complete the application for this Order, for a period of at least three (3) years from the date of the sample, measurement, report or application. This period may be extended by request of the San Diego Water Board Executive Officer at any time. (40 CFR section 122.41(j)(2).)

- **B.** Records of monitoring information shall include:
 - 1. The date, exact place, and time of sampling or measurements (40 CFR section 122.41(j)(3)(i));
 - 2. The individual(s) who performed the sampling or measurements (40 CFR section 122.41(j)(3)(ii));
 - 3. The date(s) analyses were performed (40 CFR section 122.41(j)(3)(iii));
 - 4. The individual(s) who performed the analyses (40 CFR section 122.41(j)(3)(iv));
 - 5. The analytical techniques or methods used (40 CFR section 122.41(j)(3)(v)); and
 - 6. The results of such analyses. (40 CFR section 122.41(j)(3)(vi).)
- C. Claims of confidentiality for the following information will be denied (40 CFR section 122.7(b)):
 - 1. The name and address of any permit applicant or Discharger (40 CFR section 122.7(b)(1)); and
 - 2. Permit applications and attachments, permits and effluent data. (40 CFR section 122.7(b)(2).)

V. STANDARD PROVISIONS - REPORTING

A. Duty to Provide Information

The Discharger shall furnish to the San Diego Water Board, State Water Board, or USEPA within a reasonable time, any information which the San Diego Water Board, State Water Board, or USEPA may request to determine whether cause exists for modifying, revoking and reissuing, or terminating this Order or to determine compliance with this Order. Upon request, the Discharger shall also furnish to the San Diego Water Board, State Water Board, or USEPA copies of records required to be kept by this Order. (40 CFR section 122.41(h); Water Code, sections 13267, 13383.)

B. Signatory and Certification Requirements

- All applications, reports, or information submitted to the San Diego Water Board, State Water Board, and/or USEPA shall be signed and certified in accordance with Standard Provisions – Reporting V.B.2, V.B.3, V.B.4, V.B.5, and V.B.6 below. (40 CFR section 122.41(k).)
- 2. All permit applications shall be signed by either a principal executive officer or ranking elected official. For purposes of this provision, a principal executive officer of a federal agency includes: (i) the chief executive officer of the agency, or (ii) a senior executive officer having responsibility for the overall operations of a principal geographic unit of the agency (e.g., Regional Administrators of USEPA). (40 CFR section 122.22(a)(3).)
- 3. All reports required by this Order and other information requested by the San Diego Water Board, State Water Board, or USEPA shall be signed by a person described in Standard Provisions Reporting V.B.2 above, or by a duly authorized representative of that person. A person is a duly authorized representative only if:
 - The authorization is made in writing by a person described in Standard Provisions Reporting V.B.2 above (40 CFR section 122.22(b)(1));

- b. The authorization specifies either an individual or a position having responsibility for the overall operation of the regulated facility or activity such as the position of plant manager, operator of a well or a well field, superintendent, position of equivalent responsibility, or an individual or position having overall responsibility for environmental matters for the company. (A duly authorized representative may thus be either a named individual or any individual occupying a named position.) (40 CFR section 122.22(b)(2)); and
- c. The written authorization is submitted to the San Diego Water Board and State Water Board. (40 CFR section 122.22(b)(3).)
- 4. If an authorization under Standard Provisions Reporting V.B.3 above is no longer accurate because a different individual or position has responsibility for the overall operation of the facility, a new authorization satisfying the requirements of Standard Provisions Reporting V.B.3 above must be submitted to the San Diego Water Board and State Water Board prior to or together with any reports, information, or applications, to be signed by an authorized representative. (40 CFR section 122.22(c).)
- 5. Any person signing a document under Standard Provisions Reporting V.B.2 or V.B.3 above shall make the following certification:
 - "I certify under penalty of law that this document and all attachments were prepared under my direction or supervision in accordance with a system designed to assure that qualified personnel properly gather and evaluate the information submitted. Based on my inquiry of the person or persons who manage the system or those persons directly responsible for gathering the information, the information submitted is, to the best of my knowledge and belief, true, accurate, and complete. I am aware that there are significant penalties for submitting false information, including the possibility of fine and imprisonment for knowing violations." (40 CFR section 122.22(d).)
- 6. Any person providing the electronic signature for documents described in Standard Provisions V.B.1, V.B.2, or V.B.3 that are submitted electronically shall meet all relevant requirements of Standard Provisions Reporting V.B, and shall ensure that all relevant requirements of 40 CFR part 3 (Cross-Media Electronic Reporting) and 40 CFR part 127 (NPDES Electronic Reporting Requirements) are met for that submission. (40 C.F.R section 122.22(e).)

C. Monitoring Reports

- 1. Monitoring results shall be reported at the intervals specified in the Monitoring and Reporting Program (Attachment E) in this Order. (40 CFR section 122.41(l)(4).)
- 2. Monitoring results must be reported on a Discharge Monitoring Report (DMR) form or forms provided or specified by the San Diego Water Board or State Water Board. As of December 21, 2016, all reports and forms must be submitted electronically to the initial recipient defined in Standard Provisions Reporting V.J and comply with 40 CFR part 3, 40 CFR section 122.22, and 40 CFR part 127. (40 CFR section 122.41(I)(4)(i).)
- 3. If the Discharger monitors any pollutant more frequently than required by this Order using test procedures approved under 40 CFR part 136, or another method required for an industry-specific waste stream under 40 CFR chapter 1, subchapter N, the results of such monitoring shall be included in the calculation and reporting of the data submitted in the DMR or reporting form specified by the San Diego Water Board or State Water Board. (40 CFR section 122.41(I)(4)(ii).)

4. Calculations for all limitations, which require averaging of measurements, shall utilize an arithmetic mean unless otherwise specified in this Order. (40 CFR section 122.41(I)(4)(iii).)

D. Compliance Schedules

Reports of compliance or noncompliance with, or any progress reports on, interim and final requirements contained in any compliance schedule of this Order, shall be submitted no later than 14 days following each schedule date. (40 CFR section 122.41(I)(5).)

E. Twenty-Four Hour Reporting

1. The Discharger shall report any noncompliance which may endanger health or the environment. Any information shall be provided orally within 24 hours from the time the Discharger becomes aware of the circumstances. A report shall also be provided within five (5) days of the time the Discharger becomes aware of the circumstances. The report shall contain a description of the noncompliance and its cause; the period of noncompliance, including exact dates and times, and if the noncompliance has not been corrected, the anticipated time it is expected to continue; and steps taken or planned to reduce, eliminate, and prevent reoccurrence of the noncompliance.

For noncompliance events related to combined sewer overflows, sanitary sewer overflows, or bypass events, these reports must include the data described above (with the exception of time of discovery) as well as the type of event (i.e., combined sewer overflow, sanitary sewer overflow, or bypass event), type of overflow structure (e.g., manhole, combined sewer overflow outfall), discharge volume untreated by the treatment works treating domestic sewage, types of human health and environmental impacts of the event, and whether the noncompliance was related to wet weather.

As of December 21, 2020, all reports related to combined sewer overflows, sanitary sewer overflows, or bypass events <**Optional language (see instructions at I.G.5):** must be submitted to the San Diego Water Board and> must be submitted electronically to the initial recipient defined in Standard Provisions – Reporting V.J. The reports shall comply with 40 CFR part 3, 40 CFR section 122.22, and 40 CFR part 127. The San Diego Water Board may also require the Discharger to electronically submit reports not related to combined sewer overflows, sanitary sewer overflows, or bypass events under this section. (40 CFR section 122.41(I)(6)(i).)

- 2. The following shall be included as information that must be reported within 24 hours:
 - Any unanticipated bypass that exceeds any effluent limitation in this Order. (40 CFR section 122.41(I)(6)(ii)(A).)
 - b. Any upset that exceeds any effluent limitation in this Order. (40 CFR section 122.41(I)(6)(ii)(B).)
- 3. The San Diego Water Board may waive the above required written report on a case-by-case basis if an oral report has been received within 24 hours. (40 CFR section 122.41(I)(6)(ii)(B).)

F. Planned Changes

The Discharger shall give notice to the San Diego Water Board as soon as possible of any planned physical alterations or additions to the permitted facility. Notice is required under this provision only when (40 CFR section 122.41(I)(1)):

- The alteration or addition to a permitted facility may meet one of the criteria for determining whether a facility is a new source in section 122.29(b) (40 CFR section 122.41(I)(1)(i)); or
- 2. The alteration or addition could significantly change the nature or increase the quantity of pollutants discharged. This notification applies to pollutants that are not subject to effluent limitations in this Order. (40 CFR section 122.41(I)(1)(ii).)

The alteration or addition could significantly change the nature or increase the quantity of pollutants discharged. This notification applies to pollutants that are subject neither to effluent limitations in this Order nor to notification requirements under section 122.42(a)(1) (see Additional Provisions—Notification Levels VII.A.1). (40 CFR section 122.41(I)(1)(ii).)

G. Anticipated Noncompliance

The Discharger shall give advance notice to the San Diego Water Board of any planned changes in the permitted facility or activity that may result in noncompliance with this Order's requirements. (40 CFR section 122.41(I)(2).)

H. Other Noncompliance

The Discharger shall report all instances of noncompliance not reported under Standard Provisions – Reporting V.C, V.D, and V.E above at the time monitoring reports are submitted. The reports shall contain the information listed in Standard Provision – Reporting V.E above. For noncompliance events related to combined sewer overflows, sanitary sewer overflows, or bypass events, these reports shall contain the information described in Standard Provision – Reporting V.E and the applicable required data in appendix A to 40 CFR part 127. The San Diego Water Board may also require the Discharger to electronically submit reports not related to combined sewer overflows, sanitary sewer overflows, or bypass events under this section. (40 CFR section 122.41(I)(7).)

I. Other Information

When the Discharger becomes aware that it failed to submit any relevant facts in a permit application, or submitted incorrect information in a permit application or in any report to the San Diego Water Board, State Water Board, or USEPA, the Discharger shall promptly submit such facts or information. (40 CFR section 122.41(I)(8).)

J. Initial Recipient for Electronic Reporting Data

The owner, operator, or the duly authorized representative is required to electronically submit NPDES information specified in appendix A to 40 CFR part 127 to the initial recipient defined in 40 CFR section 127.2(b). USEPA will identify and publish the list of initial recipients on its website and in the Federal Register, by State and by NPDES data group [see 40 CFR section 127.2(c)]. USEPA will update and maintain this listing. (40 CFR section 122.41(I)(9).)

VI. STANDARD PROVISIONS – ENFORCEMENT

The San Diego Water Board is authorized to enforce the terms of this permit under several provisions of the Water Code, including, but not limited to, sections 13268, 13385, 13386, and 13387.

VII. ADDITIONAL PROVISIONS - NOTIFICATION LEVELS

Publicly-Owned Treatment Works (POTWs) - All POTWs shall provide adequate notice to the San Diego Water Board of the following (40 CFR section 122.42(b)):

- **A.** Any new introduction of pollutants into the POTW from an indirect discharger that would be subject to sections 301 or 306 of the CWA if it were directly discharging those pollutants (40 CFR section 122.42(b)(1)); and
- **B.** Any substantial change in the volume or character of pollutants being introduced into that POTW by a source introducing pollutants into the POTW at the time of adoption of this Order. (40 CFR section 122.42(b)(2).)
- **C.** Adequate notice shall include information on the quality and quantity of effluent introduced into the POTW as well as any anticipated impact of the change on the quantity or quality of effluent to be discharged from the POTW. (40 CFR section 122.42(b)(3).)

ATTACHMENT E - MONITORING AND REPORTING PROGRAM

CONTENTS

l.	General Monitoring Provisions	E-3
II.	Monitoring Locations	E-4
III.	Core Monitoring Requirements	E-5
IV.	Receiving Water Monitoring Requirements	E-15
	A. Surf Zone Water Quality Monitoring Requirements	E-16
	B. Near Shore and Offshore Water Quality Monitoring Requirements	E-17
	C. Benthic Monitoring Requirements	
	D. Fish and Macroinvertebrates Monitoring Requirements	E-22
	E. Receiving Water Status and Trends	
V.	Regional Monitoring Requirements	
	A. Kelp Bed Canopy Monitoring Requirements	E-27
	B. Southern California Bight Monitoring Program Participation Requirements	E-28
VI.	Special Studies Requirements	
	A. Climate Change Action Plan	E-29
	B. Plume Tracking Study	E-29
VII.	Reporting Requirements	E-31
	A. General Monitoring and Reporting Requirements	E-31
	B. Self-Monitoring Reports (SMRs)	E-31
	C. Discharge Monitoring Reports (DMRs)	E-34
	D. Other Reports	E-34
	TARLES	
	TABLES	
Tab	le E-1. Monitoring Station Locations	E-4
	le E-2. Influent Monitoring (Monitoring Location INF-001) ¹	
	le E-3. Effluent Monitoring (Monitoring Locations M-001 and M-002) ¹	
	le E-4. Effluent Monitoring (Monitoring Location M-004) ¹	
	le E-5. Effluent Monitoring (Monitoring Location M-005) ¹	
	le E-6. Surf Zone Water Quality Monitoring ¹	
	le E-7. Near Shore and Offshore Water Quality Monitoring Requirements ¹	
	le E-8. List of Parameters to Characterize Sediment Contamination Exposure and Effect ¹	
	le E-9. List of Parameters to Characterize Fish Tissue ¹	
	le E-10. Monitoring Periods and Reporting Schedule	
Tab	le E-11. Other Reports	E-34

ATTACHMENT E – MONITORING AND REPORTING PROGRAM (MRP)

Section 308 of the federal Clean Water Act (CWA) and sections 122.41(h), (j)-(l), 122.44(i), and 122.48 of title 40 of the Code of Federal Regulations (40 CFR) require that all National Pollutant Discharge Elimination System (NPDES) permits specify monitoring and reporting requirements. California Water Code (Water Code) sections 13267 and 13383 also authorize the California Regional Water Quality Control Board, San Diego Region (San Diego Water Board) to establish monitoring, inspection, entry, reporting, and recordkeeping requirements. Pursuant to this authority, this MRP establishes conditions for the Encina Wastewater Authority (Discharger) to conduct routine or episodic self-monitoring of the discharges regulated under this Order at specified effluent, and receiving water monitoring locations. The MRP requires the Discharger to report the results to the San Diego Water Board with information necessary to evaluate discharge characteristics and compliance status.

The purpose of the MRP is to determine and ensure compliance with effluent limitations and other requirements established in this Order, assess treatment efficiency, characterize effluents, and characterize the receiving water and the effects of the discharge on the receiving water. The MRP also specifies requirements concerning the proper use, maintenance, and installation of monitoring equipment and methods, and the monitoring type intervals and frequency necessary to yield data that are representative of the activities and discharges regulated under this Order.

Each monitoring section contains an introductory paragraph summarizing why the monitoring is needed and the key management questions the monitoring is designed to answer. In developing the list of key management questions the San Diego Water Board considered four basic types of information for each question:

- (1) Management Information Need Why does the San Diego Water Board need to know the answer?
- (2) Monitoring Criteria What monitoring will be conducted for deriving an answer to the question?
- (3) Expected Product How should the answer be expressed and reported?
- (4) Possible Management Actions What actions will be potentially influenced by the answer?

The framework for this monitoring program has three components that comprise a range of spatial and temporal scales: 1. core monitoring, 2. regional monitoring, and 3. special studies.

- Core monitoring consists of the basic site-specific monitoring necessary to measure compliance
 with individual effluent limits and/or impacts to receiving water quality. Core monitoring is
 typically conducted in the immediate vicinity of the discharge by examining local scale spatial
 effects.
- 2. Regional monitoring provides information necessary to make assessments over large areas and serves to evaluate cumulative effects of all anthropogenic inputs. Regional monitoring data also assists in the interpretation of core monitoring studies. In the event that a regional monitoring effort takes place during the permit cycle in which the MRP does not specifically address regional monitoring, the San Diego Water Board may allow relief from aspects of core monitoring components in order to encourage participation pursuant to section V of this MRP.
- 3. Special studies are directed monitoring efforts designed in response to specific management or research questions identified through either core or regional monitoring programs. Often they are used to help understand core or regional monitoring results, where a specific environmental process is not well understood, or to address unique issues of local importance.

I. General Monitoring Provisions

- A. Samples and measurements taken as required herein shall be representative of the volume and nature of the monitoring discharge. All samples shall be taken at the monitoring points specified in section II, Table E-1 and, unless otherwise specified, before the monitored flow joins or is diluted by any other waste stream, body of water, or substance. Monitoring points shall not be changed without notification to and the approval of the San Diego Water Board.
- **B.** Appropriate flow measurement devices and methods consistent with accepted scientific practices shall be selected and used to ensure the accuracy and reliability of measurements of the volume of monitored discharges. The devices shall be installed, calibrated and maintained to ensure that the accuracy of the measurement is consistent with the accepted capability of that type of device. Devices selected shall be capable of measuring flows with a maximum deviation of less than ±5 percent from true discharge rates throughout the range of expected discharge volumes.
- C. Monitoring must be conducted according to U.S. Environmental Protection Agency (USEPA) test procedures approved at 40 CFR part 136, Guidelines Establishing Test Procedures for the Analysis of Pollutants Under the CWA as amended, or unless other test procedures are specified in this Order and attachments thereof or otherwise specified by the San Diego Water Board.
- D. All analyses shall be performed in a laboratory certified to perform such analyses by the State Water Resource Control Board's (State Water Board's) Division of Drinking Water (DDW) or a laboratory approved by the San Diego Water Board. The laboratory must be accredited under the DDW Environmental Laboratory Accreditation Program (ELAP) to ensure the quality of analytical data used for regulatory purposes to meet the requirements of this Order. Additional information on ELAP can be accessed at http://www.waterboards.ca.gov/drinking_water/certlic/labs/index.shtml.
- **E.** Records of monitoring information shall include information required under Standard Provision, Attachment D, section IV.
- **F.** All monitoring instruments and devices used by the Discharger to fulfill the prescribed monitoring program shall be properly maintained and calibrated as necessary to ensure their continued accuracy. All flow measurement devices shall be calibrated at least once per year, or more frequently, to ensure continued accuracy of the devices (i.e., no more than 12 months between calibrations for the flow measurement devises).
- **G.** The Discharger shall have, and implement, an acceptable written quality assurance (QA) plan for laboratory analyses. Duplicate chemical analyses must be conducted on a minimum of 10 percent of the samples or at least one sample per month, whichever is greater. A similar frequency shall be maintained for analyzing spiked samples. The Discharger should have a success rate equal or greater than 80 percent.
- H. When requested by USEPA or the San Diego Water Board, the Discharger will participate in the NPDES Discharge Monitoring Report QA (DMR-QA) performance study. If the DMR-QA is not requested, the Discharger shall submit the most recent Water Pollution Performance Evaluation Study. The Discharger shall ensure that the results of the DMR-QA Study or the most recent Water Pollution Performance Evaluation Study are submitted annually by December 31 to the State Water Resources Control Board at the following address:

State Water Resources Control Board Quality Assurance Program Officer Office of Information Management and Analysis State Water Resources Control Board 1001 I Street, Sacramento, CA 95814

I. Analysis for toxic pollutants, including chronic toxicity, with effluent limitations or performance goals based on water quality objectives and criteria of the Water Quality Control Plan for the San Diego Basin (Basin Plan) and the Water Quality Control Plan for Ocean Waters of California, California Ocean Plan (Ocean Plan) shall be conducted in accordance with procedures described in the Ocean Plan and restated in this MRP.

II. MONITORING LOCATIONS

The Discharger shall establish the following monitoring locations to demonstrate compliance with the effluent limitations, discharge specifications, and other requirements in this Order:

Table E-1. Monitoring Station Locations

Table E-1. Monitoring Station Locations				
Discharge Point Name	Monitoring Location Name	Monitoring Location Description ¹		
	INF-001	At a location where all influent flows to the Encina Water Pollution Control Facility (EWPCF) are accounted for in monitoring events; upstream of any inplant return flows; and where representative samples of influent can be collected.		
	INF-002	At a location where all influent flows to the Meadowlark Water Reclamation Plant (MWRP) are accounted for in monitoring events; upstream of any inplant return flows; and where representative samples of influent can be collected.		
	M-001	Downstream of any in-plant return flows at the EWPCF where representative samples of effluent treated solely at the EWPCF can be collected, prior to commingling with other discharges contributing to the Encina Ocean Outfall (EOO).		
	M-002	Downstream of any in-plant return flows at the MWRP where representative samples of effluent treated solely at the MWRP can be collected, prior to commingling with other discharges contributing to the EOO.		
001	M-004	At a location where representative samples of commingled effluent from the EWPCF, the MWRP, and the Carlsbad Water Reclamation Facility (CWRF) can be collected.		
	M-005	At a location where representative samples of brine from the CWRF can be collected, prior to commingling with other discharges contributing to the EOO.		
		SURF ZONE STATIONS		
	S1	Surf zone, 6,500 feet south of the outfall (approximately: 33°06'02"N 117°19'09"W).		
	S2	Surf zone, 2,500 feet south of the outfall (approximately: 33°06'22"N 117°19'17"W).		
	S3	Surf zone; at the outfall (approximately: 33°06'56"N 117°19'31"W).		
	S4	Surf zone, 3,000 feet north of the outfall (approximately: 33°07'09"N 117°19'37"W).		
	S5	Surf zone, 5,500 feet north of the outfall (approximately: 32°07'42"N 117°20'01"W).		
		NEAR SHORE STATIONS		
	K1	Downcoast of the outfall, at the contemporary offshore edge of the kelp bed (kelp station; approximately: 33°06'14.8"N 117°19'37.3"W).		
	K2	Upcoast of the outfall, at the contemporary offshore edge of the kelp bed (kelp station; approximately: 33° 07'22.5"N 117°20'18.8"W).		
	N2a	Directly offshore from S2, at the 30-foot contour depth, mean lower low water (MLLW) (approximately: 33°06'28"N 117°19'37"W).		

 N3	Directly offshore from S3, at the 30-foot depth contour, MLLW (approximately: 33°06'48"N 117°19'49"W).
 N4	Directly offshore from S4, at the 30-foot depth contour, MLLW (approximately: 33° 07'11"N 117°20'02"W).
	OFFSHORE STATIONS
	At a distance of 150 feet downcoast from the diffuser midpoint,
 Z1	and at the 150-foot depth (MLLW) contour
	(ZID-boundary station; approximately: 33°06′33"N 117°20′47"W).
	At a distance of 150 feet upcoast from the diffuser midpoint,
 Z2	and at the 150-foot depth (MLLW) contour
	(ZID-boundary stations; approximately: 33°06'36"N 117°20'48"W).
	At a distance of 1,000 feet downcoast from the outfall,
 G1	and at the 150-feet depth (MLLW) contour
	(Gradient station; approximately: 33° 06'25"N 117°20'44"W).
	At a distance of 1,000 feet upcoast from the outfall,
 G2	and at the 150-foot depth (MLLW) contour
	(Gradient station; approximately: 33° 06'44"N 117°20'51"W).
	Approximately 2.0 miles downcoast from the outfall,
 R1	and at the 150-foot depth (MLLW) contour
	(Reference station; approximately: 33° 04'42"N 117°20'01"W).
	BIOLOGICAL TRANSECTS
 T1	Begin trawl slightly upcoast of station R1, first trawl to be away from station heading upcoast along the 150-foot depth (MLLW) contour.
 T2	Begin trawl slightly downcoast of station G1, first trawl to be away from station heading downcoast along the 150-foot depth (MLLW) contour.
 Т3	Begin trawl slightly upcoast of station G2, first trawl to be away from station heading upcoast along the 150-foot depth (MLLW) contour.
	Begin trawl slightly downcoast of historical station R2
 T4	(i.e., 2.3 miles upcoast from the outfall), first trawl to be away from station
	heading downcoast along the 150-foot depth (MLLW) contour.
	RIG FISHING STATIONS
 RF1	At a distance 5,000 feet downcoast of station K1
131 1	(approximately: 33°05'28"N 117°19'32"W)
 RF2	At the outfall diffuser midpoint
111 2	(approximately: 33°06'33"N 117°20'47"W)
 RF3	At a distance 3,000 feet upcoast of station K2 (approximately: 33°07'48"N 117°20'34"W)

The North latitude and West longitude information in Table E-1 are approximate for administrative purposes.

III. Core Monitoring Requirements

A. Influent Monitoring Requirements

Influent monitoring is the collection and analysis of samples or measurements of wastewater prior to the treatment processes. Influent monitoring of a wastewater stream prior to entering the treatment plant is necessary to address the following question:

(1) Are the Facilities complying with permit conditions including, but not limited to, carbonaceous biochemical oxygen demand (5-day @ 20 degrees Celsius (°C)) (CBOD₅) and total suspended solids (TSS) percent removal limitations?

The Discharger shall monitor the influent at Monitoring Location INF-001 and INF-002 as follows:

Table E-2. Influent Monitoring (Monitoring Location INF-001)¹

Parameter	Units	Sample Type	Minimum Sampling Frequency	Required Analytical Test Method
Flow	million gallons per day (MGD)	Recorder/Totalizer	Continuous	
CBOD ₅	milligram per liter (mg/L)	24-hr Composite	1/Week	2
TSS	mg/L	24-hr Composite	1/Week	2

¹ See Attachment A for definitions of abbreviations and a glossary of common terms used in this Order.

B. Effluent Monitoring Requirements

Effluent monitoring is the collection and analysis of samples or measurements of effluents, after all treatment processes, to determine and quantify contaminants and to demonstrate compliance with applicable effluent limitations, standards, and other requirements of this Order.

Effluent monitoring is necessary to address the following questions:

- (1) Does the effluent comply with permit effluent limitations, performance goals, and other requirements of this Order, thereby ensuring that water quality standards are achieved in the receiving water?
- (2) What is the mass of constituents that are discharged daily, monthly, or annually?
- (3) Is the effluent concentration or mass changing over time?
- (4) Are the EWPCF, the MWRP, and the CWRF being properly operated and maintained to ensure compliance with the conditions of this Order?
- 1. The Discharger shall monitor the effluent at Monitoring Locations M-001 and M-002 as follows:

Table E-3. Effluent Monitoring (Monitoring Locations M-001 and M-002)¹

Parameter	Units	Sample Type Minimum Sampling Frequency		Required Analytical Test Method
Flow	MGD	Recorder/Totalizer	Continuous	
CBOD ₅	mg/L	24-hr Composite ²	1/Day ^{3,4}	5
Biochemical Oxygen Demand (5-day @ °C) (BOD ₅)	mg/L	24-hr Composite ²	1/Month ³	5
TSS	mg/L	24-hr Composite2	1/Day ^{3,4}	5
Oil and Grease	mg/L	Grab	1/Month ^{3,6}	5
Settleable Solids	milliliter per liter (ml/L)	Grab	1/Week ⁶	5
Turbidity	nephelometric turbidity unit (NTU)	24-hr Composite ²	1/Week ⁶	5

² As required under 40 CFR part 136.

Parameter Units		Sample Type	Minimum Sampling Frequency	Required Analytical Test Method
рН	standard units	Grab	1/Day ³	4

- ¹ See Attachment A for definitions of abbreviations and a glossary of common terms used in this Order.
- If the discharge is intermittent, the 24-hr composite may be composed of samples taken from less than a 24-hr period. If 24-hr composite is not possible (e.g., a 24-hr composite would not yield sufficient volume to preform analytical testing), the Discharger may take a grab in lieu of the 24-hr composite.
- ³ The Discharger shall calculate and report the mass emission rate (MER) of the constituent for each sample taken. The MER shall be calculated in accordance with section VII.I.4 of this Order.
- ⁴ Applies 5 days per week except 7 days per week for at least 1 week during July or August of each year.
- ⁵ As required under 40 CFR part 136.
- ⁶ The minimum frequency of monitoring for this constituent is automatically increased to twice the minimum frequency specified, if any analysis for this constituent yields a result higher than the applicable effluent limitation or performance goal specified in this Order. The increased minimum frequency of monitoring shall remain in effect until the results of a minimum of four consecutive analyses for this constituent are below all applicable effluent limitations or performance goals specified in this Order.
 - 2. The Discharger shall monitor the effluent at Monitoring Location M-004 (Discharge Point No. 001) as follows:

Table E-4. Effluent Monitoring (Monitoring Location M-004)¹

Parameter	Units	Sample Type	Minimum Sampling Frequency	Required Analytical Test Method
Flow	MGD	Recorder/Totalizer	Continuous	
Temperature	Degrees Fahrenheit (°F)	Grab	1/Week	2
Dissolved Oxygen	mg/L	Grab	1/Week	2
Total Dissolved Solids	mg/L	24-hr Composite	1/Month	2
Total Coliform	units/100 ml	Grab	1/Quarter	2
Fecal Coliform	units/100 ml	Grab	1/Quarter	2
Enterococcus	units/100 ml	Grab	1/Quarter	2
PARAMETE	RS FOR PROTECT	ION OF MARINE AQI	JATIC LIFE	
Arsenic, Total Recoverable	microgram per liter (µg/L)	24-hr Composite	2/Year ^{3,4}	2
Cadmium, Total Recoverable	μg/L	24-hr Composite	2/Year ^{3,4}	2
Chromium (VI), Total Recoverable⁵	μg/L	24-hr Composite	2/Year ^{3,4}	2
Copper, Total Recoverable	μg/L	24-hr Composite	2/Year ^{3,4}	2
Lead, Total Recoverable	μg/L	24-hr Composite	2/Year ^{3,4}	2
Mercury, Total Recoverable	μg/L	24-hr Composite	2/Year ^{3,4}	2
Nickel, Total Recoverable	μg/L	24-hr Composite	2/Year ^{3,4}	2
Selenium, Total Recoverable	μg/L	24-hr Composite	2/Year ^{3,4}	2
Silver, Total Recoverable	μg/L	24-hr Composite	2/Year ^{3,4}	2
Zinc, Total Recoverable	μg/L	24-hr Composite	2/Year ^{3,4}	2
Cyanide, Total	μg/L	24-hr Composite	2/Year ^{3,4}	2,6
Chlorine, Total Residual	μg/L	Grab	1/Day ^{2,7}	2
Ammonia Nitrogen, Total (as N)	mg/L	24-hr Composite	1/Month ^{2,3}	2

Parameter	Units	Sample Type	Minimum Sampling Frequency	Required Analytical Test Method	
Chronic Toxicity	"Pass"/"Fail" (Test of Significant Toxicity) ⁸	24-hr Composite	1/Month	9	
Phenolic Compounds (nonchlorinated) ¹	μg/L	24-hr Composite	2/Year ^{3,4}	2	
Phenolic Compounds (chlorinated) ¹	μg/L	24-hr Composite	2/Year ^{3,4}	2	
Endosulfan ¹	μg/L	24-hr Composite	2/Year ^{3,4}	2	
Endrin	μg/L	24-hr Composite	2/Year ^{3,4}	2	
HCH ¹	μg/L	24-hr Composite	2/Year ^{3,4}	2	
Radioactivity	picocuries per liter (pCi/L)	24-hr Composite	2/Year ^{3,4}	2	
PARAMETERS FOR		HUMAN HEALTH - N	ONCARCINOGE	NS	
Acrolein	μg/L	Grab	2/Year ^{2,3}	2	
Antimony, Total Recoverable	μg/L	24-hr Composite	2/Year ^{2,3}	2	
Bis (2-chloroethoxy) Methane	μg/L	24-hr Composite	2/Year ^{2,3}	2	
Bis (2-chloroisopropyl) Ether	μg/L	24-hr Composite	2/Year ^{2,3}	2	
Chlorobenzene	μg/L	Grab	2/Year ^{2,3}	2	
Chromium (III), Total Recoverable ⁵	μg/L	24-hr Composite	2/Year ^{2,3}	2	
Di-n-butyl Phthalate	μg/L	24-hr Composite	2/Year ^{2,3}	2	
Dichlorobenzenes ¹	μg/L	Grab	2/Year ^{2,3}	2	
Diethyl Phthalate	μg/L	24-hr Composite	2/Year ^{2,3}	2	
Dimethyl Phthalate	μg/L	24-hr Composite	2/Year ^{2,3}	2	
4,6-dinitro-2-methylphenol	μg/L	24-hr Composite	2/Year ^{2,3}	2	
2,4-dinitrophenol	μg/L	24-hr Composite	2/Year ^{2,3}	2	
Ethylbenzene	μg/L	Grab	2/Year ^{2,3}	2	
Fluoranthene	μg/L	24-hr Composite	2/Year ^{2,3}	2	
Hexachlorocyclopentadiene	μg/L	24-hr Composite	2/Year ^{2,3}	2	
Nitrobenzene	μg/L	24-hr Composite	2/Year ^{2,3}	2	
Thallium, Total Recoverable	μg/L	24-hr Composite	2/Year ^{2,3}	2	
Toluene	μg/L	Grab	2/Year ^{2,3}	2	
Tributyltin	μg/L	24-hr Composite	2/Year ^{2,3}	2	
1,1,1-trichloroethane	μg/L	Grab	2/Year ^{2,3}	2	
PARAMETERS FOR PROTECTION OF HUMAN HEALTH – CARCINOGENS					
Acrylonitrile	μg/L	Grab	2/Year ^{2,3}	2	
Aldrin	μg/L	24-hr Composite	2/Year ^{2,3}	2	
Benzene	μg/L	Grab	2/Year ^{2,3}	2	
Benzidine	μg/L	24-hr Composite	2/Year ^{2,3}	2	
Beryllium, Total Recoverable	μg/L	24-hr composite	2/Year ^{2,3}	2	
Bis (2-chloroethyl) Ether	μg/L	24-hr Composite	2/Year ^{2,3}	2	
Bis (2-ethlyhexyl) Phthalate	μg/L	24-hr Composite	2/Year ^{2,3}	2	
Carbon Tetrachloride	μg/L	Grab	2/Year ^{2,3}	2	

Parameter	Units	Sample Type	Minimum Sampling Frequency	Required Analytical Test Method
Chlordane ¹	μg/L	24-hr Composite	2/Year ^{2,3}	2
Chlorodibromomethane	μg/L	Grab	2/Year ^{2,3}	2
Chloroform	μg/L	Grab	2/Year ^{2,3}	2
Dichlorodiphenyltrichloroethane (DDT) ¹	μg/L	24-hr Composite	2/Year ^{2,3}	2
1,4-dichlorobenzene	μg/L	Grab	2/Year ^{2,3}	2
3,3'-dichlorobenzidine	μg/L	24-hr Composite	2/Year ^{2,3}	2
1,2-dichloroethane	μg/L	Grab	2/Year ^{2,3}	2
1,1-dichloroethylene	μg/L	Grab	2/Year ^{2,3}	2
Dichlorobromomethane	μg/L	Grab	2/Year ^{2,3}	2
Dichloromethane	μg/L	Grab	2/Year ^{2,3}	2
1,3-dichloropropene	μg/L	Grab	2/Year ^{2,3}	2
Dieldrin	μg/L	24-hr Composite	2/Year ^{2,3}	2
2,4-dinitrotoluene	μg/L	24-hr Composite	2/Year ^{2,3}	2
1,2-diphenylhydrazine	μg/L	24-hr Composite	2/Year ^{2,3}	2
Halomethanes ¹	μg/L	Grab	2/Year ^{2,3}	2
Heptachlor	μg/L	24-hr Composite	2/Year ^{2,3}	2
Heptachlor Epoxide	μg/L	24-hr Composite	2/Year ^{2,3}	2
Hexachlorobenzene	μg/L	24-hr Composite	2/Year ^{2,3}	2
Hexachlorobutadiene	μg/L	24-hr Composite	2/Year ^{2,3}	2
Hexachloroethane	μg/L	24-hr Composite	2/Year ^{2,3}	2
Isophorone	μg/L	24-hr Composite	2/Year ^{2,3}	2
N-nitrosodimethylamine	μg/L	24-hr Composite	2/Year ^{2,3}	2
N-nitrosodi-N-propylamine	μg/L	24-hr Composite	2/Year ^{2,3}	2
N-nitrosodiphenylamine	μg/L	24-hr Composite	2/Year ^{2,3}	2
Polynuclear Aromatic Hydrocarbons (PAHs) ¹	μg/L	24-hr Composite	2/Year ^{2,3}	2
Polychlorinated Biphenyls (PCBs) ¹	μg/L	24-hr Composite	2/Year ^{2,3}	2
TCDD equivalents ¹	μg/L	24-hr Composite	2/Year ^{2,3}	2
1,1,2,2-tetrachloroethane	μg/L	Grab	2/Year ^{2,3}	2
Tetrachloroethylene	μg/L	Grab	2/Year ^{2,3}	2
Toxaphene	μg/L	24-hr Composite	2/Year ^{2,3}	2
Trichloroethylene	μg/L	Grab	2/Year ^{2,3}	2
1,1,2-trichloroethane	μg/L	Grab	2/Year ^{2,3}	2
2,4,6-trichlorophenol	μg/L	24-hr Composite	2/Year ^{2,3}	2
Vinyl Chloride	μg/L	Grab	2/Year ^{2,3}	2

¹ See Attachment A for definitions of abbreviations and a glossary of common terms used in this Order.

² As required under 40 CFR part 136.

³ The Discharger shall calculate and report the MER of the constituent for each sample taken. The MER shall be calculated in accordance with section VII.I.4 of this Order.

⁴ The minimum frequency of monitoring for this constituent is automatically increased to twice the minimum frequency specified, if any analysis for this constituent yields a result higher than the applicable effluent limitation or performance goal specified in this Order. The increased minimum frequency of monitoring shall remain in effect until the results of a

minimum of four consecutive analyses for this constituent are below all applicable effluent limitations or performance goals specified in this Order.

- ⁵ The Discharger may, at their option, meet this performance goal as a total chromium performance goal and monitor for total recoverable chromium in lieu of total recoverable chromium (III) or total recoverable chromium (VI).
- ⁶ If a Discharger can demonstrate to the satisfaction of the San Diego Water Board (subject to USEPA approval) that an analytical method is available to reliably distinguish between strongly and weakly complexed cyanide, performance goals may be evaluated with the combined measurement of free cyanide, simple alkali metals cyanides, and weakly complexed organometallic cyanide complexes. In order for the analytical method to be acceptable, the recovery of free cyanide from metal complexes must be comparable to that achieved by the approved method in 40 CFR part 136, as revised May 14, 1999.
- Monitoring of total chlorine residual is not required on days when none of the treatment units that are subject to this Order use chlorine for disinfection. If only one sample is collected for total chlorine residual analysis on a particular day, that sample must be collected at the time when the concentration of total chlorine residual in the discharge would be expected to be greatest. The times of chlorine discharges on the days that samples are collected, and the time at which samples are collected, shall be reported.
- 8 For compliance determination, chronic toxicity results shall be reported as "Pass" or "Fail." For monitoring purpose only, chronic toxicity results shall also include "Percent Effect."
- ⁹ As specified in section VII.L of this Order and section III.C of this MRP (Attachment E).
 - 3. The Discharger shall monitor the effluent at Monitoring Location M-005 as follows:

Minimum Sampling **Required Analytical Test** Sample Type **Parameter** Units Frequency Method Flow MGD Recorder/Totalizer Continuous 5 **Total Suspended Solids** 1/Day^{3,4} 24-hr Composite² mg/L Oil and Grease Grab 1/Month^{4,6} 5 mg/L 5 Settleable Solids ml/L Grab 1/Week⁶ 5 **Turbidity** NTU 24-hr Composite² 1/Week⁶ 5 **Total Dissolved Solids** 24-hr Composite² mg/L 1/Week Standard 5 1/Dav3 Hq Grab Units

Table E-5. Effluent Monitoring (Monitoring Location M-005)1

- See Attachment A for definitions of abbreviations and a glossary of common terms used in this Order.
- If the discharge is intermittent, the 24-hr composite may be composed of samples taken from less than a 24-hr period. If 24-hr composite is not possible (e.g., a 24-hr composite would not yield sufficient volume to preform analytical testing), the Discharger may take a grab in lieu of the 24-hr composite.
- ³ Applies 5 days per week except 7 days per week for at least 1 week during July or August of each year.
- ⁴ The Discharger shall calculate and report the MER of the constituent for each sample taken. The MER shall be calculated in accordance with section VII.I.4 of this Order.
- ⁵ As required under 40 CFR part 136.
- The minimum frequency of monitoring for this constituent is automatically increased to twice the minimum frequency specified, if any analysis for this constituent yields a result higher than the applicable effluent limitation or performance goal specified in this Order. The increased minimum frequency of monitoring shall remain in effect until the results of a minimum of four consecutive analyses for this constituent are below all applicable effluent limitations or performance goals specified in this Order.

C. Whole Effluent Toxicity Testing Requirements

The WET refers to the overall aggregate toxic effect of an effluent measured directly by an aquatic toxicity test(s). The control of WET is one approach this Order uses to control the discharge of toxic pollutants. WET tests evaluate the 1) aggregate toxic effects of all chemicals in the effluent including additive, synergistic, or antagonistic toxicity effects; 2) the

toxicity effects of unmeasured chemicals in the effluent; and 3) variability in bioavailability of the chemicals in the effluent.

Monitoring to assess the overall toxicity of the effluent is required to answer the following questions:

- (1) Does the effluent comply with effluent limitations for toxicity thereby ensuring that water quality standards are achieved in the receiving water?
- (2) If the effluent does not comply with effluent limitations for toxicity, are unmeasured pollutants causing risk to aquatic life?
- (3) If the effluent does not comply with effluent limitations for toxicity, are pollutants in combinations causing risk to aquatic life?

1. Discharge In-stream Waste Concentration (IWC) for Chronic Toxicity

The chronic IWC is calculated by dividing 100 percent by the dilution ratio. The chronic toxicity IWC is 0.69 percent effluent.

2. Sample Volume and Holding Time

The total sample volume shall be determined by the specific toxicity test method used. Sufficient sample volume of the effluent shall be collected to perform the required toxicity test. Sufficient sample volume shall also be collected during accelerated monitoring for subsequent Toxicity Identification Evaluation (TIE) studies, if necessary, at each sampling event. All toxicity tests shall be conducted as soon as possible following sample collection. No more than 36 hours shall elapse before the conclusion of sample collection and test initiation.

3. Chronic Marine Species and Test Methods

If effluent samples are collected from outfalls discharging to receiving waters with salinity >one parts per thousand (ppt), the Discharger shall conduct the following chronic toxicity tests on effluent samples, at the Discharge IWC (0.69 percent effluent), in accordance with species and test methods in *Short-Term Methods for Estimating the Chronic Toxicity of Effluent and Receiving Waters to West Coast Marine Estuarine Organisms* (EPA/600/R-95/136, 1995). Artificial sea salts or hypersaline brine shall be used to increase sample salinity if needed. In no case shall these species be substituted with another test species unless written authorization from the San Diego Water Board is received.

- a. A static renewal toxicity test with the topsmelt, *Atherinops affinis* (Larval Survival and Growth Test Method 1006.01).
- b. A static non-renewal toxicity test with the purple sea urchin, *Strongylocentrotus* purpuratus/sand dollar, *Dendraster excentricus* (Fertilization Test Method 1008.0); or a static non-renewal toxicity test with the red abalone, *Haliotis rufescens* (Larval Shell Development Test Method).
- c. A static non-renewal toxicity test with the giant kelp, *Macrocystis pyrifera* (Germination and Growth Test Method 1009.0).

4. Species Sensitivity Screening

Species sensitivity screening shall be conducted during this Order's first required sample collection, or within 24 months of the most recent screening, whichever is later. The Discharger shall collect a single effluent sample to initiate and concurrently conduct three toxicity tests using the fish, an invertebrate, and the alga species previously referenced.

This sample shall also be analyzed for the parameters required on a monthly frequency for the discharge, during that given month. As allowed under the test method for the *Atherinops affinis*, a second and third sample shall be collected for use as test solution renewal water as the seven-day toxicity test progresses. If the result of all three species is "Pass," then the species that exhibits the highest "Percent Effect" at the discharge IWC during species sensitivity screening shall be used for routine monitoring. If only one species fails, then that species shall be used for routine monitoring. Likewise, if two or more species result in "Fail," then the species that exhibits the highest "Percent Effect" at the discharge IWC during the suite of species sensitivity screening shall be used for routine monitoring.

Species sensitivity rescreening is required every 24 months. The Discharger shall rescreen with the marine vertebrate species, a marine invertebrate species, and the alga species previously referenced, and continue to monitor with the most sensitive species. If the first suite of rescreening tests demonstrates that the same species is the most sensitive then the rescreening does not need to include more than one suite of tests. If a different species is the most sensitive or if there is ambiguity, then the Discharger may proceed with suites of screening tests for a minimum of three, but not to exceed five suites.

The species used during routine monitoring shall be the most sensitive species from the most recent species sensitivity screening.

During the calendar month, toxicity tests used to determine the most sensitive test species shall be reported as effluent compliance monitoring results for the chronic toxicity maximum daily effluent limitation (MDEL).

5. Quality Assurance (QA) and Additional Requirements

The QA measures, instructions, and other recommendations and requirements are found in the test methods manual previously referenced. Additional requirements are specified below.

- The discharge is subject to determination of "Pass" or "Fail" from a chronic toxicity a. test using the Test of Significant Toxicity (TST) statistical t-test approach described in National Pollutant Discharge Elimination System Test of Significant Toxicity Implementation Document (EPA 833- R-10-003, 2010), Appendix A, Figure A-1 and Table A-1 and Appendix B. Table B-1. The null hypothesis (Ho) for the TST statistical approach is: Mean discharge IWC response ≤0.75 × Mean control response. A test result that rejects this null hypothesis is reported as "Pass." A test result that does not reject this null hypothesis is reported as "Fail." This is a t-test (formally Student's t-test), a statistical analysis comparing two sets of replicate observations—in the case of WET, only two test concentrations (i.e., a control and IWC). The purpose of this statistical test is to determine if the means of the two sets of observations are different (i.e., if the IWC or receiving water concentration differs from the control (the test result is "Pass" or "Fail"). The Welch's t-test employed by the TST statistical approach is an adaptation of Student's t-test and is used with two samples having unequal variances. The relative "Percent Effect" at the discharge IWC is defined and reported as: ((Mean control response - Mean discharge IWC response) ÷ Mean control response) × 100.
- b. If the effluent toxicity test does not meet all test acceptability criteria (TAC) specified in the referenced test method, Short-term Methods for Estimating the Chronic Toxicity of Effluents and Receiving Waters to West Coast Marine and Estuarine

- *Organisms* (EPA/600/R-95/136, 1995), the test should be declared invalid, then the Discharger must resample and re-test within 14 days of test termination.
- c. Dilution water and control water, including brine controls, shall be 1-mircrometer-filtered uncontaminated natural seawater, hypersaline brine prepared using uncontaminated natural seawater, or laboratory water prepared and used as specified in the test methods manual. Dilution water and control water, including brine controls, shall be uncontaminated natural water, as specified in the test methods manual. If dilution water and control water is different from test organism culture water, then a second control using culture water shall also be used.
- d. Monthly reference toxicant testing is sufficient. All reference toxicant test results should be reviewed and reported using the effects concentration at 25 percent (EC25).
- e. The Discharger shall perform toxicity tests on final effluent samples. Chlorine and ammonia shall not be removed from the effluent sample prior to toxicity testing, unless explicitly authorized under this section of this MRP and the rationale is explained in the Fact Sheet (Attachment F).

6. Preparation of an Initial Investigation Toxicity Reduction Evaluation (TRE) Work Plan

The Discharger shall prepare and submit a copy of the Discharger's Initial Investigation TRE Work Plan to the San Diego Water Board for approval within 90 days of the effective date of this Order. If the San Diego Water Board does not disapprove the work plan within 60 days, the work plan shall become effective. The Discharger shall use USEPA manual EPA/833B-99/002 (municipal), or most current version, as guidance. At a minimum, the work plan must contain the provisions in Attachment I, *Generic Toxicity Reduction Evaluation (TRE) Work Plan*. The TRE Work Plan shall describe the steps that the Discharger intends to follow if toxicity is detected, and shall include, at a minimum:

- A description of the investigation and evaluation techniques that will be used to identify potential causes and sources of toxicity, effluent variability, and treatment system efficiency;
- b. A description of the Discharger's methods of maximizing in-house treatment efficiency and good housekeeping practices, and a list of all chemicals used in the operation of the Facilities; and,
- c. If a TIE is necessary, an indication of the person who would conduct the TIEs (i.e., an in-house expert or an outside contractor).

7. Accelerated Monitoring Schedule for Maximum Daily Single Result: "Fail"

The Maximum Daily single result shall be used to determine if accelerated testing needs to be conducted.

Once the Discharger becomes aware of this result, the Discharger shall notify the San Diego Water Board and implement an accelerated monitoring schedule within five calendar days of the receipt of the result. However, if the sample is contracted out to a commercial laboratory, the Discharger shall ensure that the San Diego Water Board is notified and the first of four accelerated monitoring tests is initiated within seven calendar days of the Discharger becoming aware of the result. The accelerated monitoring schedule shall consist of four toxicity tests (including the discharge IWC), conducted at approximately two week intervals, over an eight week period; in preparation for the TRE process and associated reporting, these results shall also be reported using the EC25. If

each of the accelerated toxicity tests results in "Pass," the Discharger shall return to routine monitoring for the next monitoring period. If one of the accelerated toxicity tests results in "Fail," the Discharger shall immediately implement the TRE Process conditions set forth below. During accelerated monitoring schedules, only TST results ("Pass" or "Fail") for chronic toxicity tests shall be reported as effluent compliance monitoring results for the chronic toxicity MDEL.

8. TRE Process

During the TRE Process, minimum effluent monitoring shall resume and TST results ("Pass" or "Fail" and "Percent Effect") for chronic toxicity tests shall be reported as effluent monitoring results for the chronic toxicity MDEL.

- a. Preparation and Implementation of Detailed TRE Work Plan. The Discharger shall immediately initiate a TRE using, according to the type of treatment facility, USEPA manual *Toxicity Reduction Evaluation Guidance for Municipal Wastewater Treatment Plants* (EPA/833/B-99/002, 1999) and, within 15 days of receiving validated results, submit to the San Diego Water Board a Detailed TRE Work Plan, which shall follow the Initial Investigation TRE Work Plan revised as appropriate for this toxicity event. It shall include the following information, and comply with additional conditions set by the San Diego Water Board:
 - i. Further actions by the Discharger to investigate, identify, and correct the causes of toxicity;
 - ii. Actions the Discharger will take to mitigate the effects of the discharge and prevent the recurrence of toxicity; and
 - iii. A schedule for these actions, progress reports, and the final report.
- b. TIE Implementation. The Discharger may initiate a TIE as part of a TRE to identify the causes of toxicity using the same species and test method and, as guidance, USEPA manuals: Methods for Aquatic Toxicity Identification Evaluations: Phase I Toxicity Characterization Procedures (EPA/600/6-91/003, 1991); Methods for Aquatic Toxicity Identification Evaluations, Phase II Toxicity Identification Procedures for Samples Exhibiting Acute and Chronic Toxicity (EPA/600/R-92/080, 1993); Methods for Aquatic Toxicity Identification Evaluations, Phase III Toxicity Confirmation Procedures for Samples Exhibiting Acute and Chronic Toxicity (EPA/600/R-92/081, 1993); and Marine Toxicity Identification Evaluation (TIE): Phase I Guidance Document (EPA/600/R-96-054, 1996). The TIE should be conducted on the species demonstrating the most sensitive toxicity response.
- c. Many recommended TRE elements parallel required or recommended efforts for source control, pollution prevention, and storm water control programs. Whenever possible, TRE efforts should be coordinated with such efforts. As toxic substances are identified or characterized, the Discharger shall continue the TRE by determining the sources and evaluating alternative strategies for reducing or eliminating the substances from the discharge. All reasonable steps shall be taken to reduce toxicity to levels consistent with toxicity evaluation parameters.
- d. The Discharger shall continue to conduct the minimum effluent monitoring while the TRE and/or TIE process is taking place. Additional accelerated monitoring and TRE Work Plans are not required once a TRE is begun.
- e. The San Diego Water Board recognizes that toxicity may be episodic and identification of causes and reduction of sources of toxicity may not be successful in

- all cases. The TRE may be ended at any stage if routine monitoring finds there is no longer toxicity.
- f. The San Diego Water Board may consider the results of any TRE/TIE studies in an enforcement action.

9. Reporting

The Self-Monitoring Report (SMR) shall include a full laboratory report for each toxicity test. This report shall be prepared using the format and content of the test methods manual chapter called Report Preparation, and shall include:

- a. The valid toxicity test results for the TST statistical approach, reported as "Pass" or "Fail" and "Percent Effect" at the chronic toxicity IWC for the discharge. All toxicity test results (whether identified as valid or otherwise) conducted during the calendar month shall be reported on the SMR due date specified in Table E-10.
- b. Summary water quality measurements for each toxicity test (e.g., pH, dissolved oxygen, temperature, conductivity, hardness, salinity, chlorine, ammonia).
- c. The statistical analysis used in *National Pollutant Discharge Elimination System Test of Significant Toxicity Implementation Document* (EPA 833-R-10-003, 2010)
 Appendix A, Figure A-1 and Table A-1, and Appendix B, Table B-1.
- d. TRE/TIE results. The San Diego Water Board shall be notified no later than 30 days from completion of each aspect of TRE/TIE analyses. Prior to the completion of the final TRE/TIE report, the Discharger shall provide status updates in the monthly SMRs, indicating which TRE/TIE steps are underway and which steps have been completed.
- e. Statistical program (e.g., TST calculator, CETIS, etc.) output results, including graphical plots, for each toxicity test.
- f. Graphical plots clearly showing the laboratory's performance for the reference toxicant for the previous 20 tests and the laboratory's performance for the control mean, control standard deviation, and control coefficient of variation for the previous 12-month period.
- g. Any additional quality assurance/quality control (QA/QC) documentation or any additional chronic toxicity-related information, upon written request from the San Diego Water Board.

D. Land Discharge Monitoring Requirements

E. Recycling Monitoring Requirements

IV. RECEIVING WATER MONITORING REQUIREMENTS

The receiving water monitoring requirements set forth below are designed to measure the effects of the EOO discharge on the receiving ocean waters, including effects on coastal water quality, seafloor sediments, and marine life. The overall receiving water monitoring program is intended to answer the following questions:

- (1) Does the receiving water meet water quality standards?
- (2) Are the receiving water conditions getting better or worse over time?
- (3) What is the relative contribution of the Facilities discharge to pollution in the receiving water?
- (4) What are the effects of the discharge on the receiving waters?

Receiving water in the vicinity of the EOO shall be conducted as specified below. This program is intended to document conditions, within the zone of initial dilution (ZID), within the waste field where initial dilution is completed, at reference stations, and at other areas beyond the ZID where discharge impacts might be reasonably expected. Station location, sampling, sample preservation, and analyses, when not specified, shall be by methods approved by the San Diego Water Board. The monitoring program may be modified by the San Diego Water Board at any time. The Discharger may also submit a list of proposed changes with supporting rational to these monitoring requirements that it considers to be appropriate to the San Diego Water Board for approval.

All receiving water monitoring shall be conducted in accordance with restrictions and requirements established by the State of California Department of Fish and Wildlife. During monitoring events, sample stations shall be located using a land-based microwave positioning system or a satellite positioning system such as global positioning system (GPS). If an alternate navigation system is proposed, its accuracy should be compared to that of microwave and satellite based systems, and any compromises in accuracy shall be justified.

A. Surf Zone Water Quality Monitoring Requirements

As ocean surface waves come closer to shore they break, forming the foamy, bubbly surface called surf. The region of breaking waves defines the surf zone.

Monitoring of the surf zone is intended to answer the following questions:

- (1) Does the effluent cause or contribute to an exceedance of the water quality standards in the receiving water?
- (2) Does the effluent reach water contact zones or commercial shellfish beds?
- (3) Are densities of bacteria in water contact areas below levels protective of public health?
- 1. All surf zone stations listed in Table E-1 (S-1 through S-5) shall be monitored as follows:

_	•	•	_
Parameter	Units	Sample Type	Minimum Sampling Frequency
Visual Observations		Visual	2
Temperature	°C	Grab	1/Week
Total and Fecal Coliforms; Enterococcus	colony forming units, (CFU)/100 ml	Grab	1/Week ³

Table E-6. Surf Zone Water Quality Monitoring¹

- ¹ See Attachment A for definitions of abbreviations and a glossary of common terms used in this Order.
- Visual observations of the surface water conditions at the designated receiving water stations shall be conducted in such a manner as to enable the observer to describe and report the presence, if any, of floatables of sewage origin. Observations of wind (direction and speed), weather (cloudy, sunny, or rainy), direction of current, tidal conditions (high or low), water color, discoloration, oil and grease, turbidity, and odor shall be recorded. These observations shall be taken whenever a sample is collected. Visual observations shall also be conducted for repeat sampling.
- If a single sample exceeds any of the single sample maximum bacterial standards contained in section V.A.1.a.ii of this Order, repeat sampling at that location shall be conducted to determine the extent and persistence of the exceedance. Repeat sampling shall be conducted within 24 hours of receiving analytical results and continued until the sample result is less than the single sample maximum standard or until a sanitary survey is conducted to determine the source of the high bacterial densities. When repeat sampling is required because of an exceedance of any one single sample density, results from all samples collected during that 30-day period will be used to calculate the 30-day geometric mean. If the source of the bacterial exceedance is due to a rain event, the Discharger may cite this source in the "sanitary survey" and in such cases not conduct the repeat sampling.
 - 2. Sample Station Omission Due to Storm Condition (including required repeat sampling). In the event of stormy weather which makes sampling hazardous at certain shoreline

stations, collection of samples at such stations may be omitted, provided that such omissions do not occur more than five days in any calendar year or occur at consecutive sampling times, or provided that a written request from the Discharger is approved by the San Diego Water Board in writing. The visual observations listed in footnote no. 2 to Table E-6 above shall still be recorded and reported in the monthly SMR to the San Diego Water Board for these stations at the time of the sample collection. If practicable, an effort should be made to return to the sampling station that was omitted and collect the sample during calmer conditions within the same reporting period.

B. Near Shore and Offshore Water Quality Monitoring Requirements

All near shore stations shall be monitored as follows.

Near shore is generally defined as the zone bounded by the shoreline and a distance of 1,000 feet from the shoreline or the 30-foot depth contour, whichever is further from the shoreline. Offshore is generally defined as the area beyond the near shore zone. Near shore and offshore monitoring is necessary to answer the following questions:

- (1) Is natural light significantly reduced at any point outside the ZID as a result of the discharge?
- (2) Does the discharge cause a discoloration of the ocean surface?
- (3) Does the discharge of oxygen demanding waste cause the dissolved oxygen concentration to be depressed at any time more than 10 percent from that which occurs naturally outside the ZID?
- (4) Does the discharge of waste cause the pH to change at any time more than 0.2 units from that which occurs naturally outside the ZID?
- (5) Does the discharge of waste cause the salinity to become elevated in the receiving water?
- (6) Do nutrients cause objectionable aquatic growth or degrade indigenous biota?
- (7) Is the wastewater plume encroaching upon receiving water areas used for swimming, surfing, diving, and shellfish harvesting?
- (8) What is the fate of the discharge plume?

All near shore and offshore stations listed in Table E-1 (K1, K2, N2a, N3, N4, Z1, Z2, G1, G2, and R1) shall be monitored as follows:

Table E-7. Near Shore and Offshore Water Quality Monitoring Requirements¹

Parameter	Units	Sample Type	Sampling Frequency
Visual Observations		Visual ²	1/Quarter
Total Coliform Organisms	CFU/100 ml	Grab ³	1/Quarter
Fecal Coliform Organisms	CFU /100 ml	Grab ³	1/Quarter
Enterococcus	CFU/100 ml	Grab ³	1/Quarter
Temperature and Depth	°C, meters	Continuous Profile4	1/Quarter
Dissolved Oxygen	mg/L	Continuous Profile4	1/Quarter
Light Transmittance	percent	Continuous Profile4	1/Quarter
рН	standard units	Continuous Profile ⁴	1/Quarter
Salinity	ppt	Continuous Profile ⁴	1/Quarter

See Attachment A for definitions of abbreviations and a glossary of common terms used in this Order.

² Visual observations of the surface water conditions at the designated receiving water stations shall be conducted in such a manner as to enable the observer to describe and report the presence, if any, of floatables of sewage origin. Observations of wind (direction and speed), weather (cloudy, sunny, or rainy),

- direction of current, tidal conditions (high or low), water color, oil and grease, turbidity, and odor shall be recorded. These observations shall be taken whenever a sample is collected.
- ³ At the surface and mid-depth.
- Temperature, depth, dissolved oxygen, light transmittance, pH, and salinity profile data shall be measured throughout the entire water column using a conductivity-temperature-depth (CTD) profiler during the quarterly sampling events. Depth profile measurements shall be obtained using multiple sensors to measure parameters through the entire water column (from the surface to as close to the bottom as practicable).

C. Benthic Monitoring Requirements

Seafloor sediments integrate constituents that are discharged to the ocean. Most particles that come from the EOO discharge, and any associated contaminants, will eventually settle to the seafloor where they are incorporated into the existing sediments. Sediments can accumulate these particles over the years until the point where sediment quality is degraded and beneficial uses are impaired.

Benthic organisms are strongly affected by sediment contaminant exposure because these organisms often live in continual direct contact with sediment/pore water, and many species ingest significant quantities of sediment as a source of nutrition. Because the benthos are dependent on their surroundings, they serve as a biological indicator that reflects the overall conditions of the aquatic environment.

The assessment of sediment quality with respect to sediment chemistry, sediment toxicity and benthic community condition is necessary to answer the following questions:

- (1) Is the dissolved sulfide concentration of waters in sediments significantly increased above that present under natural conditions?
- (2) Is the concentration of substances set forth in Table 1 of the Ocean Plan for protection of marine aquatic life in marine sediments at levels which would degrade the benthic community?
- (3) Is the concentration of organic pollutants in marine sediments at levels that would degrade the benthic community?
- (4) Are benthic communities degraded as a result of the discharge?
- (5) Is the sediment quality changing over time?

The assessment of sediment quality to evaluate potential effects of the EOO discharge and compliance with narrative water quality standards specified in the Ocean Plan consist of the measurement and integration of three lines of evidence: 1) physical and chemical properties of seafloor sediments, 2) seafloor sediment toxicity to assess bioavailability and toxicity of sediment contaminants, and 3) ecological status of the biological communities (benthos) that live in or on the seafloor sediments.

1. Sediment Assessment for Physical and Chemical Properties

a. Sediment Sampling Stations and Monitoring Frequency. The sediment monitoring program is designed to assess spatial and temporal trends at the offshore stations and to assess benthic habitat condition in terms of physical and chemical composition (e.g., grain-size distribution, sediment chemistry). Sediment samples for assessment of sediment chemistry shall be collected once during the permit term at each of the offshore stations listed in Table E-1 (Z1, Z2, G1, G2, and R1). Results from sediment monitoring are due no later than 180 days prior to the expiration date of this Order.

- b. Sediment Sample Collection Methods. Sediment samples shall be taken using a 0.1-square meter modified Van Veen grab sampler. Samples for grain-size and chemical analyses shall be taken from the top two centimeters of the surface sediment. Sediment samples for physical and chemical properties shall be taken concurrently with and adjacent to (as much as possible) the sediment samples for toxicity and benthic community condition. Bulk sediment chemical analysis shall include at a minimum the set of constituents listed in Table E-8.
- c. Sediment Chemistry Test Methods. Sediment chemistry is the measurement of the concentration of chemicals of concern in sediments. The chemistry line of evidence is used to assess the potential overall exposure risk to benthic organisms from pollutants in surficial sediments. Chemical analysis of sediment shall be conducted using USEPA-approved methods, methods developed by the National Oceanic and Atmospheric Administration's (NOAA's) National Status and Trends for Marine Environmental Quality, or methods developed in conjunction with the Southern California Bight Regional Monitoring Program. For chemical analysis of sediment, samples shall be reported on a dry weight basis.

Sediment monitoring for physical and chemical properties shall be conducted at the offshore stations listed in Table E-1 (Z1, Z2, G1, G2, and R1) for the parameters identified in Table E-8:

Table E-8. List of Parameters to Characterize Sediment Contamination Exposure and Effect¹

Parameter	Units	Type of Sample	Minimum Frequency
Sediment Grain Size	micrometer (µm)	Grab	2
Total Organic Carbon	Percent	Grab	2
Total Nitrogen	Percent	Grab	2
Acid Volatile Sulfides	milligram/kilogram (mg/kg)	Grab	2
Aluminum	mg/kg	Grab	2
Antimony	mg/kg	Grab	2
Arsenic	mg/kg	Grab	2
Cadmium	mg/kg	Grab	2
Total Chromium	mg/kg	Grab	2
Copper	mg/kg	Grab	2
Iron	mg/kg	Grab	2
Lead	mg/kg	Grab	2
Manganese	mg/kg	Grab	2
Mercury	mg/kg	Grab	2
Nickel	mg/kg	Grab	2
Selenium	mg/kg	Grab	2
Silver	mg/kg	Grab	2
Tin	mg/kg	Grab	2
Zinc	mg/kg	Grab	2
PCBs	nanogram/kilogram (ng/kg)	Grab	2
2,4-DDD	ng/kg	Grab	2
4,4-DDD	ng/kg	Grab	2
2,4-DDE	ng/kg	Grab	2
4,4-DDE	ng/kg	Grab	2
2,4-DDT	ng/kg	Grab	2
4,4-DDT	ng/kg	Grab	2
Aldrin	ng/kg	Grab	2

Parameter	Units	Type of Sample	Minimum Frequency
Alpha-Chlordane	ng/kg	Grab	2
Dieldrin	ng/kg	Grab	2
Endosulfan	ng/kg	Grab	2
Endrin	ng/kg	Grab	2
Gamma-BHC	ng/kg	Grab	2
Heptachlor	ng/kg	Grab	2
Heptachlor Epoxide	ng/kg	Grab	2
Hexachlorobenzene	ng/kg	Grab	2
Mirex	ng/kg	Grab	2
Trans-Nonachlor	ng/kg	Grab	2
Acenaphthene	microgram/ kilogram (µg/kg)	Grab	2
Acenaphthylene	μg/kg	Grab	2
Anthracene	μg/kg	Grab	2
Benzo(a)anthracene	μg/kg	Grab	2
Benzo(o)fluoranthene	μg/kg	Grab	2
Benzo(k)fluoranthene	μg/kg	Grab	2
Benzo(ghi)pyrelene	μg/kg	Grab	2
Benzo(a)pyrene	μg/kg	Grab	2
Benzo(e)pyrene	μg/kg	Grab	2
Biphenyl	μg/kg	Grab	2
Chrysene	μg/kg	Grab	2
Dibenzo(ah)anthracene	μg/kg	Grab	2
Fluoranthene	μg/kg	Grab	2
Fluorene	μg/kg	Grab	2
Ideno(123cd)pyrene	μg/kg	Grab	2
Naphthalene	μg/kg	Grab	2
1-Methylnaphthalene	μg/kg	Grab	2
2-Methylnaphthalene	μg/kg	Grab	2
2,6-Dimethylnaphthalene	μg/kg	Grab	2
2,3,5-Trimethylnaphthale	μg/kg	Grab	2
Perylene	μg/kg	Grab	2
Phenanthrene	μg/kg	Grab	2
1-Methylphenanthene	μg/kg	Grab	2
Pyrene	μg/kg	Grab	2

¹ See Attachment A for definitions of abbreviations and a glossary of common terms used in this Order.

2. Sediment Toxicity

- a. **Toxicity Sampling Stations and Frequency.** Sediment toxicity is a measure of the response of invertebrates exposed to surficial sediments under controlled laboratory conditions. The sediment toxicity line of evidence is used to assess both pollutant related biological effects and exposure. Sediment samples for assessment of toxicity shall be monitored once during the permit term at each of the offshore stations listed in Table E-1 (Z1, Z2, G1, G2, and R1). Results from sediment toxicity sampling are due no later than 180 days prior to the expiration date of this Order.
- b. **Sediment Toxicity Collection Methods.** Sediment samples shall be taken using a 0.1-square meter modified Van Veen grab sampler. Samples for toxicity analyses shall be taken from the top two centimeters of the surface sediment. Sediment samples for toxicity shall be taken concurrently with and adjacent to (as much as

² Once during the permit term.

- possible) the sediment samples for physical and chemical properties, and benthic community condition.
- c. **Sediment Toxicity Test Methods.** Sediment toxicity tests shall utilize alternative amphipod species (*Eohaustorius estuaries, Leptocheirus plumulosus, Rhepoxynius abronius*) and be conducted in accordance with EPA 600/R-94/0925 (USEPA, 1994), *Methods for Assessing the Toxicity of Sediment-associated Contaminants with Estuarine and Marine Amphipods*, and the Southern California Bight Project sediment toxicity testing guidelines (Bight'13 Toxicology Committee, 2013). Response criteria shall include mortality, emergence from sediment during exposure, and ability to rebury in clean sediment at the end of the 10-day exposure period. Results shall be reported as "pass"/"fail" and percent response.
- d. **Data Analysis.** Analysis of sediment toxicity shall include a calculation of the mean control normalized response.

3. Benthic Community Condition

- a. **Benthic Community Sampling Stations and Frequency.** Sediment samples for assessment of benthic community structure shall be collected once during the permit term at each of the offshore stations listed in Table E-1 (Z1, Z2, G1, G2, and R1). One sample per station shall be collected for analysis of benthic community structure. Results from benthic community sampling are due no later than 180 days prior to the expiration date of this Order.
- b. Benthic Community Sample Collection Methods. Benthic community samples shall be collected using the guidance specified in the most recent field manual developed for the Southern California Bight Regional Monitoring Program. The benthic samples shall be collected using a 0.1-square meter modified Van Veen grab sampler. These grab samples shall be separate from (but adjacent to as much as possible) samples collected for sediment physical and chemical properties, and toxicity. The samples shall be sieved using a 1.0-millimeter mesh screen. The benthic organisms retained on the sieve shall be fixed in 10 percent buffered formalin, and transferred to at least 70 percent ethanol within two to seven days of storage. All benthic invertebrates in the screened sample shall be identified to the lowest possible taxon, enumerated (counted), measured, and, where feasible, assessed for reproductive condition.
- c. **Benthic Community Analysis.** Analysis of benthic community structure shall include determination of the number of species, number of individuals per species, and total numerical abundance present. The following parameters or metrics shall be calculated for each 0.1-square meter grab sample and summarized by station, as appropriate:
 - i. Number of species;
 - ii. Total numerical abundance;
 - iii. Benthic Response Index (BRI);
 - iv. Swartz's 75 percent dominance index;
 - v. Shannon-Weiner's diversity index (H); and
 - vi. Pielou evenness index (J).

4. Sediment Monitoring Work Plan

- a. **Sediment Monitoring Work Plan.** The Discharger shall submit to the San Diego Water Board within 180 days after the effective date of this Order, a Sediment Monitoring Work Plan to implement an ongoing sediment monitoring program. The Work Plan shall include the following elements:
 - An ELAP approved Quality Assurance Project Plan (QAPP) describing the project objectives and organization, functional activities, and quality assurance/quality control protocols;
 - ii. Protocols for sediment sample collection and processing;
 - iii. Proposed methods for analyzing sediment data and integrating the three lines of evidence (i.e., sediment physical and chemical properties, sediment toxicity, and benthic community condition); and
 - iv. Schedule for completion of sample collection and submission of the results.
- b. **Sediment Monitoring Work Plan Implementation.** The Discharger shall implement the Sediment Monitoring Work Plan sixty (60) days after submission of the Sediment Monitoring Work Plan, unless otherwise directed in writing by the San Diego Water Board. The Discharger shall notify the San Diego Water Board of the intent to initiate the proposed actions included in the Work Plan; and comply with any conditions set by the San Diego Water Board.

D. Fish and Macroinvertebrates Monitoring Requirements

Many pollutants discharged into receiving waters have the potential to bioaccumulate and persist in tissues of aquatic organisms, including marine fishes. Chemical pollutants that bioaccumulate tend to biomagnify as they pass through the aquatic food chain. Therefore, fish monitoring data is required to assess the human health risks for individuals who may consume fish and to assess trends of contaminants levels in fish tissue over time.

Aquatic benthic invertebrates are excellent indicators of ecosystem health because they are ubiquitous, abundant, diverse, and typically sedentary. The growth, survival, and reproduction of many species of aquatic invertebrates are all sensitive to changes in environmental health, making analysis of assemblage structure a good ecosystem monitoring tool.

Fish and invertebrate monitoring is necessary to answer the following questions:

- (1) Does the concentration of pollutants in fish, shellfish, or other marine organisms used for human consumption bioaccumulate to levels that are harmful to human health?
- (2) Does the concentration of pollutants in marine life bioaccumulate to levels that degrade marine communities?
- (3) Are the concentrations of pollutants in fish and other marine organisms changing over time?
- (4) Is the health of fish changing over time?
- (5) Are the populations of selected species of fish and invertebrates changing over time?

1. Fish and Invertebrate Trawls

a. **Demersal Fish and Invertebrate Trawl Frequency and Locations.** Fish and invertebrate trawls shall be conducted to assess the structure of demersal fish and megabenthic invertebrate communities, while the presence of priority pollutants in fish shall be analyzed from species captured using both trawling and rig fishing

techniques. Single community trawls for fish and invertebrates shall be conducted once per permit term at the four biological transect (trawl) stations T1, T2, T3 and T4 listed in Table E-1. These trawl stations represent two areas near Discharge Point No. 001 (stations T2 and T3), one area upcoast of Discharge Point No. 001 (station T4), and one area downcoast of Discharge Point No. 001 (station T1). The Discharger shall notify the San Diego Water Board of the intent to initiate the fish and invertebrate trawls, no later than 30 days before the survey. Results from the fish and invertebrate trawls are due no later than 180 days prior to the expiration date of this Order.

- b. **Fish and Invertebrate Trawl Method.** Trawls shall be conducted using a Marinovich 7.62 m (25 feet) head rope ofter trawl, using the guidance specified in the most recent field manual developed for the Southern California Bight Regional Monitoring Program. Captured organisms shall be identified at all stations.
 - In order to minimize negative impacts that may occur due to unsuccessful trawling efforts associated with unusual environmental conditions, the requirement to conduct trawls during any given period may be postponed or waived at the discretion of the Executive Officer of the San Diego Water Board upon receipt of written justification provided by the Discharger. Examples of such unusual events include the presence of large populations of red tuna crabs (*Pleuroncodes planipes*) associated with El Niño and the occurrence of large squid egg masses that prevent hauling in the trawl nets.
- c. Fish and Invertebrate Community Structure Analysis. All demersal fishes and megabenthic invertebrates collected by trawls shall be identified by species if possible. For fish, community structure analysis shall consist of determining the standard length and total wet weight, total number of individuals per species, the total numerical abundance of all fish, species richness, species diversity (H'), and multivariate pattern analyses (e.g., ordination and classification analyses). The presence of any physical abnormalities or disease symptoms (e.g., fin erosion, external lesions, and tumors) or external parasites shall also be recorded. For invertebrates, community structure shall be summarized as the total number of individuals per species, the total numerical abundance of all invertebrates, species richness, and species diversity (H').
- d. Fish Tissue Chemical Analysis. Chemical analyses of fish tissues shall be performed once per permit term on target species collected at or near the trawl stations. The four trawl stations are classified into three zones for the purpose of collecting sufficient numbers of fish for tissue analyses. Trawl Zone 1 represents the nearfield zone, defined as the area within a 1-km radius of trawl stations T2 and/or T3; Trawl Zone 2 is considered the northern farfield zone, defined as the area within a 1-km radius of trawl station T4; and Trawl Zone 3 is considered the southern farfield zone, and is defined as the area centered within a 1-km radius of trawl station T1.

Liver tissues shall be analyzed during each survey from fishes collected in each of the above three trawl zones. No more than a maximum of five 10-minute (bottom time) trawls shall be required per zone in order to acquire sufficient numbers of fish for composite samples; these trawls may occur anywhere within a defined zone. If sufficient numbers of trawl zone target species cannot be, or are unlikely to be, captured by trawling, fish for tissue analysis from these areas may be collected using alternative methods such as those described below under Rig Fishing in section IV.D.2.b of this MRP (e.g., hook and line, baited lines). Three replicate

- composite samples shall be prepared from each trawl zone, with each composite consisting of tissues from at least three individual fish of the same species. These liver tissues shall be analyzed for the constituents listed in the Table E-9.
- e. **Fish Targeted for Chemical Analysis.** The species of fish targeted for tissue analysis from the trawl sites shall be primarily flatfish including, but not limited to, Pacific sanddab (*Citharichthys sordidus*), longfin sanddab (*Citharichthys xanthostigma*), bigmouth sole (*Hippoglossina stomata*), and hornyhead turbot (*Pleuronichthys verticalis*). If sufficient numbers of these primary flatfish species are not present in a zone, secondary candidate species such as the California scorpionfish (*Scorpaena guttata*) and halfbanded rockfish (*Sebastes semicinctus*) may be collected as necessary.

2. Rig Fishing

- a. Rig Fishing Frequency. Fish muscle tissues shall be analyzed once during the permit term from fishes collected in each of the three rig fishing zones described below in order to monitor the uptake of pollutants in selected species. The Discharger shall notify the San Diego Water Board of the intent to initiate sample collection, no later than 30 days before sampling. Results from the fish muscle tissue analyses are due no later than 180 days prior to the expiration date of this Order.
- b. Rig Fishing Method and Location. The fish shall be collected by hook and line or by setting baited lines from within zones surrounding rig fishing stations RF1, RF2, and RF3 listed in Table E-1. Rig Fishing Zone 2 is the nearfield area centered within a 1-km radius of station RF2; Rig Fishing Zone 1 represents the southern farfield area centered within 1-km radius of station RF1; and Rig Fishing Zone 3 represents the northern farfield area centered within a 1-km radius of station RF3. There are no depth requirements for these three rig fishing zones with regards to the collection of fishes for tissue analysis. Fish samples shall be identified to species, with number of individuals per species, standard length and wet weight recorded. Physical abnormalities and disease symptoms shall be recorded and itemized (e.g., fin rot, lesions, and tumors).
- c. Rig Fishing Targeted Species. The species of fish targeted for tissue analysis from the rig fishing stations shall be representative of those caught by recreational and/or commercial fishery activities in the region. The species targeted for muscle tissue analysis shall be primarily rockfish (Sebastes spp.), excluding species restricted by the California Department of Fish and Wildlife. If sufficient numbers of rockfish are not present or cannot be caught in a particular zone, secondary target species (e.g., scorpionfish) may be collected and analyzed as necessary.
- d. **Rig Fishing Collection.** Three replicate composite samples of the target species shall be obtained from each zone, with each composite consisting of a minimum of three individual fish. Muscle tissue shall be chemically analyzed for the same set of constituents as trawl-caught fish specified in Table E-9.

Table E-9. List of Parameters to Characterize Fish Tissue¹

Parameter	Units	Type of Sample	Minimum Frequency
Total Lipids	mg/kg	Composite	2
Arsenic	mg/kg	Composite	2
Cadmium	mg/kg	Composite	2
Chromium	mg/kg	Composite	2
Copper	mg/kg	Composite	2

Parameter	Units	Type of Sample	Minimum Frequency
Lead	mg/kg	Composite	2
Mercury	mg/kg	Composite	2
Nickel	mg/kg	Composite	2
Selenium	mg/kg	Composite	2
Silver	mg/kg	Composite	2
Zinc	mg/kg	Composite	2
PCBs	ng/kg	Composite	2
2,4-DDD	ng/kg	Composite	2
4,4-DDD	ng/kg	Composite	2
2,4-DDE	ng/kg	Composite	2
4,4-DDE	ng/kg	Composite	2
2,4-DDT	ng/kg	Composite	2
4,4-DDT	ng/kg	Composite	2
Aldrin	ng/kg	Composite	2
Alpha-Chlordane	ng/kg	Composite	2
Dieldrin	ng/kg	Composite	2
Endosulfan	ng/kg	Composite	2
Endrin	ng/kg	Composite	2
Gamma-BHC	ng/kg	Composite	2
Heptachlor	ng/kg	Composite	2
Heptachlor Epoxide	ng/kg	Composite	2
Hexachlorobenzene	ng/kg	Composite	2
Mirex	ng/kg	Composite	2
Trans-Nonachlor	ng/kg	Composite	2
Acenaphthene	µg/kg	Composite	2
Acenaphthylene	µg/kg	Composite	2
Anthracene	µg/kg	Composite	2
Benzo(a)anthracene	µg/kg	Composite	2
Benzo(o)fluoranthene	µg/kg	Composite	2
Benzo(k)fluoranthene	µg/kg	Composite	2
Benzo(ghi)pyrelene	µg/kg	Composite	2
Benzo(a)pyrene	µg/kg	Composite	2
Benzo(e)pyrene	µg/kg	Composite	2
Biphenyl	µg/kg	Composite	2
Chrysene	µg/kg	Composite	2
Dibenzo(ah)anthracene	µg/kg	Composite	2
Fluoranthene	µg/kg	Composite	2
Fluorene	μg/kg	Composite	2
Ideno(123cd)pyrene	µg/kg	Composite	2
Naphthalene	μg/kg	Composite	2
1-Methylnaphthalene	μg/kg	Composite	2
2-Methylnaphthalene	μg/kg	Composite	2
2,6-Dimethylnaphthalene	μg/kg	Composite	2
2,3,5-Trimethylnaphthale	μg/kg	Composite	2
Perylene	μg/kg	Composite	2
Phenanthrene	μg/kg	Composite	2
1-Methylphenanthene	μg/kg	Composite	2
Pyrene	μg/kg	Composite	2
i yrono	L P9/N9	Composite	

¹ See Attachment A for definitions of abbreviations and a glossary of common terms used in this Order.

² Once during the permit term.

E. Receiving Water Status and Trends

- Receiving Water Monitoring Report. The Discharger shall submit a receiving water monitoring report once no later than 180 days prior to the expiration date of this Order. The receiving water monitoring report shall cover the following requirements:
 - Shoreline, near shore, and offshore water quality (sections IV.A and IV.B of this MRP);
 - Sediment assessment for physical and chemistry properties (section IV.C.1 of this MRP);
 - c. Sediment toxicity (section IV.C.2 of this MRP);
 - d. Benthic community condition (section IV.C.3 of this MRP);
 - e. Demersal fish and macroinvertebrate trawls (section IV.D.1 of this MRP);
 - f. Rig fishing (section IV.D.2 of this MRP); and
 - g. Plume tracking (section VI.B of this MRP).
- 2. The report shall include, as a minimum, the following information:
 - A description of climatic and receiving water characteristics at the time of sampling (weather observations, floating debris, discoloration, wind speed and direction, swell or wave action, time of sampling, tide height, etc.);
 - A description of sampling stations, including, if such information is available, differences unique to each station (e.g., station location, sediment grain size, distribution of bottom sediments, rocks, shell litter, calcareous worm tubes, etc.);
 - c. A description of the sample collection and preservation procedures used in the survey;
 - d. A description of the specific method used for laboratory analysis;
 - e. An in-depth discussion, evaluation (e.g., detailed statistical analyses), interpretation and tabulation of the data including interpretations and conclusions as to whether applicable receiving water limitations in this Order have been attained at each station; and
 - f. An in-depth discussion addressing the questions proposed in each section of the Receiving Water Monitoring Requirements of this MRP.
- 3. **State of the Ocean Report.** The Discharger shall present an oral report to the San Diego Water Board summarizing the conclusions of the receiving water monitoring report. The State of the Ocean Report shall be given once no later than 180 days prior to the expiration date of this Order. If an oral report cannot be scheduled for a San Diego Water Board meeting, the San Diego Water Board may approve submission of a written State of the Ocean Report. The State of the Ocean Report shall include, at minimum, the following elements:
 - a. Description of the monitoring effort completed;
 - b. The status and trends of receiving water quality conditions; and
 - c. Plans for future monitoring efforts.

V. REGIONAL MONITORING REQUIREMENTS

Regional ocean water monitoring provides information about the sources, fates, and effects of anthropogenic contaminants in the coastal marine environment necessary to make assessments over large areas. The large-scale assessments provided by regional monitoring describe and evaluate cumulative effects of all anthropogenic inputs and enable better decision making regarding protection of beneficial uses of ocean waters. Regional monitoring data assists in the interpretation of core monitoring studies by providing a more accurate and complete characterization of reference conditions and natural variability. Regional monitoring also leads to methods standardization and improved quality control through inter-calibration exercise. The coalitions implementing regional monitoring enable sharing of technical resources, trained personnel, and associated costs. Focusing these resources on regional issues and developing a broader understanding of pollutants effects in ocean waters enables the development of more rapid and effective response strategies. Based on all of these considerations the San Diego Water Board supports regional approaches to monitoring ocean waters.

The Discharger shall, as directed by the San Diego Water Board, participate with other regulated entities, other interested parties, and the San Diego Water Board in development and implementation of new and improved monitoring and assessment programs for ocean waters in the San Diego Region and discharges to those waters. These programs shall be developed and implemented so as to answer the following questions:

- (1) What are the status and trends of conditions in ocean waters in the San Diego Region with regard to beneficial uses? For example:
 - i. Are fish and shellfish safe to eat?
 - ii. Is water quality safe for swimming?
 - iii. Are ecosystems healthy?
- (2) What are the primary stressors causing or contributing to conditions of concern?
- (3) What are the major sources of the stressors causing or contributing to conditions of concern?
- (4) Are the actions taken to address such stressors and sources effective (i.e., environmental outcomes)?

Development and implementation of new and improved monitoring and assessment programs for ocean waters will be guided by the following:

- 1. The Ocean Plan;
- 2. San Diego Water Board Resolution No. R9-2012-0069, *Resolution in Support of A Regional Monitoring Framework*;
- 3. San Diego Water Board staff report entitled *A Framework for Monitoring and Assessment in the San Diego Region*; and
- 4. Other guidance materials, as appropriate.

A. Kelp Bed Canopy Monitoring Requirements

Kelp consists of a number of species of brown algae. Along the central and southern California coast, giant kelp (*Macrocystis pyrifera*) is the largest species colonizing rocky, and in some cases sandy, subtidal habitats. Giant kelp is an important component of coastal and island communities in southern California, providing food and habitat for numerous animals. Monitoring of the kelp beds is necessary to answer the following questions:

- (1) What is the maximum areal extent of the coastal kelp bed canopies each year?
- (2) What is the variability of the coastal kelp bed canopy over time?
- (3) Are coastal kelp beds disappearing? If yes, what are factors that could contribute to the disappearance?
- (4) Are new coastal kelp beds forming?

The Discharger shall participate with other Southern California ocean dischargers in an ongoing regional survey of coastal kelp beds in the Southern California Bight. The intent of these surveys is to provide an indication of the health of these kelp beds, recognizing that the extent of kelp bed canopies may change due to a variety of influences.

Kelp beds shall be monitored by means of vertical aerial infrared photography to determine the maximum areal extent of the canopies of coastal kelp beds each year. Surveys shall be conducted as close as possible to when kelp bed canopies are at their greatest extent during the year. The entire San Diego Region coastline, from the international boundary to the San Diego Region/Santa Ana Region boundary shall be photographed on the same day.

Annually by October 1, the Discharger shall submit to the San Diego Water Board a report which summarizes the data, analyses, assessment, and images produced by the surveys. The report is a joint collaboration among multiple ocean dischargers in the Southern California (e.g., Regional 9 Kelp Survey Consortium member agencies). In addition to the kelp bed canopies, the images shall show onshore reference points, locations of all ocean outfalls and diffusers, artificial reefs, areas of known hard-bottom substrate (i.e., rocky reefs), and depth contours at intervals of 30-feet mean lower low water (MLLW). The report shall also be made available in a user-friendly format on a website that is readily available to the public.

The surveys shall be conducted on a "continuous improvement" basis, as needed improvements shall be made in monitoring, analysis, assessment, and/or documentation. For example, these could include:

- 1. More sophisticated analysis of patterns, correlations, and cycles that may be related to the extent of kelp bed canopies; or
- 2. Projects to improve understanding of influences on kelp beds or of how the extent of the canopies of various kelp beds has changed since the early 20th century.

B. Southern California Bight Monitoring Program Participation Requirements

The Discharger is required to participate in the Southern California Bight Regional Monitoring Program coordinated by the Southern California Coastal Water Research Project (SCCWRP), or any other coordinator named by the San Diego Water Board, pursuant to Water Code sections 13267 and 13383, and 40 CFR section 122.48. The intent of the Southern California Bight Regional Monitoring Program is to maximize the efforts of all monitoring partners using a more cost-effective monitoring design and to best utilize the pooled scientific resources of the Southern California Bight.

During these coordinated sampling efforts, a portion of the Discharger's receiving water sampling and analytical effort, as defined in section IV of this MRP, may be reallocated to provide a regional assessment of the impact of the discharge of municipal wastewater to the Southern California Bight. In that event, the San Diego Water Board shall notify the Discharger in writing that a portion of the requirements to perform the receiving water sampling and analytical effort defined in section IV of this MRP is suspended for the duration of the reallocation. Anticipated modifications to the monitoring program will be coordinated so as to provide a more comprehensive picture of the ecological and statistical significance of

monitoring results and to determine cumulative impacts of various pollution sources. The level of resources in terms of sampling and analytical effort redirected from the receiving water monitoring program required under section IV of this MRP shall approximately equal the level of resources provided to implement the regional monitoring and assessment program, unless the San Diego Water Board and the Discharger agree otherwise. The specific scope and duration of the receiving water monitoring program reallocation and redirection shall be determined in writing by the San Diego Water Board, in consultation with the Discharger.

VI. SPECIAL STUDIES REQUIREMENTS

A. Climate Change Action Plan

The Discharger shall prepare and submit a Climate Change Action Plan (CCAP) within three years of the effective date of this Order. The Discharger may make use of existing climatechange-related plans to comply with this requirement. Changing climate conditions may fundamentally alter the way publicly-owned treatment works are designed and operated. Climate change research indicates the overarching driver of change is increased atmospheric carbon dioxide (CO₂) from human activity. The increased CO₂ emissions trigger changes to climatic patterns, which increase the intensity of sea level rise and coastal storm surges (\Delta Sea Level), lead to more erratic rainfall and local weather patterns (Δ Weather Patterns), trigger a gradual warming of freshwater and ocean temperatures (Δ Water Temperature), and trigger changes to ocean water chemistry (Δ Water pH). The CCAP shall identify projected regional impacts on the Facilities and operations due to climate change if current trends continue. The CCAP shall also identify steps being taken or planned to address greenhouse gas emissions attributable to wastewater treatment plants, solids handling, and effluent discharge processes. The CCAP shall also identify steps being taken or planned to address flooding and sea level rise risks; volatile rain period impacts (both dry and wet weather); challenges in accommodating high and low wastewater flows; impacts on process design parameters due to higher BOD₅, ammonia (as N), and TSS influent concentrations; impacts on wastewater treatment operations and quality; the potential need to adjust NPDES permit conditions and the Discharger's pollution control program; the financing needed to pay for planned actions; schedules to update the CCAP as more information on climate change and its effect become more available; and any other factors as appropriate.

B. Plume Tracking Study

Plume tracking is an ongoing program designed to assess dispersion and fate of the wastewater plume discharged from the EOO. The plume tracking program shall be designed to address, at minimum, the following questions:

- (1) Are the current monitoring locations and methods adequate to determine whether the wastewater plume is encroaching on water recreational areas, including, but not limited to, areas used for swimming, scuba diving, surfing, and fishing? If not, what monitoring locations and/or methods are more appropriate?
- (2) How does the brine discharge from the CWRF and future brine discharges (along with increased recycled water use and decreased outfall discharge flows) affect the dynamics of the wastewater plume and initial dilution?
- (3) Does the wastewater plume have the potential to interact with wastewater plumes from other ocean outfalls or other sources of pollution, such as storm water?
- (4) What is the fate of the wastewater plume in typical and atypical oceanographic conditions, and when and under what conditions is the wastewater plume no longer distinguishable from ambient receiving water?

- (5) What parameters are most useful for assessing the presence of a wastewater plume?
- (6) What is the variability in the degree of initial dilution that occurs under typical and atypical oceanographic conditions?

The Discharger shall develop the following:

1. Conceptual Site Model. The Discharger shall construct a conceptual site model (CSM) based on available site-specific data such as the effluent quality at EOO, occurrence of waste constituents in the receiving water and sediment, and direction and magnitude of surface and subsurface currents. The CSM shall include three-dimensional spatial extent and temporal variability of the waste constituents in the receiving water; and the location and exposure points of actual and potential receptors (humans, animals, and plants).

The CSM shall be refined and updated as data becomes available. The initial CSM shall include a discussion of the level of uncertainty of conclusions, outline data gaps in the initial CSM, and describe the additional work needed to complete the CSM. Updates to the CSM shall be included in all future technical and monitoring reports submitted. The initial CSM shall be submitted to the San Diego Water Board with the work plan described in section VI.B.2.

- 2. Plume Tracking Monitoring Plan (PTMP) Work Plan. The Discharger shall develop and submit to the San Diego Water Board no later than June 30, 2019, a work plan designed to guide the collection of information to produce the PTMP described in section V.B.3. The PTMP Work Plan shall include, but is not limited to, the following:
 - a. Conceptual Site Model;
 - b. Evaluation of available technology that may assist with plume tracking study;
 - c. Specific questions that will be answered with the plume tracking study;
 - d. How the work on the plume tracking study will be divided amongst the participating agencies; and
 - e. Schedule for completion of all activities and submission of a final plume tracking monitoring plan report as described in section VI.B.3 below.

The Discharger shall implement the PTMP Work Plan sixty (60) days after the PTMP Work Plan has been submitted, unless otherwise directed in writing by the San Diego Water Board. The Discharger shall notify the San Diego Water Board of the intent to initiate the proposed actions included in the PTMP Work Plan; and comply with any conditions set by the San Diego Water Board.

- 3. **Plume Tracking Monitoring Plan (PTMP).** The Discharger shall, in consultation with the San Diego Water Board, prepare and submit a PTMP to implement an ongoing program designed to evaluate dispersion and fate of the wastewater plume discharged from the EOO. The PTMP shall include, but is not limited to, the following elements:
 - a. A feasibility analysis, including an assessment of advantages, disadvantages, cost, usefulness, and effectiveness for the installation and operation by the Discharger of a permanent, real-time oceanographic mooring system located near the terminal diffuser structure of the EOO. The mooring system shall be designed to measure, at minimum, direction and velocity of subsurface currents, and ocean stratification. This element shall also include:

- i. Development of a work plan or pilot study (special study) for implementation of the EOO real-time mooring system, including data acquisition and processing.
- ii. Networking the EOO system to be compatible with a similar system being deployed by other Dischargers in the San Diego Region, as well as a third system operated by the University of California San Diego, Scripps Institution of Oceanography in the coastal waters off the City of Del Mar.
- b. A feasibility analysis, including an assessment of advantages, disadvantages, cost, usefulness, and effectiveness for the development of a work plan or pilot study (special study) for utilizing advanced oceanographic sampling technologies such as an autonomous underwater vehicle (AUV) or remotely operated towed vehicle (ROTV) in conjunction with the EOO real-time mooring system to enhance collection of water quality data in real-time and provide higher resolution maps of plume location and movement. The Discharger may collaborate with other agencies (e.g., the City of San Diego) in the development of a work plan or pilot study.
- c. Any other element or alternative approach proposed by the Discharger to answer the questions posed above for the plume tracking.
- d. The recommended actions for implementation of an ongoing plume tracking program.

The PTMP shall be submitted in accordance with the timeframe outlined in the PTMP Work Plan. The PTMP shall include a detailed description and schedule for completion of all activities planned to implement the recommendations in the PTMP, and the schedule for submission of the final plume tracking results report.

- 4. Plume Tracking Implementation. The Discharger shall initiate implementation of the PTMP within sixty (60) days after submission in accordance with the schedule contained in the PTMP, unless otherwise directed by the San Diego Water Board. The Discharger shall notify the San Diego Water Board of the intent to initiate the proposed actions included in the PTMP; and comply with any conditions set by the San Diego Water Board. The Discharger shall submit semiannual progress reports to the San Diego Water Board on implementation of the PTMP.
- 5. **Results of Plume Tracking.** The results of the Plume Tracking Study shall be submitted with the receiving water monitoring report and state of the ocean report required in section IV.E of this MRP. This report shall include in-depth discussion, evaluation, interpretation, and tabulation of the project data. Report interpretations and conclusions shall include the state of the receiving waters around EOO and the estimated location of the EOO plume throughout the reporting period.

VII. REPORTING REQUIREMENTS

A. General Monitoring and Reporting Requirements

- 1. The Discharger shall comply with all Standard Provisions (Attachment D) related to monitoring, reporting, and recordkeeping.
- 2. The Discharger shall report all instances of noncompliance not reported under sections V.E, V.G, and V.H of the Standard Provisions (Attachment D) at the time monitoring reports are submitted.

B. Self-Monitoring Reports (SMRs)

 The Discharger shall electronically submit SMRs using the State Water Board's California Integrated Water Quality System (CIWQS) Program website at http://www.waterboards.ca.gov/water_issues/programs/ciwqs/. The CIWQS website will provide additional information for SMR submittal in the event there will be a planned or unplanned service interruption for electronic submittal. SMRs must be signed and certified as required by section V of the Standards Provisions (Attachment D). The Discharger shall maintain sufficient staffing and resources to ensure it submits SMRs that are complete and timely. This includes provision for training and supervision of individuals on how to prepare and submit SMRs.

- 2. The Discharger shall report in the SMR the results for all monitoring specified in this MRP under sections III through IV. The Discharger shall submit SMRs including the results of all required monitoring using USEPA-approved test methods or other test methods specified in this Order. SMRs are to include all new monitoring results obtained since the last SMR was submitted. If the Discharger monitors any pollutant more frequently than required by this Order, the results of this monitoring shall be included in the calculations and reporting of the data submitted in the SMR.
- 3. Monitoring periods and reporting for all required monitoring shall be completed according to the following schedule:

Table E-10. Monitoring Periods and Reporting Schedule

Sampling Frequency	Monitoring Period Begins On	Monitoring Period	SMR Due Date
Continuous	Permit effective date	All	First day of second calendar month following month of sampling.
Daily	Permit effective date	(Midnight through 11:59 PM) or any 24-hour period that reasonably represents a calendar day for purposes of sampling.	First day of second calendar month following month of sampling.
Weekly	Sunday following permit effective date or on permit effective date if on a Sunday	Sunday through Saturday	First day of second calendar month following month of sampling.
Monthly	First day of calendar month following permit effective date or on permit effective date if that date is first day of the month	1st day of calendar month through last day of calendar month	First day of second calendar month following month of sampling.
Quarterly	Closest of January 1, April 1, July 1, or October 1 following (or on) permit effective date	January 1 through March 31 April 1 through June 30 July 1 through September 30 October 1 through December 31	May 1 August 1 November 1 February 1
Semiannually	Closest of January 1 or July 1 following (or on) permit effective date	January 1 through June 30 July 1 through December 31	August 1 February 1
Once during the permit term	Permit effective date	Permit term	No later than 180 days prior to the expiration date of this Order

4. **Reporting Protocols.** The Discharger shall report with each sample result the applicable reported Minimum Level (reported ML, also known as the Reporting Level, or RL) and

the current Method Detection Limit (MDL), as determined by the procedure in 40 CFR part 136.

The Discharger shall report the results of analytical determinations for the presence of chemical constituents in a sample using the following reporting protocols:

- a. Sample results greater than or equal to the reported ML shall be reported as measured by the laboratory (i.e., the measured chemical concentration in the sample).
- b. Sample results less than the reported ML, but greater than or equal to the laboratory's MDL, shall be reported as "Detected, but Not Quantified," or DNQ. The estimated chemical concentration of the sample shall also be reported.
 - For the purposes of data collection, the laboratory shall write the estimated chemical concentration next to DNQ. The laboratory may, if such information is available, include numerical estimates of the data quality for the reported result. Numerical estimates of data quality may be percent accuracy (± a percentage of the reported value), numerical ranges (low to high), or any other means considered appropriate by the laboratory.
- Sample results less than the laboratory's MDL shall be reported as "Not Detected," or ND.
- d. Dischargers are to instruct laboratories to establish calibration standards so that the ML value (or its equivalent if there is differential treatment of samples relative to calibration standards) is the lowest calibration standard. At no time is the Discharger to use analytical data derived from extrapolation beyond the lowest point of the calibration curve.
- 5. Compliance Determination. Compliance with effluent limitations for reportable pollutants shall be determined using sample reporting protocols defined above and in Attachment A of this Order. For purposes of reporting and administrative enforcement by the San Diego Water Board and State Water Board, the Discharger shall be deemed out of compliance with effluent limitations if the concentration of the reportable pollutant in the monitoring sample is greater than the effluent limitation and greater than or equal to the reported ML.
- 6. **Multiple Sample Data.** When determining compliance with a measure of central tendency (arithmetic mean, geometric mean, median, etc.) of multiple sample analyses and the data set contains one or more reported determinations of DNQ or ND, the Discharger shall compute the median in place of the arithmetic mean in accordance with the following procedure:
 - a. The data set shall be ranked from low to high, ranking the reported ND determinations lowest, DNQ determinations next, followed by quantified values (if any). The order of the individual ND or DNQ determinations is unimportant.
 - b. The median value of the data set shall be determined. If the data set has an odd number of data points, then the median is the middle value. If the data set has an even number of data points, then the median is the average of the two values around the middle unless one or both of the points are ND or DNQ, in which case the median value shall be the lower of the two data points where DNQ is lower than a value and ND is lower than DNQ.

- 7. The Discharger shall submit SMRs in accordance with the following requirements:
 - a. The Discharger shall arrange all reported data in a tabular format. The data shall be summarized to clearly illustrate whether the facility is operating in compliance with interim and/or final effluent limitations. The Discharger is not required to duplicate the submittal of data that is entered in a tabular format within CIWQS. When electronic submittal of data is required and CIWQS does not provide for entry into a tabular format within the system, the Discharger shall electronically submit the data in a tabular format as an attachment.
 - b. The Discharger shall attach a cover letter to the SMR. The information contained in the cover letter shall clearly identify violations of the waste discharge requirements; discuss corrective actions taken or planned; and the proposed time schedule for corrective actions. Identified violations must include a description of the requirement that was violated and a description of the violation.

C. Discharge Monitoring Reports (DMRs)

The DMRs are USEPA reporting requirements. The Discharger shall electronically certify and submit DMRs together with SMRs using Electronic Self-Monitoring Reports (eSMR) module eSMR 2.5 or any upgraded version. Electronic DMRs submittal shall be in addition to electronic SMR submittal. Information about electronic DMRs submittal is available at the DMR website at:

http://www.waterboards.ca.gov/water_issues/programs/discharge_monitoring.

D. Other Reports

The following reports are required under Special Provisions (sections VI.A and VI.C of this Order), sections I, III, IV, V, and VI of this MRP, and the California Code of Regulations (CCR). The reports shall be submitted to the San Diego Water Board using the State Water Board's CIWQS program website, unless otherwise noted. The reports must be signed and certified as required by section V of the Standards Provisions (Attachment D). The CIWQS website will provide additional information for SMR submittal in the event of a planned or unplanned service interruption for electronic submittal.

Table E-11. Other Reports

Report	Location of requirement	Due Date
ROWD (for reissuance)	Section VI.A.2.f	No later than 180 days before the Order expiration date ¹
Treatment Plant Capacity Report	Section VI.C.5.a	Four years prior to reaching plant design capacity ¹
Annual Pretreatment Report	Section VI.C.5.b.iv	Annually no later than March 1
Annual Biosolids Report	Section VI.C.5.c.viii	Annually no later than February 19
DMR-QA Study	Section I.H of this MRP	Annually no later than December 31 ²
Initial Investigation TRE Work Plan	Section III.C.6 of this MRP	Within 90 days after adoption of this Order
Sediment Monitoring Work Plan	Section IV.4 of this MRP	Within 180 days of the effective date of this Order
Receiving Water Monitoring Report	Section IV.E.1 of this MRP	No later than 180 days prior to the expiration date of this Order
State of the Ocean Report	Section IV.E.3 of this MRP	No later than 180 days prior to the expiration date of this Order
Kelp Bed Canopy Report	Section V.A of this MRP	Annually no later than October 1
CCAP	Section VI.A of this MRP	No later than three years of the effective date of this Order
Plume Tracking Monitoring Plan Work Plan	Section VI.B.2 of this MRP	No later than June 30, 2019

Report	Location of requirement	Due Date
Plume Tracking Monitoring Plan	Section VI.B.3 of this MRP	As specified in the Plume Tracking Monitoring Plan Work Plan

Submit in person or by mail to the San Diego Water Board office (2375 Northside Drive. Suite 100, San Diego, CA 92108) or by email at SanDiego@waterboards.ca.gov.

 $^{^{2}\,}$ See section I.H. of this MRP for instructions on how to submit the study.

ATTACHMENT F - FACT SHEET

CONTENTS

I.	Per	mit Information	F-3
II.		cility Description	
	A.	Description of Wastewater and Biosolids Treatment and Controls	
	B.	Discharge Points and Receiving Waters	
	C.	Summary of Existing Requirements and Self-Monitoring Report (SMR) Data	
	D.	Compliance Summary	F-10
	E.	Planned Changes	
III.	Apr	olicable Plans, Policies, and Regulations	
	Α.	Legal Authorities	
	B.	California Environmental Quality Act (CEQA)	F-12
	C.	State and Federal Laws, Regulations, Policies, and Plans	F-12
	D.	Impaired Water Bodies on the CWA section 303(d) List	F-14
	E.	Other Plans, Policies and Regulations	
IV.	Rat	ionale for Effluent Limitations and Discharge Specifications	
	Α.	Discharge Prohibitions	
	B.	Technology-Based Effluent Limitations (TBELs)	
		1. Scope and Authority	
		Applicable Technology-Based Effluent Limitations	
	C.	Water Quality-Based Effluent Limitations (WQBELs)	
	О.	Scope and Authority	
		Applicable Beneficial Uses and Water Quality Criteria and Objectives	
		Determining the Need for WQBELs	
		4. WQBEL Calculations	
		5. Whole Effluent Toxicity (WET)	
	D.	Final Effluent Limitations	
	υ.	Satisfaction of Anti-Backsliding Requirements	
		Satisfaction of Antidegradation Policies	
		Stringency of Requirements for Individual Pollutants	
	E.	Interim Effluent Limitations – Not Applicable	
	F.	Land Discharge Specifications – Not Applicable	
	G.	Recycling Specifications – Not Applicable	
V.	_	ionale for Receiving Water Limitations	
VI.		ionale for Provisions	
۷۱.	A.	Standard Provisions	
	л. В.	Special Provisions	
	D .	· ' · · · _ · · · ·	
		Reopener Provisions Special Studies and Additional Monitoring Requirements	
		Special Studies and Additional Monitoring Requirements Best Management Practices and Pollution Prevention	
		4. Construction, Operation, and Maintenance Specifications	
		Other Special Provisions – Not Applicable Compliance Schedules – Not Applicable	
\/11	Dat	1	
VII.		ionale for Monitoring and Reporting Requirements	
	A.	Core Monitoring Requirements	
		1. Influent Monitoring	
		2. Effluent Monitoring	F-39

		3. Whole Effluent Toxicity Testing Requirements	
	B.	Receiving Water Monitoring Requirements	
		1. Surf Zone Water Quality Monitoring Requirements	
		2. Near Shore and Offshore Water Quality Monitoring Requirements	
		3. Benthic Monitoring Requirements	
		4. Fish and Macroinvertebrate Monitoring Requirements	
	<u> </u>	5. Groundwater – Not Applicable	
	C.	Regional Monitoring Requirements	
		1. Kelp Bed Canopy Monitoring Requirements	
	D.	2. Southern California Bight Regional Monitoring Program Participation Requirements	
	D. E.	Other Monitoring Requirements	
\/III		lic Participation	
V 111.	A.	Notification of Interested Parties	
	л. В.	Written Comments	
	C.	Public Hearing	
	D.	Reconsideration of Waste Discharge Requirements	
	E.	Information and Copying	
	F.	Register of Interested Persons	
	G.	Additional Information	
		TABLES	
Tabl	o E-′	1. Facility Information	E-3
		2. Facilities Tributary to the EOO	
		3. Historical Effluent Limitations and Monitoring Data at Monitoring Location M-001 ¹	
		4. Historical Effluent Limitations and Monitoring Data at Monitoring Location M-002 ¹	
		5. Historical Effluent Limitations and Monitoring Data at Monitoring Location M-004 ¹	
		6. Basin Plan Beneficial Uses	
Tabl	e F-7	7. Ocean Plan Beneficial Uses	.F-13
Tabl	e F-8	3. Summary of TBELs Based on Secondary Treatment Standards ¹	F-17
Tabl	e F-9	9. Summary of TBELs on Table 2 of the Ocean Plan1	F-17
		10. RPA Results Summary ¹	
Tabl	e F-′	11. Pollutants Having Background Concentrations	.F-24
Tabl	e F-1	12. Example Parameter Water Quality Objectives ¹	.F-25
Tabl	e F-′	13. Summary of WQBELs at Monitoring Location M-0041	.F-25
Tabl	e F-′	14. Summary of Performance Goals at Monitoring Location M-004 ¹	.F-26

ATTACHMENT F - FACT SHEET

As described in section II.B of this Order, the California Regional Water Quality Control Board, San Diego Region (San Diego Water Board) incorporates this Fact Sheet as findings of the San Diego Water Board supporting the issuance of this Order. This Fact Sheet includes the legal requirements and technical rationale that serve as the basis for the requirements of this Order.

This Order has been prepared under a standardized format to accommodate a broad range of discharge requirements for Dischargers in California. Only those sections or subsections of this Order that are specifically identified as "not applicable" have been determined not to apply to this Discharger. Sections or subsections of this Order not specifically identified as "not applicable" are fully applicable to this Discharger.

I. PERMIT INFORMATION

The following table summarizes administrative information related to the Facility.

Table F-1. Facility Information

_	Table F-1. Facility Information		
WDID	9 000000030		
Discharger	Encina Wastewater Authority (EWA)		
Name of Facility	Encina Ocean Outfall (EOO)		
	Encina Water Pollution Control Facility (EWPCF)	6200 Avenida Encinas Carlsbad, CA 92011 San Diego County	
Facility Address	Meadowlark Water Reclamation Plant (MWRP)	7941 Corintia Street Carlsbad, CA 92009 San Diego County	
	Carlsbad Water Reclamation Facility (CWRF)	6220 Avenida Encinas Carlsbad, CA 92011 San Diego County	
Facility Contact, Title and Phone	Michael F. Steinlicht, General Manager, 760-268-8847		
Authorized Person to Sign and Submit Reports	Michael F. Steinlicht, General Manager, 760-268-8847		
Mailing Address	6200 Avenida Encinas, Carlsbad, CA 92011-92011		
Billing Address	Same as mailing address		
Type of Facility	Publicly-Owned Treatment Works (POTW)		
Major or Minor Facility	Major		
Threat to Water Quality	1		
Complexity	A		
Pretreatment Program	Υ		
Recycling Requirements	Producer and Distributor (regulated under separate waste discharge requirements (WDRs))		
Facility Permitted Flow	 EWPCF – 40.5 million gallons per day (MGD) MWRP – 5 MGD CWRF – 0.2 MGD Combined Discharge to EOO, including discharges from the EWPCF, the MWRP, and the CWRF 43.3 MGD (May through October) 52.6 MGD (November through April) 		

Facility Design Flow	 EWPCF – 40.5 MGD (secondary treatment design capacity) MWRP – 5 MGD (design capacity) CWRF – 0.2 MGD (maximum brine discharge) EOO - 75 MGD 		
Watershed Pacific Ocean			
Receiving Water	Pacific Ocean		
Receiving Water Type Ocean waters			

A. The Encina Wastewater Authority (EWA or Discharger) is a public joint powers authority established pursuant to California Government Code section 6500 et seq. and owned by the following member agencies: City of Carlsbad, City of Vista, City of Encina, Buena Sanitation District (a subsidiary of City of Vista), Vallecitos Water District, and Leucadia Wastewater District. The EWA is the owner and operator of the Encina Ocean Outfall (EOO) and the Encina Water Pollution Control Facility (EWPCF), a POTW. The Carlsbad Municipal Water District, a subsidiary of the City of Carlsbad, independently owns the Carlsbad Water Reclamation Facility (CWRF), a POTW, which is operated by the EWA. The Vallecitos Water District independently owns and operates the Meadowlark Water Reclamation Plant (MWRP), a POTW, and the MWRP land outfall structure, prior to connection with the EOO. The Discharger holds the Vallecitos Water District responsible for meeting this Order's requirements for the MWRP and land outfall structure. The EWPCF, the CWRF, the MWRP, the land outfall for the MWRP, and the EOO are collectively referred to as the Facilities.

For the purposes of this Order, references to the "discharger" or "permittee" in applicable federal and State laws, regulations, plans, or policy are held to be equivalent to references to the Discharger herein.

- **B.** The Facilities discharge wastewater through the EOO to the Pacific Ocean, a water of the U.S. The Discharger was previously regulated by Order No. R9-2011-0019 and National Pollutant Discharge Elimination System (NPDES) Permit No. CA0107395 adopted on April 13, 2011 and expired on June 1, 2016. Attachment B provides a map of the area around the Facilities. Attachment C provides flow schematics of the EWPCF, the CWRF, and the MWRP.
- C. The Discharger filed a Report of Waste Discharge (ROWD) and submitted an application for reissuance of its WDRs and NPDES permit on December 3, 2015. The application was deemed complete on December 30, 2015. A site visit was conducted on February 7 and March 7, 2018 to observe operations and collect additional data to develop permit limitations and requirements for waste discharge.
- D. Regulations at title 40 of the Code of Federal Regulations (40 CFR) section 122.46 limit the duration of NPDES permits to a fixed term not to exceed five years. Accordingly, Table 3 of this Order limits the duration of the discharge authorization. However, pursuant to California Code of Regulations (CCR), title 23, section 2235.4, the terms and conditions of an expired permit are automatically continued pending reissuance of the permit if the Discharger complies with all federal NPDES requirements for continuation of expired permits.

¹ Memorandum of Understanding between Encina Wastewater Authority and Vallecitos Water District to Ensure the Meadowlark Water Reclamation Plant's Continued Compliance with the National Pollutant Discharge Elimination Permit Issued to the Encina Wastewater Authority of the Encina Ocean Outfall, dated May 24, 2006, submitted to the San Diego Water Board on April 26, 2018.

II. FACILITY DESCRIPTION

A. Description of Wastewater and Biosolids Treatment and Controls

The Facilities provides wastewater treatment to a population of approximately 411,000 residents within the boundaries of the EWA member agencies. Each EWA member agency owns, operates, and maintains its own sanitary sewer system which conveys wastewater to the MWRP or the EWPCF. The EWA does not own any portion of a sanitary sewer system. There are four non-categorical significant industrial users and 18 categorical industrial users within the areas served by the MWRP and the EWPCF.

1. EWA - Encina Water Pollution Control Facility (EWPCF)

The EWPCF is located at 6200 Avenida Encinas in Carlsbad, California, approximately one-third mile from the ocean near the mouth of Canyon de las Encinas.

Wastewater treatment unit operations and processes at the EWPCF consist of bar screening, peroxide addition, grit removal, primary sedimentation, biological treatment using activated sludge, and secondary clarification. The EWPCF also has disinfection (chlorination) capabilities limited to the capacity necessary to disinfect secondary-treated effluent currently reused onsite at the EWPCF. Solids treatment unit operations and processes consist of dissolved air flotation (DAF) thickening, anaerobic digestion, mechanical dewatering (centrifuges), and heat drying. According to the *Certification of the Design Capacity of the Existing Encina Water Pollution Control Facility*, dated June 29, 2010 and included in the Discharger's 2010 ROWD, "the design capacity of the existing EWPCF is adequate to treat an average annual 40.5 MGD liquid and 43.3 MGD solids flow."

Up to 7 MGD of secondary-treated effluent is diverted to the CWRF, up to 1 MGD is diverted to the Gafner Water Reclamation Plant (GWRP)², and up to 6.8 MGD is used onsite at the EWPCF³. All other effluent from the EWPCF is discharged to the Pacific Ocean through the EOO. In 2017, the reported average daily flow from the EWPCF to the EOO was 22.6 MGD.

All solids separated from wastewater at the EWPCF are treated onsite to meet 40 CFR part 503 requirements. Solids and biosolids collected at the EWPCF may be trucked to landfills in San Diego County, California; trucked to land application sites in Yuma County, Arizona; or used in an application approved by the Executive Officer. Biosolids which are land applied are shipped by a contractor for application in Arizona.

2. Vallecitos Water District - Meadowlark Water Reclamation Plant (MWRP)

The MWRP is located at 7941 Corintia Street in Carlsbad, California, approximately 5.5 miles east of the EWPCF. The MWRP accepts raw wastewater from the Vallecitos Water District's sanitary sewer system. The MWRP is a "skimming" water reclamation facility (i.e., the MWRP only "skims" or extracts enough raw wastewater needed for reclamation purposes from the Vallecitos Water District's sanitary sewer system). Wastewater not skimmed by the MWRP flows to the EWPCF for treatment.

² The GWRP is currently regulated by separate WDRs, Order No. R9-2004-0223, Waste Discharge Requirements for Leucadia Wastewater District Forest R. Gafner Water Reclamation Plant San Diego County, adopted September 8, 2004.

³ Secondary-treated effluent is used onsite at the EWPCF for the sand filter influent, heat drying process, centrifuge centrate dilution water, hose down water, chemical batching, and balance seal water (up to 1.3 MGD); for the cogeneration facility cooling (up to 1.5 MGD); for the odor reduction facilities (up to 1.8 MGD); and for the DAF tanks (up to 2.2 MGD).

Wastewater treatment unit operations and processes at the MWRP consist of inline sewage grinding, grinding with augers, primary sedimentation, roughing filtration, biological treatment using activated sludge, secondary clarification, tertiary filtration, and chlorine disinfection.

The tertiary-treated wastewater from the MWRP distributed to reuse sites is currently regulated by separate WDRs under Order No. R9-2007-0018.

Effluent that is not recycled, such as effluent not meeting CCR title 22 water recycling requirements or excess tertiary-treated effluent, is conveyed through the Meadowlark land outfall (also referred to as a failsafe outfall), which connects to the EOO and the Pacific Ocean. According to the 2015 ROWD, the daily average capacity for the MWRP is 5 MGD. The reported average daily flow from the MWRP to the EOO in 2017 was 1.4 MGD.

All solids separated from wastewater at the MWRP are conveyed to the EWPCF for treatment.

3. Carlsbad Municipal Water District - Carlsbad Water Reclamation Facility (CWRF)

The CWRF is located at 6220 Avenida Encinas in Carlsbad, California, adjacent to the EWPCF. The CWRF is a "skimming" water reclamation facility (i.e., the CWRF only "skims" or extracts enough secondary-treated effluent needed for reclamation purposes from the EWPCF). Since the adoption of the previous order (Order No. R9-2011-0019), the CWRF production rate for recycled water increased from 4 MGD to 7 MGD. Secondary-treated effluent not skimmed from the EWPCF for tertiary treatment is discharged to the EOO.

Wastewater treatment unit operations and processes at the CWRF consist of continuous backwash granulated media filtration, microfiltration or ultrafiltration (MF/UF), reverse osmosis (RO) membrane filtration (typically bypassed), decarbonation (typically bypassed), chlorine disinfection, and solids thickening. MF/UF backwash, along with other backwash from other CWRF processes, is thickened and returned to the EWPCF for treatment and disposal.

The tertiary-treated wastewater from the CWRF distributed to reuse sites is currently regulated by separate WDRs under Order No. R9-2016-0183.

Up to 0.2 MGD of waste brine from the RO process at the CWRF may be discharged directly to the ocean through the EOO or to the EWPCF's aeration basins. Source water that is not recycled, such as effluent not meeting CCR title 22 water recycling requirements, is discharged to the EWPCF's aeration basins. There were no reported flows from the CWRF to the EOO during the term of previous order (Order No. R9-2011-0019).

4. Leucadia Wastewater District - Gafner Water Reclamation Plant (GWRP)

The Leucadia Wastewater District (LWD), a member agency of the EWA, independently owns and operates the GWRP located at 1960 La Costa Avenue in Leucadia, California, approximately 3.5 miles southeast of the EWPCF. A portion of secondary-treated effluent from the EWPCF is diverted to the GWRP to produce up to 1 MGD of recycled water. The tertiary-treated wastewater from the GWRP distributed to reuse sites is currently regulated by separate WDRs under Order No. R9-2004-0223.

Wastewater treatment unit operations and processes at the GWRP consist of filtration and chlorine disinfection.

Solids and other waste stream flows from the GWRP, including effluent not meeting CCR title 22 water recycling requirements, are discharged back to the sanitary sewer system and subsequently conveyed to and treated at the EWPCF. The GWRP is not connected to the EOO.

5. City of Vista - Shadowridge Water Reclamation Plant (SWRP)

The City of Vista, a member agency of the EWA, independently owns the SWRP, which is located at 2525 Lupine Hills Road in Vista, California approximately 6 miles northeast of the EWPCF. When it operated, the SWRP was a water recycling plant. Effluent from the SWRP not distributed to reuse sites was discharged to the EOO. The previous Orders included the discharge from the SWRP to the EOO.

The SWRP ceased operations in 2005. Since that time, the City of Vista has removed some of the equipment from the SWRP, and the SWRP has been disconnected from the EOO. The City of Vista uses the basins remaining at the site as temporary storage for raw sewage from the sewage collection system during emergencies or capital improvement projects. By letter dated April 16, 2018, the Discharger requested that the San Diego Water Board remove the SWRP from the NPDES Permit No. CA0107395. Given that the SWRP is no longer connected to the EOO and the Discharger submitted a request to remove the SWRP, this Order does not provide coverage for discharges from the SWRP to the EOO.

6. EWA - Encina Ocean Outfall (EOO)

Table F-2 summarizes the current design, permitted, and reported daily average flows to the EOO.

			1							
		Current	Permitted		Report	ed Average Daily Flows				
Discharge Facility	Nature of Discharge	Design Flow	Flow to the EOO	2012	2013	2014	2015	2016	2017	
		MGD								
EWPCF ¹	Secondary-treated Effluent	40.5	40.5	24.03	22.45	21.59	20.49	21.26	22.65	
MWRP	Tertiary-treated Effluent	5	5 ²	1.15	0.78	0.77	0.71	0.63	1.43	
CWRF	Waste Brine	0.2	0.23	0	0	0	0	0	0	
EOO	Secondary- and Tertiary-treated Effluent, and Waste Brine	75	4	23.00	21.25	20.08	19.83	19.69	21.14	

Table F-2. Facilities Tributary to the EOO

- ¹ For the EWPCF, the reported daily average flows include secondary-treated effluent used onsite.
- ² As noted in section II.A.2 of this Fact Sheet, the MWRP is a skimming facility and only skims enough raw wastewater to meet the recycled water demands. The Meadowlark land outfall is the failsafe outfall and is only utilized for effluent that is not recycled (e.g., effluent not meeting CCR title 22 water recycling requirements).
- In previous order (Order No. R9-2011-0019), the flow prohibition for the CWRF was set at 4 MGD, which includes the CWRF effluent that is not recycled (e.g., effluent not meeting CCR title 22 water recycling requirements) in addition to the waste brine. However, as noted in section II.A.3 of this Fact Sheet, up to 0.2 MGD of CWRF waste brine is discharged through the EOO, while the CWRF effluent that is not recycled is discharged back to the EWPCF's aeration basins. Thus, this Order corrects the discharge flow from 4.0 MGD (the original production rate for recycled water at the CWRF) to 0.2 MGD (waste brine from the RO process at the CWRF) and replaces the flow prohibition with a flow limitation.
- ⁴ During dry-weather months (May to October) the calendar-monthly average flow rate shall not exceed 43.3 MGD. During wet-weather months (November to April) the calendar-monthly average flow rate shall not exceed 52.6 MGD.

This Order carries over the dry-weather (May through October) monthly average flow limitation of 43.3 MGD and wet-weather (November through April) monthly average flow limitation of 52.6 MGD from Order No. R9-2011-0019. The dry-weather flow limitation was used in calculations for ocean outfall dilution factors, effluent limitations, and performance goals.

Based on the historical flow data shown in Table F-2, the average flows from all three facilities is less than the dry-weather monthly average flow limitation of 43.3. MGD. Also, the *Certification of the Capacity and Condition of the Encina Ocean Outfall Encina Water Pollution Control Facility* (dated November 13, 2015 and included with the 2015 ROWD) concluded that the existing EOO is in good condition and projected flows to the EOO by 2040 are expected to be approximately 35 MGD. Given this, the Discharger is projected to meet the dry-weather monthly average flow limitation for the EOO.

B. Discharge Points and Receiving Waters

The Discharger owns and operates the EOO which begins at the EWPCF and extends southwesterly from the mouth of Canyon de las Encinas approximately 7,800 feet offshore to a depth of approximately 165 feet. The EOO consists of an original 5,500-feet section of 48-inch reinforced concrete pipe and a 2,300-feet extension of 72-inch diameter reinforced concrete pipe. The final 800 feet of the 72-inch extension is the diffuser, collinear with the rest of the outfall and extending to a depth of approximately 168 feet below mean lower low water (MLLW). The diffuser has 44 2.5-inch diameter ports, 44 2.75-inch diameter ports, 48 3-inch diameter ports, and two 4-inch diameter ports.

The Certification of the Capacity and Condition of the Encina Ocean Outfall Encina Water Pollution Control Facility (dated November 13, 2015 and included with the 2015 ROWD) concluded that the existing EOO is in good condition and the 75 MGD design capacity is adequate for currently projected peak flows through 2025 at a minimum, and through 2040 with improvements to the Facilities.

C. Summary of Existing Requirements and Self-Monitoring Report (SMR) Data

Effluent limitations contained in Order No. R9-2011-0019 for discharges from the EWPCF and the MWRP and representative monitoring data obtained at Monitoring Locations M-001, M-002, and M-004 are as follows:

Table F-3. Historical Effluent Limitations and Monitoring Data at Monitoring Location M-001¹

Parameter		Effluent Limitation			Monitoring Data (From June 2011 To April 2018)		
	Units	Average Monthly	Average Weekly	Instantaneous Maximum	Highest Average Monthly Discharge	Highest Average Weekly Discharge	Highest Instantaneous Discharge
Carbonaceous Biochemical	milligram per liter (mg/L)	25	40		31	50	
Oxygen Demand (5-day @ 20 degrees Celsius (°C)) (CBOD ₅)	pounds per day (lbs/day)	8,4002	14,000²		6,234	9,915	
	% Removal	≥85			90³		
Total Suspended Solids (TSS)	mg/L	30	45		63	111	
	lbs/day	10,000 ²	15,000 ²		13,024	24,967	
	% Removal	≥85			80 ³		

		E	ffluent Lim	nitation	Monitoring Data (From June 2011 To April 2018		
Parameter	Units	Average Monthly	Average Weekly	Instantaneous Maximum	Highest Average Monthly Discharge	Highest Average Weekly Discharge	Highest Instantaneous Discharge
Oil and	mg/L	25	40	75	50	140	140
Grease	lbs/day	8,400 ²	14,000 ²	25,000 ¹	10,484	29,558	29,558
Settleable Solids	milliliter per liter (ml/L)	1.0	1.5	3.0	0.4	1.0	2.5
Turbidity	nephelometric turbidity unit (NTU)	75	100	225	5.7	27	32
рН	standard units			$6.0 - 9.0^4$			7.25 - 7.964

- See Attachment A for definitions of abbreviations and a glossary of common terms used in this Order.
- CBOD₅, TSS, and oil and grease mass emission rate (MER) effluent limitations are based on the permitted flow rate for the EWPCF (40.5 MGD).
- ³ Minimum value.
- ⁴ Instantaneous minimum and maximum value.

Table F-4. Historical Effluent Limitations and Monitoring Data at Monitoring Location M-002¹

		E	Effluent Limitation (Monitoring Data om June 2011 To April 2018)		
Parameter	Units	Average Monthly	Average Weekly	Instantaneous Maximum	Highest Average Monthly Discharge	Highest Average Weekly Discharge	Highest Instantaneous Discharge	
	mg/L	25	40		4.4	5.7		
CBOD₅	lbs/day	1,0002	1,700 ²		2184	2184		
CBOD5	% Removal	≥85			98 ³			
	mg/L	30	45		12.1	12.1		
TSS	lbs/day	1,300 ²	1,900 ²		69	119		
100	% Removal	≥85	-		95³			
Oil and	mg/L	25	40	75	<5.7	<5.7	<5.0	
Grease	lbs/day	1,0002	1,700 ²	3,100 ¹	<1,002.65	<1,002.65	<1,002.65	
Settleable Solids	ml/L	1.0	1.5	3.0	0.13	0.2	0.2	
Turbidity	NTU	75	100	225	5.0	5.7	5.7	
рН	standard units			6.0 - 9.04			6.3 - 7.44	

- See Attachment A for definitions of abbreviations and a glossary of common terms used in this Order.
- ² CBOD₅, TSS, and oil and grease MER effluent limitations are based on the permitted flow rate for the MWRP (5 MGD).
- ³ Minimum value.
- ⁴ Minimum and maximum value.

		ı	Effluent Limitation ¹ (From			Monitoring Data 1 June 2011 To April 2018)		
Parameter	Units	6-Month Median	Maximum Daily	Instantaneous Maximum	Highest Average 6-Month Median	Highest Daily Discharge	Highest Instantaneous Discharge	
Chlorine, Total Residual	microgram per liter (µg/L)	290	1,200	8,700	233	1017	5,000	
	lbs/day	100	420	3,100	48	184	1,060	
Chronic Toxicity ²	Toxic Units Chronic (TUc)	-	145			71.4		

¹ See Attachment A for definitions of abbreviations and a glossary of common terms used in this Order.

D. Compliance Summary

As of April, 2018, the Discharger has reported the following violations of Order No. R9-2011-0019.

- 1. In March and April 2018, the EWPCF experienced a single operation upset (SOU) that resulted in the following effluent exceedances:
 - a. The average weekly effluent limitation of 45 mg/L for TSS was exceeded on March 17, March 31, and April 7, with reported values of 109.3, 111.5, and 51.1 mg/L, respectively.
 - b. The average weekly effluent limitation of 15,000 lbs/day for TSS was exceeded on March 17 and March 31, with reported values of 21,469 and 23,967 lbs/day, respectively.
 - c. The average monthly effluent limitation of 30 mg/L for TSS was exceeded on March 31, with a reported value of 63.5 mg/L.
 - d. The average monthly effluent limitation of 10,000 lbs/day for TSS was exceeded on March 31, with a reported value of 13,024 lbs/day.
 - e. The minimum average monthly percent removal for TSS of 85% was not met on March 31, with a reported value of 79.6%.
 - f. The average weekly effluent limitation of 40 mg/L for CBOD₅ was exceeded on March 17, with a reported value of 50.3 mg/L.
 - g. The average monthly effluent limitation of 25 mg/L for CBOD₅ was exceeded on March 31, with a reported value of 30.5 mg/L.
- 2. Order No. R9-2011-0019, section III.D prohibits discharges from the EWPCF in excess of a daily average flow rate of 40.5 MGD. On February 28, 2017, the Discharger reported a flow rate of 40.91 MGD.
- 3. Order No. R9-2011-0019, Attachment E, section IV.A.1, Table E-3 states that CBOD5 shall be sampled three days per week at Monitoring Locations M-001 and M-002.

² Chronic toxicity expressed as Chronic Toxicity Units (TUc) = 100/NOEL, where NOEL (No Observed Effect Level) is expressed as the maximum percent effluent or receiving water that causes no observable effect on a test organism.

- a. The August 2011 monthly monitoring report only included two monitoring results for CBOD₅ for the week of August 21 at Monitoring Location M-001.
- b. The January 2012 monthly monitoring report only included two monitoring results for CBOD5 for the week of January 15 at Monitoring Locations M-001 and M-002.
- 4. Order No. R9-2011-0019, Attachment E, section IV.A.1, Table E-3 states that TSS shall be sampled five days per week at Monitoring Location M-002. The November 2011 monthly monitoring report only included three monitoring results for TSS for the week of November 6 and November 13 at Monitoring Location M-002.
- 5. Order No. R9-2011-0019, Attachment E, section IV.A.1, Table E-3 states that settleable solids and turbidity shall be sampled once per week at Monitoring Location M-002. The March 2014 monthly monitoring report didn't include any monitoring results for settleable solids and turbidity for the week of March 12 at Monitoring Location M-002.
- 6. Order No. R9-2011-0019, Attachment E, section IV.A.1, Table E-3 states that oil and grease shall be sampled once per month at Monitoring Locations M-001 and M-002.
 - a. The September 2015 monthly monitoring report didn't include any monitoring results for settleable solids and turbidity at Monitoring Locations M-001 and M-002.
 - b. The November 2015 monthly monitoring report didn't include any monitoring results for settleable solids and turbidity at Monitoring Location M-002.
 - c. The December 2015 monthly monitoring report didn't include any monitoring results for settleable solids and turbidity at Monitoring Location M-002.
 - d. The January 2016 monthly monitoring report didn't include any monitoring results for settleable solids and turbidity at Monitoring Location M-002.
- 7. Order No. R9-2011-0019, Attachment E, section X.B.3, Table E-15 states the due dates for monthly monitoring reports.
 - a. The first quarter 2016 monitoring report was submitted late.
 - b. The March 2016 monthly monitoring report was submitted late.
- 8. Order No. R9-2011-0019, section III.A states that discharge of waste to a location other than the EOO is prohibited.
 - a. On February 29, 2012, 3,000 gallons of chlorinated secondary-treated wastewater spilled from an irrigation line at the EWPCF, of which 2,600 gallons was recovered and 400 gallons entered the Encinitas Creek Flood Control Channel.
 - b. On May 19, 2012, 450 gallons of chlorinated secondary-treated wastewater spilled from an irrigation line at the EWPCF and entered the Encinitas Creek Flood Control Channel.
- 9. Order No. R9-2011-0019, Attachment E, section X.B.4 states that the Discharger shall not use a minimum level (ML) that is greater than that specified in Appendix II of the Ocean Plan. In the first quarter 2016 monitoring report, the Discharger reported a ML that is greater than the ML specified in Appendix II of the Ocean Plan for at least seven constituents.

E. Planned Changes

The Discharger has not indicated that they have any planned capital improvement projects scheduled to occur within the term of this Order.

III. APPLICABLE PLANS, POLICIES, AND REGULATIONS

The requirements contained in this Order are based on the requirements and authorities described in this section.

A. Legal Authorities

This Order serves as WDRs pursuant to article 4, chapter 4, division 7 of the California Water Code (Water Code) (commencing with section 13260). This Order is also issued pursuant to section 402 of the federal Clean Water Act (CWA) and implementing regulations adopted by the U. S. Environmental Protection Agency (USEPA) and chapter 5.5, division 7 of the Water Code (commencing with section 13370). It shall serve as an NPDES permit authorizing the Discharger to discharge into waters of the U.S. at the discharge location described in Table 2 subject to the WDRs in this Order.

B. California Environmental Quality Act (CEQA)

Under Water Code section 13389, this action to adopt an NPDES permit is exempt from the provisions of chapter 3 of CEQA, (commencing with section 21100) of division 13 of the Public Resources Code.

C. State and Federal Laws, Regulations, Policies, and Plans

1. Water Quality Control Plan. The San Diego Water Board adopted a Water Quality Control Plan for the San Diego Basin (Basin Plan) on September 8, 1994 that designates beneficial uses, establishes water quality objectives, and contains implementation programs and policies to achieve those objectives for the Pacific Ocean and other receiving waters addressed through the plan. Subsequent revisions to the Basin Plan have also been adopted by the San Diego Water Board and approved by the State Water Resources Control Board (State Water Board). Beneficial uses applicable to the Pacific Ocean specified in the Basin Plan are summarized in Table F-6:

Discharge Point	Receiving Water Name	Beneficial Use(s)
001	Pacific Ocean	Industrial service supply (IND); navigation (NAV); water contact recreation (REC-1); non-contact recreation (REC-2); commercial and sport fishing (COMM); preservation of biological habitats of special significance (BIOL); wildlife habitat (WILD); rare, threatened, or endangered species (RARE); marine habitat (MAR); aquaculture (AQUA); migration of aquatic organisms (MIGR); spawning, reproduction, and/or early development (SPWN); and shellfish harvesting (SHELL).

Table F-6. Basin Plan Beneficial Uses

In order to protect the beneficial uses, the Basin Plan establishes water quality objectives and a program of implementation. Requirements of this Order implement the Basin Plan.

2. California Ocean Plan. The State Water Board adopted the *Water Quality Control Plan for Ocean Waters of California, California Ocean Plan* (Ocean Plan) in 1972 and amended it in 1978, 1983, 1988, 1990, 1997, 2000, 2005, 2009, 2012, and 2015. The State Water Board adopted the latest amendment on May 6, 2015, and it became effective on January 28, 2016. The Ocean Plan is applicable, in its entirety, to point source discharges to the ocean. The Ocean Plan identifies beneficial uses of ocean waters of the State to be protected as summarized in Table F-7:

Discharge Point	Receiving Water	Beneficial Uses
001	Pacific Ocean	IND; REC-1; REC-2, including aesthetic enjoyment; NAV; COMM; mariculture; preservation and enhancement of designated Areas of Special Biological Significance (ASBS); rare and endangered species; MAR; fish migration; fish spawning; and SHELL.

In order to protect the beneficial uses, the Ocean Plan establishes water quality objectives and a program of implementation. Requirements of this Order implement the Ocean Plan.

- 3. Alaska Rule. On March 30, 2000, USEPA revised its regulation that specifies when new and revised State and tribal water quality standards (WQS) become effective for CWA purposes (40 CFR section 131.21, 65 Fed. Reg. 24641 (April 27, 2000)). Under the revised regulation (also known as the Alaska Rule), new and revised standards submitted to USEPA after May 30, 2000, must be approved by USEPA before being used for CWA purposes. The final rule also provides that standards already in effect and submitted to USEPA by May 30, 2000, may be used for CWA purposes, whether or not approved by USEPA.
- 4. Antidegradation Policy. Federal regulation 40 CFR section 131.12 requires that the State water quality standards include an antidegradation policy consistent with the federal policy. The State Water Board established California's antidegradation policy in State Water Board Resolution 68-16, Statement of Policy with Respect to Maintaining High Quality of Waters in California. Resolution 68-16 is deemed to incorporate the federal antidegradation policy where the federal policy applies under federal law. Resolution 68-16 requires that existing water quality be maintained unless degradation is justified based on specific findings. The San Diego Water Board's Basin Plan implements, and incorporates by reference, both the State and federal antidegradation policies. The permitted discharge must be consistent with the antidegradation provision of 40 CFR section 131.12 and State Water Board Resolution 68-16.
- 5. **Anti-Backsliding Requirements.** Sections 402(o) and 303(d)(4) of the CWA and federal regulations at 40 CFR section 122.44(l) restrict backsliding in NPDES permits. These Anti-backsliding provisions require that effluent limitations in a reissued permit must be as stringent as those in the previous permit, with some exceptions in which limitations may be relaxed.
- 6. Endangered Species Act Requirements. This Order does not authorize any act that results in the taking of a threatened or endangered species or any act that is now prohibited, or becomes prohibited in the future, under either the California Endangered Species Act (Fish and Game Code, sections 2050 to 2097) or the federal Endangered Species Act (16 U.S.C.A. sections 1531 to 1544). This Order requires compliance with effluent limitations, receiving water limits, and other requirements to protect the beneficial uses of waters of the State, including protecting rare and endangered species. The Discharger is responsible for meeting all requirements of the applicable Endangered Species Act.
- 7. **Sewage Sludge and Biosolids.** This Order does not authorize any act that results in violation of requirements administered by USEPA to implement 40 CFR part 503, *Standards for the Use or Disposal of Sewage Sludge.* These standards regulate the final use or disposal of sewage sludge that is generated during the treatment of domestic

sewage in a municipal wastewater treatment facility. The Discharger is responsible for meeting all applicable requirements of 40 CFR part 503 that are under USEPA's enforcement authority.

D. Impaired Water Bodies on the CWA section 303(d) List

In July 2015, USEPA-approved the list of impaired water bodies, prepared by the State Water Board pursuant to CWA section 303(d), which are not expected to meet applicable water quality standards after implementation of technology-based effluent limitations (TBELs) for point sources. The waters in the Pacific Ocean in the vicinity of the EOO are currently not on the CWA section 303(d) list.

E. Other Plans, Policies and Regulations

- Secondary Treatment Regulations. Part 133 of 40 CFR establishes the minimum levels
 of effluent quality to be achieved by secondary treatment. These limitations, established
 by the USEPA, are incorporated into this Order, except where more stringent limitations
 are required by other applicable plans, policies, or regulations.
- 2. Storm Water. Sewage treatment works with a design flow of 1.0 MGD or greater are required to comply with Order No. 2014-0057-DWQ (NPDES No. CAS000001), *General Permit for Storm Water Discharges Associated with Industrial Activities*. The Discharger is currently regulated under Order No. 2014-0057-DWQ.
- 3. **Pretreatment.** Discharges of pollutants that may interfere with operations of a POTW are regulated by USEPA's pretreatment regulations at 40 CFR part 403. These regulations require Dischargers to develop and implement pretreatment programs that impose limitations on IUs of the POTWs.

IV. RATIONALE FOR EFFLUENT LIMITATIONS AND DISCHARGE SPECIFICATIONS

The CWA requires point source dischargers to control the amount of conventional, non-conventional, and toxic pollutants that are discharged into the waters of the U.S. The control of pollutants discharged is established through effluent limitations and other requirements in NPDES permits. There are two principal bases for effluent limitations in the Code of Federal Regulations: 40 CFR section 122.44(a) requires that permits include applicable technology-based limitations and standards; and 40 CFR section 122.44(d) requires that permits include water quality-based effluent limitations (WQBELs) to attain and maintain applicable numeric and narrative water quality criteria to protect the beneficial uses of the receiving water.

A. Discharge Prohibitions

This Order retains the discharge prohibitions from Order No. R9-2011-0019, with some exceptions as described below. Discharges from the Facilities to surface waters in violation of prohibitions contained in this Order are violations of the CWA and therefore are subject to third party lawsuits. Discharges from the Facilities to land in violation of prohibitions contained in this Order are violations of the CWC and are not subject to third party lawsuits under the CWA because the CWC does not contain provisions allowing third party lawsuits.

- 1. Order No. R9-2011-0019 contained Discharge Prohibitions III.A and III.B, which clearly define what types of discharges are prohibited. These prohibitions have been retained in this Order as Discharge Prohibitions III.A and III.B.
- 2. Order No. R9-2011-0019 contained Discharge Prohibition III.C, which prohibits discharges that cause violation of Ocean Plan water quality objectives established in chapter II of the Ocean Plan. Because this prohibition is already included in Attachment G, *Discharge*

Prohibitions contained in the Ocean Plan and Basin Plan, this prohibition is not retained in section III of this Order.

- 3. Order No. R9-2011-0019 contained Discharge Prohibition III.D, which prohibited the discharge from the Facilities through the EOO at Discharge Point No. 001 during dryweather months (May to October) in excess of calendar-monthly average flow rate of 43.3 MGD, and during wet-weather months (November to April) in excess of calendar-monthly average flow rate of 52.6 MGD. Because the EOO flow prohibitions are now included as effluent limitations, these requirements are not retained in section III of this Order.
- 4. Order No. R9-2011-0019 contained Discharge Prohibition III.E, which prohibited the discharge flow from the EWPCF in excess of 40.5 MGD. Because the EWPCF prohibition is now included as an effluent limitation, this requirement is not retained in section III of this Order. As noted in section IV.A.2.c in this Fact Sheet, the limitation has changed from average daily to average monthly.
- 5. Order No. R9-2011-0019 contained Discharge Prohibition III.F, which prohibited the discharge flow from the MWRP in excess of 5 MGD. Because the MWRP flow prohibition is now included as an effluent limitation, this requirement is not retained in section III of this Order.
- 6. Order No. R9-2011-0019 contained Discharge Prohibition III.G, which prohibited the discharge flow from the CWRF in excess of 4 MGD. Because the CWRF flow prohibition is now included as an effluent limitation, this requirement is not retained in section III of this Order. Also, this Order corrects the discharge flow from 4.0 MGD (the original production rate for recycled water at the CWRF) to 0.2 MGD (waste brine from the RO process at the CWRF).
- Order No. R9-2011-0019 contained Discharge Prohibition III.H, which prohibited the discharge from the SWRP. As detailed in section II.A.5 of this Fact Sheet, the City of Vista disconnected the SWRP from the EOO. Thus, this requirement is not retained in this Order.
- 8. Order No. R9-2011-0019 contained San Diego Water Board Standard Provisions VI.A.2.a and VI.A.2.b, which required compliance with the discharge prohibitions of the Ocean Plan and Basin Plan, respectively. Because these provisions are now included as Discharge Prohibitions III.C and III.D in this Order, these provisions are not retained in section VI.A.2, *San Diego Water Board Standard Provisions*, in this Order.

B. Technology-Based Effluent Limitations (TBELs)

1. Scope and Authority

Section 301(b) of the CWA and implementing USEPA permit regulations at 40 CFR section 122.44 require that permits include conditions meeting applicable technology-based requirements at a minimum, and any more stringent effluent limitations necessary to meet applicable water quality standards. The discharge authorized by this Order must meet minimum federal technology-based requirements based on Secondary Treatment Standards at 40 CFR part 133. Discharges must also meet TBELs based on Ocean Plan Table 2.

Regulations promulgated in 40 CFR section 125.3(a)(1) require TBELs for municipal dischargers to be placed in NPDES permits based on *Secondary Treatment Standards* or *Equivalent to Secondary Treatment Standards*.

The CWA established the minimum performance requirements for POTWs [defined in section 304(d)(1)]. Section 301(b)(1)(B) of that Act requires that such treatment works

must, as a minimum, meet effluent limitations based on secondary treatment as defined by the USEPA Administrator.

Based on this statutory requirement, USEPA developed secondary treatment regulations, which are specified in 40 CFR part 133. These technology-based regulations apply to all municipal wastewater treatment plants and identify the minimum level of effluent quality attainable by secondary treatment in terms of biochemical oxygen demand (BOD), total suspended solids (TSS), and pH.

In compliance with 40 CFR sections 122.45(f)(1) and 423.15, mass-based limitations have also been established in this Order for conventional, nonconventional, and toxic pollutants, with some exceptions. Section 122.45(f)(2) of 40 CFR allows pollutants that are limited in terms of mass to additionally be limited in terms of other units of measurement. This Order includes effluent limitations expressed in terms of mass and concentration. In addition, pursuant to the exceptions to mass-based limitations provided in 40 CFR section 122.45(f)(1), some effluent limitations are not expressed in terms of mass, such as pH and temperature.

Mass-based effluent limitations were calculated using the following equation: lbs/day = flow (MGD) x pollutant concentration (mg/L) x 8.34

2. Applicable Technology-Based Effluent Limitations

a. **Federal Regulations.** Part 133 of 40 CFR establishes the minimum weekly and monthly average level of effluent quality attainable by secondary treatment for BOD₅ and TSS. 40 CFR section 133.102(a)(4) allows for effluent limitations for CBOD₅ to be applied in lieu of effluent limitations for BOD₅ where BOD₅ may not provide a reliable measure of the oxygen demand of the effluent. USEPA has determined that a 30-day average effluent limitation of 25 mg/L and a 7-day average effluent limitation of 40 mg/L are effectively equivalent to the secondary treatment standards for BOD₅. Consistent with Order No. R9-2011-0019, this Order includes effluent limitations for CBOD₅.

Section 133.102 of 40 CFR, in describing the minimum level of effluent quality attainable by secondary treatment, states that the 30-day average percent removal of CBOD $_5$ and TSS shall not be less than 85 percent. Consistent with Order No. R9-2011-0019, this Order contains limitations requiring an average of 85 percent removal of CBOD $_5$ and TSS over each calendar month.

The secondary treatment regulations at 40 CFR part 133 also require that pH be maintained between 6.0 and 9.0 standard units.

These TBELs based on secondary treatment standards are applicable to each of the POTWs (the EWPCF and the MWRP) prior to the commingling of their respective effluents with any other wastewater. Thus, compliance with these effluent limitations must be determined at Monitoring Locations M-001 and M-002, upstream of the location where these wastewaters commingle with other wastewaters.

Section 122.45(d) of 40 CFR require that all permit limitations be expressed, unless impracticable, as average monthly effluent limitations (AMELs) and average weekly effluent limitations (AWELs) for POTWs. TBELs based on secondary treatment standards for CBOD₅, TSS, and pH are summarized in the following table, applying AMELs in lieu of 30-day average and AWELs in lieu of 7-day average.

rabio i di Gariniary di 12220 2000 di Godoridary i rodinioni diaridarao								
	Effluent Limitations							
Parameter	Units	Average Monthly	Average Weekly	Instantaneous Minimum	Instantaneous Maximum			
CDOD.	mg/L	25	40					
CBOD ₅	% Removal	≥85						
TSS	mg/L	30	45					
133	% Removal	≥85						
рН	standard			6.0	9.0			

Table F-8. Summary of TBELs Based on Secondary Treatment Standards¹

b. **Ocean Plan.** The Ocean Plan is applicable, in its entirety, to point source discharges to the ocean. Therefore, the discharge of wastewater to the Pacific Ocean at Discharge Point No. 001 is subject to the Ocean Plan.

The Ocean Plan establishes water quality objectives, general requirements for management of waste discharged to the ocean, effluent quality requirements for waste discharges, discharge prohibitions, and general provisions. Further, Table 2 of the Ocean Plan establishes TBELs for POTWs and industrial discharges for which effluent limitation guidelines have not been established. Consistent with Order No. R9-2011-0019, numeric effluent limitations based on Table 2 of the Ocean Plan are being established in this Order for EWPCF, MWRP, and CWRF, at Monitoring Locations M-001, M-002, and M-005, respectively.

Because secondary treatment standards contain effluent limitations for TSS that are more stringent than Table 2 of the Ocean Plan, the more stringent effluent limitations for TSS will be applied to discharges from the EWPCF and the MWRP.

Table 2 of the Ocean Plan requires dischargers to, as a monthly average, achieve a percent removal of 75 percent for suspended solids from the influent stream before discharging wastewater to the Pacific Ocean, except that the effluent limitation to be met shall not be less than 60 mg/L. The brine discharge generated at the CWRF is considered an industrial discharge and is subject to Table 2 limits prior to commingling at the EOO. The TBELs from the Ocean Plan are summarized in Table F-9:

Parameter	Units	Effluent Limitations				
Parameter	Units	Average Monthly	Average Weekly	Instantaneous Maximum		
Oil and Grease	mg/L	25	40	75		
TOO	mg/L	60 ²				
TSS	% Removal	2				
Settleable Solids	ml/L	1.0	1.5	3.0		
Turbidity	NTU	75	100	225		
рН	standard units	Within the limits of 6.0 to 9.0 at all times				

See Attachment A for definitions of abbreviations and a glossary of common terms used in this Order.

See Attachment A for definitions of abbreviations and a glossary of common terms used in this Order.

² Table 2 of the Ocean Plan requires that the Discharger shall, as a monthly average, remove 75 percent of suspended solids from the influent stream before discharging wastewater to the Pacific Ocean, except that the

effluent limitation to be met shall not be less than 60 mg/L. Applicable only to the discharge of brine from the CWRF.

c. **Effluent Flow.** Order No. R9-2011-0019 contained a discharge prohibition which prohibited the discharge from the Facilities through the EOO at Discharge Point No. 001 during dry-weather months (May to October) in excess of calendar-monthly average flow rate of 43.3 MGD, and during wet-weather months (November to April) in excess of calendar-monthly average flow rate of 52.6 MGD. Order No. R9-2011-0019 also contained discharge prohibitions which prohibited the discharge from the EWPCF, the MWRP, and the CWRF in excess of a daily average effluent flow of 40.5, 5, and 4 MGD, respectively. These flow prohibitions are being carried over as effluent limitations, with the following exceptions.

As noted in section II.A.1, according to the *Certification of the Design Capacity of the Existing Encina Water Pollution Control Facility*, dated June 29, 2010, the EWPCF has an average annual design capacity of 40.5 MGD. The effluent flow limitation was incorrectly added in Order No. R9-20119-0019 as a maximum daily. Thus, it is appropriate to correct the effluent flow limitation for EWPCF from maximum daily to average monthly as requested by the Discharger.

In Order No. R9-2011-0019, the flow prohibition of 4 MGD for the CWRF included the CWRF effluent that is not recycled (e.g., effluent not meeting CCR title 22 water recycling requirements) in addition to the waste brine. However, as noted in section II.A.3 of this Fact Sheet, up to 0.2 MGD of CWRF waste brine is discharged through the EOO, while the CWRF effluent that is not recycled is discharged back to the EWPCF's aeration basins. Thus, this Order corrects the discharge flow from 4.0 MGD (the original production rate for recycled water at the CWRF) to 0.2 MGD (waste brine from the RO process at the CWRF).

C. Water Quality-Based Effluent Limitations (WQBELs)

1. Scope and Authority

CWA section 301(b) and 40 CFR section 122.44(d) require that permits include limitations more stringent than applicable federal technology-based requirements where necessary to achieve applicable water quality standards.

Section 122.44(d)(1)(i) of 40 CFR requires that permits include effluent limitations for all pollutants that are or may be discharged at levels that have the reasonable potential to cause or contribute to an exceedance of a water quality standard, including numeric and narrative objectives within a standard. Where reasonable potential has been established for a pollutant, but there is no numeric criterion or objective for the pollutant, WQBELs must be established using: (1) USEPA criteria guidance under CWA section 304(a), supplemented where necessary by other relevant information; (2) an indicator parameter for the pollutant of concern; or (3) a calculated numeric water quality criterion, such as a proposed State criterion or policy interpreting the State's narrative criterion, supplemented with other relevant information, as provided in 40 CFR section 122.44(d)(1)(vi).

The process for determining reasonable potential and calculating WQBELs when necessary is intended to protect the designated uses of the receiving water as specified in the Basin Plan and Ocean Plan, and achieve applicable water quality objectives and criteria that are contained in other State plans and policies, or any applicable water quality criteria contained in the Ocean Plan.

2. Applicable Beneficial Uses and Water Quality Criteria and Objectives

The Basin Plan and Ocean Plan designate beneficial uses, establish water quality objectives, and contain implementation programs and policies to achieve those objectives for all waters.

a. **Basin Plan.** The beneficial uses specified in the Basin Plan applicable to the Pacific Ocean are summarized in section III.C.1 of this Fact Sheet.

The Basin Plan water quality objective for dissolved oxygen applicable to ocean waters is stated as follows: "The dissolved oxygen concentration in ocean waters shall not at any time be depressed more than 10 percent from that which occurs naturally, as the result of the discharge of oxygen demanding waste materials."

The Basin Plan states, "The pH value shall not be changed at any time more than 0.2 pH units from that which occurs naturally."

b. Ocean Plan. The beneficial uses specified in the Ocean Plan for the Pacific Ocean are summarized in section III.C.2 of this Fact Sheet. The Ocean Plan also includes water quality objectives for the ocean receiving water for bacterial characteristics, physical characteristics, chemical characteristics, biological characteristics, and radioactivity.

Table 1 of the Ocean Plan includes the following water quality objectives for toxic pollutants and whole effluent toxicity:

- 6-month median, daily maximum, and instantaneous maximum objectives for 21 chemicals and chemical characteristics, including total residual chlorine and chronic toxicity, for the protection of marine aquatic life.
- ii. 30-day average objectives for 20 non-carcinogenic chemicals for the protection of human health. These have been applied as AMELs.
- iii. 30-day average objectives for 42 carcinogenic chemicals for the protection of human health. These have been applied as AMELs.
- iv. Daily maximum objectives for acute and chronic toxicity.

3. Determining the Need for WQBELs

The San Diego Water Board evaluated the need for effluent limitations for nonconventional and toxic pollutant parameters, based on water quality objectives in Table 1 of the Ocean Plan. The evaluation was performed in accordance with 40 CFR section 122.44(d) and guidance for statistically determining the "reasonable potential" for a discharged pollutant to exceed an objective, as outlined in the revised Technical Support Document for Water Quality-based Toxics Control (TSD; EPA/505/2-90-001, 1991) and the Ocean Plan Reasonable Potential Analysis (RPA) Amendment that was adopted by the State Water Board on April 21, 2005. The statistical approach combines knowledge of effluent variability (as estimated by a coefficient of variation) with the uncertainty due to a limited amount of effluent data to estimate a maximum effluent value at a high level of confidence. This estimated maximum effluent value is based on a lognormal distribution of daily effluent values. Projected receiving water values (based on the estimated maximum effluent value or the reported maximum effluent value and minimum probably initial dilution) can then be compared to the appropriate objective to determine potential for an exceedance of that objective and the need for an effluent limitation. According to the Ocean Plan amendment, the RPA can yield three endpoints: 1) Endpoint 1, an effluent limitation is required and monitoring is required; 2) Endpoint 2, an

effluent limitation is not required and the San Diego Water Board may require monitoring; and 3) Endpoint 3, the RPA is inconclusive, monitoring is required, and an existing effluent limitation may be retained or a permit reopener clause may be included to allow inclusion of an effluent limitation if future monitoring warrants the inclusion. Endpoint 3 is typically the result when there are fewer than 16 data points and all are censored data (i.e., below quantitation or method detection levels for an analytical procedure).

The implementation provisions for Table 1 of the Ocean Plan specify that the minimum initial dilution is the lowest average initial dilution within any single month of the year. Dilution estimates are to be based on observed waste flow characteristics, observed receiving water density structure, and the assumption that no currents, of sufficient strength to influence the initial dilution process, flow across the discharge structure. Before establishing a dilution credit for a discharge, it must first be determined if, and how much, receiving water is available to dilute the discharge.

In 2005, the San Diego Water Board, with assistance from the State Water Board, had determined the minimum initial dilution factor (Dm) to be 144 parts seawater to 1 part wastewater (144:1) for the discharge of up to 43.3 MGD of effluent through the EOO using the USEPA-approved computer modeling package Visual Plumes with the UM3 model. The computer modeling was performed based on characteristics of the EOO, the effluent, and the receiving water, subject to the input limitations of Visual Plumes. The flowrate used in the computer modeling is equivalent to the dry-weather flowrate limitation of 43.3 MGD. Initial dilution factors were determined for each month during the period July 2003 through June 2004 using receiving water characteristics for each month provided by the Discharger. The minimum initial dilution was the lowest dilution factor attained using the December 2003 ambient profile. The Discharger has indicated that no additions or modifications to the Facilities have been proposed that would alter the previously determined dilution characteristics. Therefore, the Dm of 144:1 was retained from Order Nos. R9-2005-0219 and R9-2011-0019 and applied to WQBELs established herein.

Conventional pollutants were not considered as part of the RPA. TBELs for these pollutants are included in this Order as described in section IV.B of this Fact Sheet.

This Order does not include effluent limitations for bacterial indicators for the following reasons:

- The discharge point (Discharge Point No. 001) is located at the terminus of the Encina Ocean Outfall, located 7,800 feet offshore at a depth of 168 feet.
- The dilution factor is 144.
- The San Diego Water Board is not aware of any shellfish harvesting within the zone of initial dilution of the EOO.
- There are no kelp beds within the zone of initial dilution of the EOO.
- The near shore and offshore receiving water monitoring results for total coliform, fecal coliform, and enterococcus between January 2011 and June 2018 consistently complied with the Ocean Plan Bacterial Standards.
- As stated in a letter dated March 3, 2011, the Discharger ensures compliance
 with receiving water requirements by sampling early each month, expediting
 testing of samples, and conducting repeat sampling if there are any exceedances
 of receiving water limitations.

Using the RPcalc 2.0 software tool developed by the State Water Board for conducting reasonable potential analyses, the San Diego Water Board has conducted the RPA for the constituents listed in Table F-10. For constituents that do not display reasonable potential, this Order includes desirable maximum effluent concentrations which were derived using effluent limitation determination procedures described below and are referred to in this Order as "performance goals." A narrative limit statement to comply with all Ocean Plan objectives requirements is provided for those parameters not displaying reasonable potential. The Discharger is required to monitor for these constituents as stated in the Monitoring and Reporting Program (MRP, Attachment E) of this Order in order to gather data for use in RPAs for future permit reissuances.

Effluent data provided in the Discharger's monitoring reports for the Facilities from June 2011 through December 2017 were used in the RPA. A minimum probable initial dilution of 144:1 was considered in this evaluation.

A summary of the RPA results is provided in Table F-10:

Table F-10. RPA Results Summary¹

Parameter	Units	N ²	MEC ^{3,4}	Most Stringent Criteria	Background	RPA Endpoint⁵
Arsenic, Total Recoverable	μg/L	25	10	86	37	2
Cadmium, Total Recoverable	μg/L	25	<0.1	1 ⁶	0	2
Chromium, Total Recoverable	μg/L	25	<5.7	2 ⁶	0	2
Copper, Total Recoverable	μg/L	25	28	3 ⁶	27	2
Lead, Total Recoverable	μg/L	25	0.19	2 ⁶	0	2
Mercury, Total Recoverable	μg/L	25	<0.2	0.04^{6}	0.0005^7	2
Nickel, Total Recoverable	μg/L	25	5	5 ⁶	0	2
Selenium, Total Recoverable	μg/L	25	19	15 ⁶	0	2
Silver, Total Recoverable	μg/L	25	<5.0	0.7^{6}	0.16 ⁷	2
Zinc, Total Recoverable	μg/L	25	49	20 ⁶	87	2
Cyanide, Total	μg/L	25	42	1 ⁶	0	2
Total Residual Chlorine ⁸	μg/L	2,250	5,000	2 ⁶	0	1
Ammonia	μg/L	75	57,300	600 ⁶	0	2
Acute Toxicity	TUa	11	2.62	0.39	0	2
Chronic Toxicity ¹⁰	TUc	45	71.4	1 ⁹	0	2
Phenolic Compounds ¹	μg/L	26	<0.98	30 ⁵	0	2
Chlorinated Phenolics ¹	μg/L	26	<0.091	1 ⁵	0	2
Endosulfan¹	μg/L	26	<0.007	0.0095	0	2
Endrin	μg/L	26	<0.002	0.0025	0	2
HCH ¹	μg/L	23	< 0.004	0.004^{5}	0	3
Radioactivity	picocuries per liter (pCi/L)	24	22.94	11	0	3
Acrolein	μg/L	13	<1.7	220 ¹²	0	3
Antimony	μg/L	13	<2.0	1,200 ¹²	0	3
Bis(2-chloroethoxy) methane	μg/L	13	<0.5	4.4 ¹²	0	3
Bis(2-chloroisopropyl) ether	μg/L	13	<0.4	1,200 ¹²	0	3
Chlorobenzene	μg/L	13	<0.18	570 ¹²	0	3

Parameter	Units	N ²	MEC ^{3,4}	Most Stringent Criteria	Background	RPA Endpoint ⁵
Chromium (III), Total Recoverable	μg/L	13	<0.008	190,000 ¹²	0	3
Di-n-butyl phthalate	μg/L	13	<0.4	3,500 ¹²	0	3
Dichlorobenzenes ¹	μg/L	13	< 0.45	5,100 ¹²	0	3
Diethyl phthalate	μg/L	13	<0.5	33,00012	0	3
Dimethyl phthalate	μg/L	13	<0.5	820,00012	0	3
4,6-Dinitro-2-methylphenol	μg/L	13	<0.3	22012	0	3
2,4-Dinitrophenol	μg/L	13	<0.2	4.012	0	3
Ethylbenzene	μg/L	13	<0.26	4,100 ¹²	0	3
Fluoranthene	μg/L	13	<0.02	15 ¹²	0	3
Hexachlorocyclopentadiene	μg/L μg/L	13	<0.02	58 ¹²	0	3
Nitrobenzene		13	<0.5	4.912	0	3
Thallium, Total	μg/L	13	<0.5		0	3
Recoverable	μg/L	13	0.11	2 ¹²	0	3
Toluene	μg/L	13	1.2	85,000 ¹²	0	3
Tributyltin	μg/L	13	<0.004	0.0014 ¹²	0	3
1,1,1-Trichloroethane	μg/L	13	<0.16	540,000 ¹²	0	3
Acrylonitrile	μg/L μg/L	13	<0.69	0.10 ¹²	0	3
Aldrin	μg/L μg/L	13	<0.002	0.00002212	0	3
Benzene		13	<0.18	5.9 ¹²	0	3
Benzidine	μg/L	13	<4.0	0.00006912	0	3
Beryllium, Total	μg/L	13	<4.0	0.000009*-	0	3
Recoverable	μg/L	13	<0.1	0.03312	0	3
Bis(2-chloroethyl) ether	μg/L	13	<0.4	0.04512	0	3
Bis(2-ethylhexyl) phthalate	μg/L	13	<3.0	3.5 ¹²	0	3
Carbon tetrachloride	μg/L	13	<0.16	0.9012	0	3
Chlordane ¹	μg/L	13	<0.002	0.00002312	0	3
Chlorodibromomethane	μg/L	13	<0.5	8.612	0	3
Chloroform	μg/L	13	1.9	130 ¹²	0	2
DDT ¹	μg/L	13	<0.004	0.0001712	0	3
1,4-Dichlorobenzene	μg/L	13	<0.18	18 ¹²	0	3
3,3-Dichlorobenzidine	μg/L	13	<5.0	0.008112	0	3
1,2-Dichloroethane	μg/L	13	<0.18	28 ¹²	0	3
1,1-Dichloroethylene	μg/L	13	<0.21	0.912	0	3
Dichlorobromomethane	μg/L	13	<0.5	6.2 ¹²	0	3
Dichloromethane	μg/L	13	0.5	450 ¹²	0	3
1,3-Dichloropropene	μg/L	13	<0.16	8.9 ¹²	0	3
Dieldrin	μg/L	13	<0.002	0.0000412	0	3
2,4-Dinitrotoluene	μg/L	13	<0.4	2.612	0	3
1,2-Diphenylhydrazine	μg/L	13	<0.5	0.16 ¹²	0	3
Halomethanes ¹	μg/L	13	<0.6	130 ¹²	0	3
Heptachlor	μg/L	13	< 0.003	0.00005 ¹²	0	3
Heptachlor Epoxide	μg/L	13	< 0.002	0.0000212	0	3
Hexachlorobenzene	μg/L	13	<0.4	0.0002112	0	3
Hexachlorobutadiene	μg/L	13	<0.4	14 ¹²	0	3
Hexachloroethane	μg/L	13	<0.4	2.5 ¹²	0	3
Isophorone	μg/L	13	<0.5	730 ¹²	0	3
N-nitrosodimethylamine	μg/L	13	<0.3	7.312	0	3
N-nitrosodi-N-propylamine	μg/L	13	<0.5	0.3812	0	3
N-nitrosodiphenylamine	μg/L	13	<0.3	2.5 ¹²	0	3

Parameter	Units	N ²	MEC ^{3,4}	Most Stringent Criteria	Background	RPA Endpoint ⁵
Polynuclear Aromatic Hydrocarbons (PAHs) ¹	μg/L	13	0.08	0.008812	0	3
Polychlorinated Biphenyls (PCBs) ¹	μg/L	13	<0.34	0.00001912	0	3
TCDD equivalents ¹	μg/L	13	<0.16	0.000000003912	0	3
1,1,2,2-Tetrachloroethane	μg/L	13	<0.1	2.312	0	3
Tetrachloroethylene	μg/L	13	<0.19	2.012	0	3
Toxaphene	μg/L	13	<0.24	0.0002112	0	3
Trichloroethylene	μg/L	13	<0.2	27 ¹²	0	3
1,1,2-Trichloroethane	μg/L	13	<0.16	9.4 ¹²	0	3
2,4,6-Trichlorophenol	μg/L	13	<0.5	0.2912	0	3
Vinyl Chloride	μg/L	13	<0.25	36 ¹²	0	3

- ¹ See Attachment A for definitions of abbreviations and a glossary of common terms used in this Order.
- ² Number of data points available for the RPA.
- If there is a detected value, the highest reported value is summarized in the table. If there are no detected values, the lowest MDL is summarized in the table.
- ⁴ Note that the reported MEC does not account for dilution. The RPA does account for dilution; therefore it is possible for a parameter with an MEC in exceedance of the most stringent criteria not to present a RP (i.e., Endpoint 2).
- ⁵ End Point 1 RP determined, limit required, monitoring required. End Point 2 – Discharger determined not to have RP, monitoring may be established. End Point 3 – RPA was inconclusive, carry over previous limitations if applicable, and establish monitoring
- ⁶ Based on the 6-Month Median in the Table 1 of the Ocean Plan.
- Background concentrations contained in Table 3 of the Ocean Plan.
- ⁸ The MWRP utilizes chlorine disinfection.
- 9 Based on the Daily Maximum in Table 1 of the Ocean Plan.
- Includes results for Giant Kelp (germination and growth), Red Abalone (exclusive and inclusive), and Topsmelt (survival and growth).
- Not to exceed limits specified in title 17, division 1, chapter 5, subchapter 4, group 3, article 3, section 30253 of the CCR. Levels of radioactivity that exceed the applicable criteria are not expected in the discharge.
- ¹² Based on the 30-Day Average in Table 1 of the Ocean Plan.

Consistent with 40 CFR section 122.44(I)(2)(i)(B), effluent limitations from Order No. R9-2011-0019 will not be retained for constituents for which reasonable potential has not been determined. Instead, performance goals have been assigned for these constituents. Except as discussed below, parameters for which Endpoint 2 was concluded are determined not to have reasonable potential, thus it is inappropriate to establish effluent limitations for these parameters.

For parameters for which Endpoint 3 was concluded, reasonable potential was inconclusive. For parameters for which Endpoint 3 was concluded and previous effluent limitations had not been established in Order No. R9-2011-0019, performance goals have been retained. For parameters for which Endpoint 3 was concluded and previous effluent limitations had been established in Order No. R9-2011-0019, effluent limitations have been retained.

Reasonable potential to cause or contribute to an exceedance of water quality objectives contained within the Ocean Plan (i.e., Endpoint 1) was determined for total chlorine residual, and effluent limitations (based on the initial dilution of 144:1, as discussed below) have been retained from Order No. R9-2011-0019.

This Order retains chronic toxicity effluent limitations from Order No. R9-2011-0019 based on best professional judgement (BPJ). Because discharges into POTWs are ever changing, the effluent from POTWs is inconsistent and may have a mixture of known and unknown pollutants that could have synergistic or additive toxic effects on receiving waters. The mixture of known and unknown pollutants may come from nonresidential and residential sources in the Discharger's service areas. Even though the toxicity monitoring data for the past several years have been in compliance with chronic toxicity effluent limitations, increased and/or unknown pollutants could be introduced into the Discharger's POTWs from nonresidential and/or residential sources in the future that have synergistic or additive toxic effects. Additionally, if a toxic effect is discovered in the receiving water, the results of the whole effluent testing (WET) may be useful for identifying the source of the toxicity.

The MRP (Attachment E) is designed to obtain additional information for these constituents to determine if reasonable potential exists for these constituents in future permit renewals and/or updates.

4. WQBEL Calculations

a. From the Table 1 water quality objectives of the Ocean Plan, effluent limitations and performance goals are calculated according to the following equation for all pollutants, except for acute toxicity (if applicable) and radioactivity:

$$Ce = Co + Dm (Co - Cs)$$
 where,

Ce = the effluent limitation (μ g/L)

Co = the water quality objective to be met at the completion of initial dilution $(\mu g/L)$

Cs = background seawater concentration

Dm = minimum probable initial dilution expressed as parts seawater per part wastewater

- b. As discussed in section IV.C.3 above, the Dm of 144:1 was retained from Order No. R9-2011-0019.
- c. Table 3 of the Ocean Plan establishes background concentrations for some pollutants to be used when determining reasonable potential (represented as "Cs"). In accordance with Table 1 implementing procedures, Cs equals zero for all pollutants not established in Table 3. The background concentrations provided in Table 3 of the Ocean Plan are summarized in Table F-11:

Table F-11. Pollutants Having Background Concentrations

Pollutant	Background Seawater Concentration
Arsenic, Total Recoverable	3 μg/L
Copper, Total Recoverable	2 μg/L
Mercury, Total Recoverable	0.0005 μg/L
Silver, Total Recoverable	0.16 μg/L
Zinc, Total Recoverable	8 μg/L

See Attachment A for definitions of abbreviations and a glossary of common terms used in this Order.

d. As an example, effluent limitations for total residual chlorine are determined as follows:

Water quality objectives from the Ocean Plan for total residual chlorine are:

Table F-12. Example Parameter Water Quality Objectives¹

Parameter	Units	6-Month Median	Daily Maximum	Instantaneous Maximum
Total Chlorine Residual	μg/L	2	8	60

See Attachment A for definitions of abbreviations and a glossary of common terms used in this Order.

Using the equation, Ce = Co + Dm (Co - Cs), effluent limitations/performance goals are calculated as follows.

Total Chlorine Residual:

Ce = 2 + 144 (2 - 0) = 290 (6-Month Median)

Ce = 8 + 144 (8 - 0) = 1.160 (Daily Maximum)

Ce = 60 + 144 (60 - 0) = 8,700 (Instantaneous Maximum)

Based on the implementing procedures described above, effluent limitations and performance goals have been calculated for all parameters in Table 1 of the Ocean Plan and incorporated into this Order.

e. Section 122.45(f)(1) of the 40 CFR requires effluent limitations be expressed in terms of mass, with some exceptions, and 40 CFR section 122.45(f)(2) allows pollutants that are limited in terms of mass to additionally be limited in terms of other units of measurement. However, section III.C.4.j of the Ocean Plan requires that mass limitations be established for all parameters in Table 1 of the Ocean Plan. This Order includes effluent limitations expressed in terms of mass and concentration. In addition, pursuant to the exceptions to mass limitations provided in 40 CFR section 122.45(f)(1), some effluent limitations are not expressed in terms of mass, such as pH and temperature, and when the applicable standards are expressed in terms of concentration (e.g., CTR criteria and MCLs) and mass limitations are not necessary to protect the beneficial uses of the receiving water.

Mass-based effluent limitations were calculated using the following equation:

lbs/day = permitted flow (MGD) x pollutant concentration (mg/L) x 8.34

f. Based on the results of the RPA and BPJ, a summary of the WQBELs established in this Order are provided in Table F-13:

Table F-13. Summary of WQBELs at Monitoring Location M-004¹

		Effluent Limitations				
Parameter	Units	6-Month Median	Maximum Daily	Instantaneous Minimum		
OBJECTIV	ES FOR PROTE					
Total Chlorine	μg/L	2.9E+02	1.1E+03	8.7E+03		
Residual ¹	lbs/day	1.0E+02	4.2E+02	3.1E+03		
Chronic Toxicity ^{2,3}	"Pass" / "Fail"		"Pass"			

See Attachment A for definitions of abbreviations and a glossary of common terms used in this Order.

² The maximum daily effluent limitation (MDEL) shall be reported "Pass" or "Fail" and "% Effect."

A numeric WQBEL is established because effluent data showed that there is reasonable potential for the effluent to cause or contribute to an exceedance of the chronic toxicity water quality objective. The chronic toxicity performance goal is protective of both the numeric acute and chronic toxicity 2015 Ocean Plan water quality objectives. The performance goal will be implemented using Short-term Methods for Estimating the Chronic Toxicity of Effluents and Receiving Waters to West Coast Marine and Estuarine

Organisms (EPA/600/R-95/136, 1995), current USEPA guidance in the National Pollutant Discharge Elimination System Test of Significant Toxicity Implementation Document (EPA 833-R-10-003, June 2010)

(https://www3.epa.gov/npdes/pubs/wet_final_tst_implementation2010.pdf), and USEPA Regions 8, 9, and 10, Toxicity Training Tool (January 2010).

g. A summary of the performance goals is provided in Table F-14 of this Fact Sheet. Performance goals are calculated for M-004 using the design capacity of 43.3 MGD.

Table F-14. Summary of Performance Goals at Monitoring Location M-004¹

			Perforr	nance Goals ^{2,3}	
Parameter	Unit	6-Month Median	Average Monthly	Maximum Daily	Instantaneous Maximum
OBJEC ⁻	TIVES FOR	PROTECTION	OF MARINE	QUATIC LIFE	
Arasnia Tatal Bassyarahla	μg/L	7.3E+02		4.2E+03	1.1E+04
Arsenic, Total Recoverable	lbs/day	2.6E+02		1.5E+03	4.0E+03
Codmium Total Dagoverable	μg/L	1.5E+02		5.8E+02	1.5E+03
Cadmium, Total Recoverable	lbs/day	5.2E+01		2.1E+02	5.2E+02
Chromium (VI), Total	μg/L	2.9E+02		1.2E+03	2.9E+03
Recoverable ⁴	lbs/day	1.0E+02		4.2E+02	1.0E+03
Conner Total Becayarable	μg/L	1.5E+02		1.5E+03	4.1E+03
Copper, Total Recoverable	lbs/day	5.3E+01		5.2E+02	1.5E+03
Lord Total December	μg/L	2.9E+02		1.2E+03	2.9E+03
Lead, Total Recoverable	lbs/day	1.0E+02		4.2E+02	1.0E+03
Maraum, Tatal Dagayarahla	μg/L	5.7E+00		2.3E+01	5.8E+01
Mercury, Total Recoverable	lbs/day	2.1E+00		8.4E+00	2.1E+01
Nichal Tatal Danasanahia	μg/L	7.3E+02		2.9E+03	7.3E+03
Nickel, Total Recoverable	lbs/day	2.6E+02		1.0E+03	2.6E+03
Colonium Total Decoupedle	μg/L	2.2E+03		8.7E+03	2.2E+04
Selenium, Total Recoverable	lbs/day	7.9E+02		3.1E+03	7.9E+03
Cibrar Tatal Bassyarahla	μg/L	7.8E+01		3.8E+02	9.9E+02
Silver, Total Recoverable	lbs/day	2.8E+01		1.4E+02	3.6E+02
Zina Tatal Dagayarahla	μg/L	1.7E+03		1.0E+04	2.8E+04
Zinc, Total Recoverable	lbs/day	6.3E+02		3.8E+03	1.0E+04
Cyanida Tatal	μg/L	1.5E+02		5.8E+02	1.5E+03
Cyanide, Total	lbs/day	5.2E+01		2.1E+02	5.2E+02
Ammonia, Total	μg/L	8.7E+04		3.5E+05	8.7E+05
(as nitrogen)	lbs/day	3.1E+04		1.3E+05	3.1E+05
Phenolic Compounds	μg/L	4.4E+03		1.7E+04	4.4E+04
(non-chlorinated) ¹	lbs/day	1.6E+03		6.3E+03	1.6E+04
Chlorinated Dhanalical	μg/L	1.5E+02		5.8E+02	1.5E+03
Chlorinated Phenolics ¹	lbs/day	5.2E+01		2.1E+02	5.2E+02
Endoquifon1	μg/L	1.3E+00		2.6E+00	3.9E+00
Endosulfan ¹	lbs/day	4.7E-01		9.4E-01	1.4E+00

			Perforn	nance Goals ^{2,3}			
Parameter	Unit	6-Month Median	Average Monthly	Maximum Daily	Instantaneous Maximum		
Facility	μg/L	2.9E-01		5.8E-01	8.7E-01		
Endrin	lbs/day	1.0E-01		2.1E-01	3.1E-01		
LICIT (BLIC)1	μg/L	5.8E-01		1.2E+00	1.7E+00		
HCH (BHC) ¹	lbs/day	2.1E-01		4.2E-01	6.3E-01		
Radioactivity	pCi/L	Not to exceed limits specified in title 17, division 1, chapter 5, subchapter 4, group 3, article 3, section 30253 of the CCR, reference to section 30253 is prospective, including future changes to any incorporated provisions of federal law, as the changes take effect.					
OBJECTIVES F	OR PROTE	ECTION OF HUI	MAN HEALTH -	- NONCARCINOGE	NS		
Acrolein	μg/L		3.2E+04				
Acrolein	lbs/day		1.2E+04				
Antimony	μg/L		1.7E+05				
	lbs/day		6.3E+04				
Dia/2 ablaraathawy) Mathana	μg/L		6.4E+02				
Bis(2-chloroethoxy) Methane	lbs/day		2.3E+02				
Dia/2 ablaraisanranyl) Ethar	μg/L		1.7E+05				
Bis(2-chloroisopropyl) Ether	lbs/day		6.3E+04				
Chlorobenzene	μg/L		8.3E+04				
Chiorobenzene	lbs/day		3.0E+04				
Chromium (III), Total	μg/L		2.8E+07				
Recoverable ⁴	lbs/day		9.9E+06				
Di-n-butyl Phthalate	μg/L		5.1E+05				
Di-II-butyi Filinalate	lbs/day		1.8E+05				
Dichlorobenzenes ¹	μg/L		7.4E+05				
Dictiloroberizeries.	lbs/day		2.7E+05				
Diethyl Phthalate	μg/L		4.8E+06				
Dietriyi Pritrialate	lbs/day		1.7E+06				
Dimethyl Phthalate	μg/L		1.2E+08				
Difficulty Fittifalate	lbs/day		4.3E+07				
4,6-dinitro-2-methylphenol	μg/L		3.2E+04				
4,0-umino-z-memyiphenoi	lbs/day		1.2E+04				
2,4-dinitrophenol	μg/L		5.8E+02				
2,4-uminophenoi	lbs/day		2.1E+02				
Ethylhonzono	μg/L		5.9E+05				
Ethylbenzene	lbs/day		2.1E+05				
Fluoranthono	μg/L		2.2E+03				
Fluoranthene	lbs/day		7.9E+02				

		Performance Goals ^{2,3}					
Parameter	Unit	6-Month Median	Average Monthly	Maximum Daily	Instantaneous Maximum		
Lleve shleve sveleve sate die ve	μg/L		8.4E+03				
Hexachlorocyclopentadiene	lbs/day		3.0E+03				
Nitroboneo	μg/L		7.1E+02				
Nitrobenzene	lbs/day		2.6E+02				
Thallium, Total Recoverable	μg/L		2.9E+02				
mailium, rotal Recoverable	lbs/day		1.0E+02				
Toluene	μg/L		1.2E+07				
roluerie	lbs/day		4.5E+06				
Tributultin	μg/L		2.0E-01				
Tributyltin	lbs/day		7.3E-02				
1 1 1 triphlaraethana	μg/L		7.8E+07				
1,1,1-trichloroethane	lbs/day		2.8E+07				
OBJECTIVES F	OR PROT	ECTION OF H	IUMAN HEAL	.TH – CARCINOGI	ENS		
	μg/L		1.5E+01				
Acrylonitrile	lbs/day		5.2E+00				
	µg/L		3.2E-03				
Aldrin	lbs/day		1.2E-03				
	μg/L		8.6E+02				
Benzene	lbs/day		3.1E+02				
	μg/L		1.0E-02				
Benzidine	lbs/day		3.6E-03				
	μg/L		4.8E+00				
Beryllium, Total Recoverable	lbs/day		1.7E+00				
	μg/L		6.5E+00				
Bis(2-chloroethyl) Ether	lbs/day		2.4E+00				
	μg/L		5.1E+02				
Bis(2-ethlyhexyl) Phthalate	lbs/day		1.8E+02				
	μg/L		1.3E+02				
Carbon Tetrachloride	lbs/day		4.7E+01				
	μg/L		3.3E-03				
Chlordane ¹	lbs/day		1.2E-03				
Chlorodibromomethane	μg/L		1.2E+03				
(Dibromochloromethane)	lbs/day		4.5E+02				
	μg/L		1.9E+04				
Chloroform	lbs/day		6.8E+03				
	μg/L		2.5E-02				
DDT	lbs/day		8.9E-03				

	Unit	Performance Goals ^{2,3}				
Parameter		6-Month Median	Average Monthly	Maximum Daily	Instantaneous Maximum	
4.4. diablasabasasa	μg/L		2.6E+03			
1,4-dichlorobenzene	lbs/day		9.4E+02			
2.21 diablerahanzidina	μg/L		1.2E+00			
3,3'-dichlorobenzidine	lbs/day		4.2E-01			
1.2 diablaraathana	μg/L		4.1E+03			
1,2-dichloroethane	lbs/day		1.5E+03			
1,1-dichloroethylene	μg/L		1.3E+02			
r, r-dichioroethylene	lbs/day		4.7E+01			
Dieblarahramamathana	μg/L		9.0E+02			
Dichlorobromomethane	lbs/day		3.2E+02			
Dichloromethane	μg/L		6.5E+04			
(Methylene Chloride)	lbs/day		2.4E+04			
1,3-dichloropropene	μg/L		1.3E+03			
(1,3-Dichloropropylenes)	lbs/day		4.7E+02			
Dialdria	μg/L		5.8E-03			
Dieldrin	lbs/day		2.1E-03			
	μg/L		3.8E+02			
2,4-dinitrotoluene	lbs/day		1.4E+02			
A O Palace He Lee See	μg/L		2.3E+01			
1,2-diphenylhydrazine	lbs/day		8.4E+00			
11-1	μg/L		1.9E+04			
Halomethanes ¹	lbs/day		6.8E+03			
Harter Black	μg/L		7.3E-03			
Heptachlor	lbs/day		2.6E-03			
Harris Davies Ch	μg/L		2.9E-03			
Heptachlor Epoxide	lbs/day		1.0E-03			
II I. I I	μg/L		3.0E-02			
Hexachlorobenzene	lbs/day		1.1E-02			
He saldent to Pers	μg/L		2.0E+03			
Hexachlorobutadiene	lbs/day		7.3E+02			
Harrackland (Co.)	μg/L		3.6E+02			
Hexachloroethane	lbs/day		1.3E+02			
To a the control of t	μg/L		1.1E+05			
Isophorone	lbs/day		3.8E+04			
NI strange in the	μg/L		1.1E+03			
N-nitrosodimethylamine	lbs/day		3.8E+02			
NI milima and NI area of the	μg/L		5.5E+01			
N-nitrosodi-N-propylamine	lbs/day		2.0E+01			

	Unit	Performance Goals ^{2,3}			
Parameter		6-Month Median	Average Monthly	Maximum Daily	Instantaneous Maximum
N nitrocadinhanylamina	μg/L		3.6E+02		
N-nitrosodiphenylamine	lbs/day		1.3E+02		
PAHs ¹	μg/L		1.3E+00		
PARS.	lbs/day		4.6E-01		
PCBs ¹	μg/L		2.8E-03		
	lbs/day		9.9E-04		
TCDD Equivalents1	μg/L		5.7E-07		
TCDD Equivalents ¹	lbs/day		2.0E-07		
1 1 2 2 totrophloropthono	μg/L		3.3E+02		
1,1,2,2-tetrachloroethane	lbs/day		1.2E+02		
Totrophloropthylono	μg/L		2.9E+02		
Tetrachloroethylene	lbs/day		1.0E+02		
Toyonhono	μg/L		3.0E-02		
Toxaphene	lbs/day		1.1E-02		
Triablereathylene	μg/L		3.9E+03		
Trichloroethylene	lbs/day		1.4E+03		
4.4.0 triable ve athere	μg/L		1.4E+03		
1,1,2-trichloroethane	lbs/day		4.9E+02		
2.4.6 triphlaraphanal	μg/L		4.2E+01		
2,4,6-trichlorophenol	lbs/day		1.5E+01		
Vinul Chlorido	μg/L		5.2E+03		
Vinyl Chloride	lbs/day		1.9E+03		

¹ See Attachment A for definitions of abbreviations and a glossary of common terms used in this Order.

5. Whole Effluent Toxicity (WET)

- a. The WET testing protects receiving waters from the aggregate toxic effect of a mixture of pollutants in the effluent. Because of the nature of discharges into the POTW sewershed, it is possible that toxic constituents could be present in the effluent Facilities, or could have synergistic or additive effects.
- b. For chronic toxicity, Order No. R9-2011-0019 established an effluent limitation of 144 TUc and quarterly monitoring. During the term of Order No. R9-2011-0019, the maximum reported effluent chronic toxicity value was 71.4 TUc (July 2012). Using the RPA procedures from the Ocean Plan, the effluent does not have reasonable potential to cause an exceedance of the narrative water quality objective for chronic

² Scientific "E" notation is used to express certain values. In scientific "E" notation, the number following the "E" indicates that position of the decimal point in the value. Negative numbers after the "E" indicate that the value is less than 1, and positive numbers after the "E" indicate that the value is greater than 1. In this notation a value of 6.1E-02 represents 6.1 x 10⁻² or 0.061, 6.1E+02 represents 6.1 x 10² or 610, and 6.1E+00 represents 6.1 x 10⁰ or 6.1.

³ The MER limitation, in lbs/day, was calculated based on the following equation: MER (lbs/day) = 8.34 x Q x C, where Q is the permitted flow for the EOO (43.3 MGD) and C is the concentration (mg/L).

⁴ Dischargers may, at their option, apply this performance goal as a total chromium performance goal.

toxicity (i.e., Endpoint 1). However, as stated in section IV.C.3 of this Fact Sheet, the effluent limitation for chronic toxicity is being retained from Order No. R9-2011-0019 based on BPJ. This Order increases the monitoring frequency for chronic toxicity from quarterly to monthly to determine compliance with the maximum daily effluent limitation for chronic toxicity.

For this Order, chronic toxicity in the discharge is evaluated using USEPA's 2010 Test of Significant Toxicity (TST) hypothesis testing approach at the discharge "instream" waste concentration (IWC), as described in section VII.L of this Order and section III.C of the MRP (Attachment E). The TST statistical approach is described in the *National Pollutant Discharge Elimination System Test of Significant Toxicity Implementation Document* (EPA 833-R-10-003, 2010), Appendix A, Figure A-1 and Table A-1. The TST null hypothesis shall be "mean discharge IWC response ≤ 0.75 × mean control response." A test that rejects this null hypothesis shall be reported as "Pass." A test that does not reject this null hypothesis shall be reported as "Fail." The chronic toxicity effluent limitation is expressed as "Pass" for each maximum daily individual result. The Discharger shall also report the "Percent Effect" as part of chronic toxicity result.

This Order contains a reopener to require the San Diego Water Board to modify the effluent limitations for toxicity, if necessary, to make it consistent with any new policy, law, or regulation.

- c. For acute toxicity, Order No. R9-2011-0019 established performance goals and semiannual monitoring. An acute toxicity test is conducted over a short time period and measures mortality. A chronic toxicity test is conducted over a short or a longer period of time and may measure mortality, reproduction, and growth. A chemical at a low concentration could have chronic effects but no acute effects until the chemical was at a higher concentration. Thus, chronic toxicity is a more stringent requirement than acute toxicity. To ensure the aggregated impacts of pollutants present within the Discharger's effluent does not result in the presence of toxicity within the receiving water, this Order maintains effluent limitations for chronic toxicity. This Order removes acute toxicity performance goals and effluent monitoring. Removal of numeric acute toxicity performance goals does not constitute backsliding because chronic toxicity is a more stringent requirement than acute toxicity.
- Section III.F of the 2015 Ocean Plan provides for more stringent requirements if necessary to protect the designated beneficial uses of ocean waters. Diamond et al. (2013) examined the side-by-side comparison of No Observed Effect Concentration (NOEC) and TST results using California chronic toxicity test data (including data from POTWs) for the West Coast marine methods and test species required under this Order. See Table 1 (method types 1 through 5) on page 1103 in Diamond J., Denton D., Roberts J., Zheng L. 2013. Evaluation of the Test of Significant Toxicity for Determining the Toxicity of Effluents and Ambient Water Samples. Environ Toxicol Chem 32:1101-1108. This comparison shows that while the TST and NOEC statistical approaches perform similarly most of the time, the TST performs better in identifying toxic and nontoxic samples, a desirable characteristic for chronic toxicity testing conducted under this Order. This examination also signals that the test methods' false positive rate (β no higher than 0.05 at a mean effect of 10%) and false negative rate (α no higher than 0.05 (0.25 for topsmelt) at a mean effect of 25%) are indeed low. This highlights that using the TST in this Order - in conjunction with other Ocean Plan requirements (West Coast WET method/test species for

monitoring and limiting chronic toxicity, the IWC representing the critical condition for water quality protection, the initial dilution procedure, and a single test for compliance)—provides increased assurance that statistical error rates are more directly addressed and accounted for in decisions regarding chronic toxicity in the discharge. As a result and in accordance with Ocean Plan section III.F, the San Diego Water Board is exercising its discretion to use the TST statistical approach for this discharge.

In January 2010, USEPA published a guidance document entitled; USEPA Regions 8, 9 and 10 Toxicity Training Tool, which among other things discusses permit limitation expression for chronic toxicity. The document acknowledges that NPDES regulations at 40 CFR section 122.45(d) require that all permit limits be expressed, unless impracticable, as an AWEL and AMEL for POTWs. Following section 5.2.3 of the Technical Support Document (TSD), the use of an AWEL and AMEL are not appropriate for WET. In lieu of an AWEL and AMEL for POTWs, USEPA recommends establishing a maximum daily effluent limitation (MDEL) for toxic pollutants and pollutants in water quality permitting, including WET. This is appropriate for two reasons. The basis for the average weekly and average monthly requirements for POTWs derives from secondary treatment regulations and is not related to the requirement to ensure achievement of water quality standard. Moreover, an average weekly and monthly requirement comprising up to seven and 31 daily samples, respectively, could average out daily peak toxic concentrations for WET and, therefore, the discharge's potential for causing acute and chronic effects would be missed. It is impracticable to use an AWEL and AMEL, because shortterm spikes of toxicity levels that would be permissible under the 7-day and 31-day average scheme, respectively, would not be adequately protective of all beneficial uses. The MDEL is the highest allowable value for the discharge measured during a calendar day or 24-hour period representing a calendar day.

Later in June 2010, USEPA published another guidance document titled, National Pollutant Discharge Elimination System Test of Significant Toxicity Implementation Document (EPA 833-R-10-003, June 2010), in which they recommend the following: "Permitting authorities should consider adding the TST approach to their implementation procedures for analyzing valid WET data for their current NPDES WET Program." The TST approach is another statistical option for analyzing valid WET test data. Use of the TST approach does not result in any changes to USEPA's WET test methods. Section 9.4.1.2 of USEPA's Short-term Methods for Estimating the Chronic Toxicity of Effluents and Receiving Waters to West Coast Marine and Estuarine Organisms (EPA/600/R-95/136, 1995), current USEPA Guidance in the National Pollutant Discharge Elimination System Test of Significant Toxicity Implementation Document (EPA 833-R-10-003, June 2010), recognizes that, "the statistical methods in this manual are not the only possible methods of statistical analysis." The TST approach can be applied to acute (survival) and chronic (sublethal) endpoints and is appropriate to use for both freshwater and marine USEPA WET test methods.

The USEPA's WET testing program and acute and chronic WET methods rely on the measurement result for a specific test endpoint, not upon achievement of specified concentration-response patterns to determine toxicity. USEPA's WET methods do not require achievement of specified effluent or ambient concentrationresponse patterns prior to determining that toxicity is present.⁴ Nevertheless, USEPA's acute and chronic WET methods require that effluent and ambient concentration-response patterns generated for multi-concentration acute and chronic toxicity tests be reviewed—as a component of test review following statistical analysis—to ensure that the calculated measurement result for the toxicity test is interpreted appropriately. (EPA-821-R-02-012, section 12.2.6.2; EPA-821-R-02-013, section 10.2.6.2). In 2000, USEPA provided guidance for such reviews to ensure that test endpoints for determining toxicity based on the statistical approaches utilized at the time the guidance was written (NOEC), percent waste giving 50 percent survival of test organisms (lethal concentration 50, LC 50), effects concentration at 25 percent (EC25) were calculated appropriately (EPA 821-B-00-004).

USEPA designed its 2000 guidance as a standardized step-by step review process that investigates the causes for ten commonly observed concentration-response patterns and provides for the proper interpretation of the test endpoints derived from these patterns for NOECs, LC 50, and EC25, thereby reducing the number of misclassified test results. The guidance provides one of three determinations based on the review steps: that calculated effect concentrations are reliable and should be reported, that calculated effect concentrations are anomalous and should be explained, or that the test was inconclusive and should be repeated with a newly collected sample. The standardized review of the effluent and receiving water concentration-response patterns provided by USEPA's 2000 guidance decreased discrepancies in data interpretation for NOEC, LC 50, and EC25 test results, thereby lowering the chance that a truly nontoxic sample would be misclassified and reported as toxic.

Appropriate interpretation of the measurement result from USEPA's TST statistical approach ("Pass"/"Fail") for effluent and receiving water samples is, by design, independent from the concentration-response patterns of the toxicity tests for those samples. Therefore, when using the TST statistical approach, application of USEPA's 2000 guidance on effluent and receiving waters concentration-response patterns will not improve the appropriate interpretation of TST results as long as all Test Acceptability Criteria (TAC) and other test review procedures—including those related to quality assurance for effluent and receiving water toxicity tests, reference toxicity tests, and control performance (mean, standard deviation, and coefficient of variation)—described by the WET test methods manual and TST guidance, are followed. The 2000 guidance may be used to identify reliable, anomalous, or inconclusive concentration-response patterns and associated statistical results to the extent that the guidance recommends review of test procedures and laboratory performance already recommended in the WET test methods manual. The guidance does not apply to single-concentration (IWC) and control statistical t-tests and does not apply to the statistical assumptions on which the TST is based. The San Diego Water Board will not consider a concentration-response pattern as sufficient basis to determine that a TST t- test result for a toxicity test is anything other than valid, absent other evidence. In a toxicity laboratory, unexpected concentration-response patterns should not occur with any regular frequency and consistent reports of anomalous or inconclusive concentration-response patterns or test results that are not valid will require an investigation of laboratory practices.

See, Supplementary Information in support of the Final Rule establishing WET test methods at 67 Fed. Reg. 69952, 69963, Nov. 19, 2002.

Any Data Quality Objectives or Standard Operating Procedure used by the toxicity testing laboratory to identify and report valid, invalid, anomalous, or inconclusive effluent or receiving water toxicity test measurement results from the TST statistical approach which include a consideration of concentration-response patterns and/or Percent Minimum Significant Differences (PMSDs) must be submitted for review by the San Diego Water Board, in consultation with USEPA, and the State Water Board's Quality Assurance Officer and Environmental Laboratory Accreditation Program (ELAP) (40 CFR section 122.44(h)). As described in the bioassay laboratory audit directives to the San Jose Creek Water Quality Laboratory from the State Water Board dated August 7, 2014, and from the USEPA dated December 24, 2013, the PMSD criteria only apply to compliance for NOEC and the sublethal endpoints of the NOEC, and therefore are not used to interpret TST results.

D. Final Effluent Limitations

1. Satisfaction of Anti-Backsliding Requirements

NPDES permits must conform with Anti-backsliding requirements discussed in section III.C.5 of this Fact Sheet. These Anti-backsliding provisions require effluent limitations in a reissued permit to be as stringent as those in the previous permit, with some exceptions where limitations may be relaxed. This permit complies with all applicable federal and State Anti-backsliding regulations. The effluent limitations in this Order are at least as stringent as the effluent limitations in Order No. R9-2011-0019.

2. Satisfaction of Antidegradation Policies

The WDRs for the Discharger must conform with antidegradation requirements discussed in section III.C.4 of this Fact Sheet. The antidegradation policies require that beneficial uses and the water quality necessary to maintain those beneficial uses in the receiving waters of the discharge shall be maintained and protected, and, if existing water quality is better than the quality required to maintain beneficial uses, the existing water quality shall be maintained and protected unless allowing a lowering of water quality is necessary to accommodate important economic and social development or consistent with maximum benefit to the people of California. When a significant lowering of water quality is allowed by the San Diego Water Board, an antidegradation analysis is required in accordance with the State Water Board's Administrative Procedures Update (July 2, 1990), *Antidegradation Policy Implementation for NPDES Permitting*.

This Order complies with the antidegradation provision of 40 CFR section 131.12 and State Water Board Resolution No. 68-16. The effluent limitations in this Order are at least as stringent as the effluent limitations in Order No. R9-2011-0019, and no degradation of the receiving water is expected.

3. Stringency of Requirements for Individual Pollutants

This Order contains both technology-based and WQBELs for individual pollutants. The TBELs consist of restrictions on CBOD₅, TSS, oil and grease, settleable solids, turbidity, and pH. Restrictions on these pollutants are discussed in section IV.B of this Fact Sheet. This Order's technology-based pollutant restrictions implement the minimum, applicable federal technology-based requirements. These limitations are not more stringent than required by the CWA.

WQBELs have been derived to implement water quality objectives that protect beneficial uses. Both the beneficial uses and the water quality objectives have been approved

pursuant to federal law and are the applicable federal water quality standards. The procedures for calculating the individual WQBELs are based on the Ocean Plan, which was approved by USEPA on February 14, 2006 and has since been further amended. All beneficial uses and water quality objectives contained in the Basin Plan were approved under State law and submitted to and approved by USEPA prior to May 30, 2000. Any water quality objectives and beneficial uses submitted to USEPA prior to May 30, 2000, but not approved by USEPA before that date, are nonetheless "applicable water quality standards for purposes of the CWA" pursuant to 40 CFR section 131.21(c)(1). Collectively, this Order's restrictions on individual pollutants are no more stringent than required to implement the requirements of the CWA.

- E. Interim Effluent Limitations Not Applicable
- F. Land Discharge Specifications Not Applicable
- G. Recycling Specifications Not Applicable

V. RATIONALE FOR RECEIVING WATER LIMITATIONS

Receiving water limitations of this Order are derived from the water quality objectives for ocean waters established by the Basin Plan and the Ocean Plan.

Prior to 2009, the San Diego Water Board interpreted the Bacterial Characteristics Water-contact Standards of the Ocean Plan to apply only in the zone bounded by the shoreline and a distance 1,000 feet from the shoreline or the 30-foot depth contour, whichever is further from the shoreline, and within kelp beds. The Ocean Plan provides that these Bacteriological Standards also apply in designated areas outside this zone used for water contact sports, as determined by the Regional Water Boards (i.e., all waters designated with the contact water recreation (REC-1) beneficial use). These designated areas must be specifically defined in the Basin Plan. Because the San Diego Water Board has designated the ocean waters with the REC-1 beneficial use in the Basin Plan, the Ocean Plan Bacterial Standards apply throughout State of California territorial marine waters in the San Diego Region, which extend from surface to bottom, out to three nautical miles from the shoreline. This interpretation has been confirmed by USEPA.

As stated in section IV.C.3 of this Fact Sheet, the near shore and offshore receiving water monitoring results for total coliform, fecal coliform, and enterococcus between January 2011 and June 2018 consistently complied with the Ocean Plan Bacterial Standards.

VI. RATIONALE FOR PROVISIONS

A. Standard Provisions

Standard Provisions, which apply to all NPDES permits in accordance with 40 CFR section 122.41, and additional conditions applicable to specified categories of permits in accordance with 40 CFR section 122.42, are provided in the Standard Provisions (Attachment D).

Sections 122.41(a)(1) and (b) through (n) of 40 CFR establish conditions that apply to all State-issued NPDES permits. These conditions must be incorporated into the permits either expressly or by reference. If incorporated by reference, a specific citation to the regulations must be included in the order. Section 123.25(a)(12) of 40 CFR allows the State to omit or modify conditions to impose more stringent requirements. In accordance with 40 CFR section 123.25, this Order omits federal conditions that address enforcement authority specified in 40 CFR sections 122.41(j)(5) and (k)(2) because the enforcement authority under the Water Code is more stringent. In lieu of these conditions, this Order incorporates by reference Water Code section 13387(e).

B. Special Provisions

1. Reopener Provisions

This Order may be re-opened and modified, revoked and reissued, or terminated for cause in accordance with the provisions of 40 CFR parts 122, 123, 124, and 125. The San Diego Water Board may reopen the permit to modify permit conditions and requirements. Causes for modification include, but are not limited to, revisions to effluent limitations, receiving water requirements, monitoring and reporting requirements; participation in the Southern California Coastal Water Research Project (SCCWRP) monitoring program or other regional or water body monitoring coalition as determined by the San Diego Water Board; revisions to sludge use or disposal practices; or adoption of new or revised regulations, water quality control plans, or policies by the State Water Board or the San Diego Water Board, including revisions to the Basin Plan or Ocean Plan.

2. Special Studies and Additional Monitoring Requirements

a. Spill Prevention and Response Plans

The CWA largely prohibits any discharge of pollutants from point sources to waters of the U.S. except as authorized under an NPDES permit. In general, any point source discharge of sewage effluent to waters of the U.S. must comply with technology-based, secondary treatment standards, at a minimum, and any more stringent requirements necessary to meet applicable water quality standards and other requirements. The unpermitted discharge of wastewater to waters of the U.S. is illegal under the CWA. Further, the Basin Plan prohibits discharges of waste to land, except as authorized by WDRs or the terms described in Water Code section 13264. The Basin Plan also prohibits the unauthorized discharge of treated or untreated sewage to waters of the State or to a storm water conveyance system. Further, Discharge Prohibitions III.A and III.B of this Order prohibits the discharge of waste from the Facilities to a location other than Discharge Point No. 001.

Sanitary collection and treatment systems experience periodic failures resulting in discharges that may affect waters of the U.S. and/or State. There are many factors which may affect the likelihood of a spill. To ensure appropriate funding, management, and planning to reduce the likelihood of a spill, and to increase the level of response if a spill does occur, this Order requires the Discharger to maintain and implement Spill Prevention and Response Plans.

b. Spill Reporting Requirements

To determine compliance with Discharge Prohibitions III.A and III.B and provide appropriate notification to the general public for the protection of public health, spill reporting requirements have been established in section VI.C.2.b of this Order.

3. Best Management Practices and Pollution Prevention

The Pollutant Minimization Program is based on the requirements of the section III.C.9 of the Ocean Plan.

4. Construction, Operation, and Maintenance Specifications

a. This Order carries over provisions from Order No. R9-2011-0019 to ensure that new treatment facilities and expansions of existing treatment facilities are completely constructed and operable prior to initiation of the discharge from the new or expanded facilities.

- b. This Order carries over a provision from Order No. R9-2011-0019 to ensure the Facilities are protected against the impact of storm events.
- c. This Order adds a provision to ensure the Facilities are protected against regional impacts due to climate change (e.g., sea level rise and floods).
- d. This Order adds a provision based on the requirements of 40 CFR section 122.41(e) to ensure the Facilities have adequate power.

5. Special Provisions for Publicly-Owned Treatment Works (POTWs)

a. Ensuring Adequate Treatment Plant Capacity

Order No. R9-2011-0019 required the Discharger to submit a written report to the Executive Officer within 90 days after the monthly average influent flow rate equals or exceeds 75 percent of the secondary treatment design capacity of the EWPCF or the MWRP. In lieu of a written report for each time the monthly average influent flow rate equals or exceeds 75 percent of the secondary treatment design capacity, the requirement has been changed to require the report be submitted four years prior to the time wastewater flows are projected to reach plant capacity, as stated in title 23, section 2232 of the CCR. The revised requirement states:

Four years prior to reaching POTW design capacity, the Discharger shall submit a Treatment Plant Capacity Report to the San Diego Water Board showing how flow volumes will be prevented from exceeding existing capacity or how capacity will be increased. A notification and copy of the report shall be sent to appropriate local elected officials, local permitting agencies, and the press. The required technical report shall be reviewed, approved, and jointly submitted by all planning and building departments having jurisdiction in the area served by the POTW. Opportunities for public participation and involvement are required during the preparation and development of the technical report. The report shall be accompanied by a statement outlining how interested persons were involved in the preparation of the technical report.

If the San Diego Water Board finds that the technical report indicates adequate steps are not being taken to address the capacity problem, the San Diego Water Board will adopt a time schedule order or other enforcement order. Such action will be preceded by notice and a hearing.

b. **Pretreatment Program**

The federal CWA section 307(b), and federal regulations, 40 CFR part 403, require POTWs to develop an acceptable industrial pretreatment program. A pretreatment program is required to prevent the introduction of pollutants, which will interfere with treatment plant operations or sludge disposal, and prevent pass through of pollutants that exceed water quality objectives, standards, or permit limitations. Pretreatment requirements are imposed pursuant to 40 CFR part 403.

The Discharger's implementation and enforcement of its approved pretreatment program is an enforceable condition of this Order. If the Discharger fails to perform the pretreatment functions, the San Diego Water Board, the State Water Board, or USEPA may take enforcement actions against the Discharger as authorized by the CWA and Water Code.

c. Sludge (Biosolids) Requirements

The use and disposal of biosolids within the U.S. is regulated under State and federal laws and regulations, including permitting requirements and technical standards included in 40 CFR part 503. The Discharger is required to comply with the standards and time schedules contained in 40 CFR part 503 for biosolids used or disposed of within the U.S.

Title 27, division 2, subdivision 1, section 20005 of the CCR establishes approved methods for the disposal of collected screenings, residual sludge, biosolids, and other solids removed from liquid wastes. Requirements to ensure the Discharger disposes of solids in compliance with State and federal regulations have been included in this Order.

d. Collection System

The State Water Board issued Order 2006-0003-DWQ, *Statewide General Waste Discharge Requirements for Sanitary Sewer System* (Statewide General SSO Order) on May 2, 2006. The State Water Board amended the MRP for the Statewide General SSO Order through Order WQ 2013-0058-EXEC on August 6, 2013. The Statewide General SSO Order requires public agencies that own or operate sanitary sewer systems greater than one mile in length that collect and/or convey untreated or partially treated wastewater to a POTW to enroll for coverage and comply with the Statewide General SSO Order. The Statewide General SSO Order requires agencies to develop Sanitary Sewer Management Plans (SSMPs) and report all sanitary sewer overflows, among other requirements and prohibitions.

The Statewide General SSO Order contains requirements for operation and maintenance of collection systems and for reporting and mitigating sanitary sewer overflows that are more extensive, and therefore, more stringent than the requirements under federal standard provisions. The public agencies that are discharging wastewater into the Facilities' sewage collection system were required to obtain enrollment for regulation under the Statewide General SSO Order by December 1, 2006.

The San Diego Water Board issued Order No. R9-2007-0005, *Waste Discharge Requirements for Sewage Collection Agencies in the San Diego Region (Regional General SSO Order)*. Order No. R9-2007-0005 is more stringent and prescriptive than the Statewide General SSO Order. Agencies that are enrolled under the Statewide General SSO Order are also required to also comply with the Regional General SSO Order.

e. Requirements for Receipt of Anaerobically Digestible Material

Some POTWs choose to accept organic material such as food waste, fats, oils, and grease into their anaerobic digesters for co-digestion to increase production of methane and other biogases for energy production and to prevent such materials from being discharged into the collection system, which could cause sanitary sewer overflows. The California Department of Resources Recycling and Recovery has proposed an exemption from requiring Process Facility/Transfer Station permits where this activity is regulated under WDRs or NPDES permits. The proposed exemption is restricted to anaerobically digestible material that has been prescreened, slurried, and processed/conveyed in a closed system to be codigested with regular POTW sludge. The proposed exemption requires that a POTW develop Standard Operating Procedures (SOPs) for the proper handling,

processing, tracking, and management of the anaerobically digestible material before it is received by the POTW.

The SOPs are required for POTWs that accept hauled food waste, fats, oil, and grease for injection into anaerobic digesters. The development and implementation of SOPs for management of these materials is intended to allow the California Department of Resources Recycling and Recovery to exempt this activity from separate and redundant permitting programs. If the POTW does not accept food waste, fats, oil, or grease for resource recovery purposes, it is not required to develop and implement SOPs.

- 6. Other Special Provisions Not Applicable
- 7. Compliance Schedules Not Applicable

VII. RATIONALE FOR MONITORING AND REPORTING REQUIREMENTS

CWA section 308 and 40 CFR sections 122.41(h), (j)-(l), 122.44(i), and 122.48 require that all NPDES permits specify monitoring and reporting requirements. Water Code sections 13267 and 13383 also authorize the San Diego Water Board to establish monitoring, inspection, entry, reporting, and recordkeeping requirements. The MRP (Attachment E), establishes monitoring, reporting, and recordkeeping requirements that implement federal and State requirements. The following provides the rationale for the monitoring and reporting requirements contained in the MRP (Attachment E) for the Facilities.

A. Core Monitoring Requirements

1. Influent Monitoring

Influent monitoring is required to determine the effectiveness of the source control program, to assess the performance of treatment facilities, and to evaluate compliance with effluent limitations. Influent monitoring frequencies and sample types for flow, CBOD $_5$, and TSS have been retained from Order No. R9-2011-0019 for the EWPCF and the MWRP. This Order removes influent monitoring for BOD $_5$ because this Order does not contain any limitations for BOD $_5$.

Refer to section III.A of the MRP (Attachment E).

2. Effluent Monitoring

Effluent monitoring is required to determine compliance with the conditions of this Order, to identify operational problems, to improve plant performance, and to conduct reasonable potential analyses for subsequent orders. Effluent monitoring also provides information on wastewater characteristics for use in interpreting water quality and biological data. Effluent monitoring requirements have been carried over from Order No. R9-2011-0019, with the following exceptions.

- This Order increases the monitoring frequency for CBOD₅ from three days per week to five days per week consistent with monitoring programs in other POTW permits recently adopted by the San Diego Water Board.
- This Order adds total dissolved solids to evaluate whether the dilution credit
 established in Order No. R9-2005-0219 is still applicable and appropriate and to reassess the dilution credit if the brine discharges from the CWRF changes effluent
 quality discharged at Discharge Point No. 001.

- This Order adds quarterly monitoring requirements for total coliform, fecal coliform, and enterococcus to gather data for use in RPAs for future permit reissuances and to document the effluent's relationship with the receiving water monitoring data.
- This Order decreases the monitoring frequency for metals, cyanide, phenols, endosulfan, endrin, and HCH from quarterly to semiannually consistent with monitoring programs in other POTW permits recently adopted by the San Diego Water Board.
- As noted in section IV.C.5 of this Fact Sheet, this Order removes the requirement to monitor for acute toxicity in the effluent.
- This Order increases the monitoring frequency for chronic toxicity from quarterly to monthly to determine compliance with the maximum daily effluent limitation for chronic toxicity.
- For this Order, the Discharger may apply the performance goal for both chromium (VI) and chromium (III) as a total chromium performance goal. The Ocean Plan allows dischargers to meet the objective for chromium (VI) as a total chromium objective (footnote a, of Table 1 of the Ocean Plan). Total chromium includes both chromium (VI) and chromium (III) and applicable federal regulations in 40 CFR 136 under the CWA do not specify an analytical method for chromium (III)⁵. Thus, this Order allows the Discharger to also meet the objective for chromium (III) as a total chromium objective. If the Discharger only monitors for total chromium to meet the requirements for both chromium (VI) and chromium (III), the total chromium data will be used to determine if reasonable potential exists for both chromium (VI) and chromium (III) in future permit reissuances and/or updates.

Refer to section III.B of the MRP (Attachment E).

3. Whole Effluent Toxicity Testing Requirements

This Order contains chronic toxicity effluent limitations as described in section IV.C.5 of this Fact Sheet.

Consistent with the requirements of the Ocean Plan, section III.C.6 of the MRP (Attachment E) requires the Discharger to develop an Initial Investigation Toxicity Reduction Evaluation (TRE) Work Plan and submit the Initial Investigation TRE Work Plan within 90 days of the effective date of this Order. The Initial Investigation TRE Work Plan must describe steps the Discharger intends to follow if the effluent limitation for chronic toxicity is exceeded.

Section III.C.10 of the Ocean Plan requires a TRE if a discharge consistently exceeds an effluent limitation based on a toxicity objective in Table 1 of the Ocean Plan. To determine if the discharge consistently exceeds the toxicity effluent limitation, this Order requires the Discharger to notify the San Diego Water Board and to accelerate toxicity testing if the effluent limitation for chronic toxicity is exceeded in any one test. If any of the additional tests demonstrate toxicity, in accordance with section III.C.10 of the Ocean Plan, the Discharger is required to submit a Detailed TRE Work Plan in accordance with the its submitted Initial Investigation TRE Work Plan and USEPA guidance⁶ which shall

⁵ In order to obtain a value for chromium (III), two separate methods must be used: one for total chromium determination and one for chromium (VI) determination. The value for chromium (III) is obtained by subtracting the chromium (VI) value from the total chromium value.

⁶ See (a) TRE Guidance for Municipal Wastewater Treatment Plants (EPA 833-B-99-002, 1999); (b) Generalized Methodology for Conducting Industrial Toxicity Reduction Evaluations (EPA/600/2-88/070); Toxicity

include: further steps taken by the Discharger to investigate, identify, and correct the causes of toxicity; actions the Discharger will take to mitigate the effects of the discharge and prevent the recurrence of toxicity; and a schedule for these actions. The Discharger must also implement a Toxicity Identification Evaluation (TIE), as necessary, based upon the magnitude and persistence of toxicity effluent limitation exceedances. Once the source of toxicity is identified, the Discharger must take all reasonable steps to reduce the toxicity to meet the chronic toxicity effluent limitation identified in section IV.A of this Order.

The above accelerated monitoring (a minimum of four succeeding tests performed at 14-day intervals) is based on the probability of encountering at least one toxicity exceedance assuming a true, but unknown level of occurrence.

Within 30 days of completion of the TRE, the Discharger must submit the results of the TRE, including a summary of the findings, data generated, a list of corrective actions taken or planned to achieve consistent compliance with the toxicity effluent limitation of this Order and prevent recurrence of exceedances of those effluent limitation, and a time schedule for implementation of any planned corrective actions. The Discharger must implement any planned corrective actions in the TRE Final Report in accordance with the specified time schedule, unless otherwise directed in writing by the San Diego Water Board. The corrective actions and time schedule must be modified at the direction of the San Diego Water Board.

Refer to section III.C of the MRP (Attachment E).

B. Receiving Water Monitoring Requirements

The receiving water and sediment monitoring requirements set forth below are designed to measure the effects of the EOO discharge on the receiving water. These monitoring requirements will remain in effect on an interim basis, pending development of a new and updated monitoring and assessment program.

Refer to section IV of the MRP (Attachment E).

1. Surf Zone Water Quality Monitoring Requirements

Surf zone water quality monitoring is required to determine if the effluent is causing or contributing to exceedances of the water quality standards in the surf zone, the area where the ocean surface waves come closer to shore and break. For surf zone stations S1 through S5, weekly monitoring for total and fecal coliform and enterococcus bacteria has been carried over from Order No. R9-2011-0019. The Ocean Plan requires repeat sampling if a single sample exceeds any of the bacterial single sample maximum standards. This requirement has been carried over from Order No. R9-2011-0019.

Refer to section IV.A of the MRP (Attachment E).

2. Near Shore and Offshore Water Quality Monitoring Requirements

Near shore and offshore water quality monitoring is required to determine if the effluent is causing or contributing to exceedances of the water quality standards outside of the ZID, to determine the fate of the effluent plume, and to gather data for future permit

Identification Evaluation, Phase I (EPA/600/6-91/005F); (c) Methods for Aquatic Toxicity Identification Evaluations, Phase II (EPA/600/R-92/080); (d) Methods for Aquatic Toxicity Identification Evaluations, Phase III (EPA/600/R-92/081); and (e) Marine Toxicity Identification Evaluation (TIE): Phase I Guidance Document (EPA/600/R-96-054,1996).

reissuances. Near shore and offshore monitoring requirements have been carried over from Order No. R9-2011-0019 with the following exceptions:

- a. For near shore monitoring requirements, this Order adds monitoring requirements for temperature, depth, dissolved oxygen, light transmittance, pH, and salinity to better understand the characteristics of the wastewater plume.
- b. For offshore monitoring requirements, this Order changes the pH monitoring from a grab sample at the surface to profile monitoring; the temperature, dissolved oxygen, and light transmittance monitoring from surface, mid-depth, and bottom to profile monitoring; and the conductivity surface, mid-depth, and bottom monitoring to salinity profile monitoring. These changes are also made to better understand the characteristics of the wastewater plume.
- c. Monitoring frequency at near shore and offshore stations has been reduced from monthly to quarterly to help offset the costs of additional monitoring requirements and the development of a Plume Tracking Monitoring Program.

Refer to sections IV.B of the MRP (Attachment E).

3. Benthic Monitoring Requirements

Sediments integrate constituents that are discharged to the ocean. Most particles that come from the EOO discharge, and any associated contaminants, will eventually settle to the seafloor where they are incorporated into the existing sediments. Sediments can accumulate these particles over the years until the point where sediment quality has degraded and beneficial uses are impaired.

Section IV.C of the MRP (Attachment E) requires periodic assessment of sediment quality to evaluate potential effects of the EOO discharge and compliance with narrative water quality standards specified in the Ocean Plan. The required assessment consists of the measurement and integration of three lines of evidence: 1) physical and chemical properties of seafloor sediments, 2) seafloor sediment toxicity to assess bioavailability and toxicity of sediment contaminants, and 3) ecological status of the biological communities (benthos) that live in or on the seafloor sediments.

The benthic community is strongly affected by sediment composition (e.g., sand, silt, and clay distributions), sediment quality (e.g., chemistry, toxicity), and water quality. Because benthic macroinvertebrates (e.g., infauna) are dependent on their surroundings, they often serve as important biological indicators that reflect the overall conditions of the marine environment.

Benthic monitoring requirements have been updated from Order No. R9-2011-0019 to provide more detail on monitoring frequency, methods, and analyses. This Order adds monitoring requirements for selenium, iron, tin, aluminum, total nitrogen, total organic carbon, pesticides, DDT, PCBs, and PAHs to help determine if concentrations of pollutants in marine sediments are at levels that would degrade the benthic community. This Order removes the monitoring requirements for biochemical oxygen demand, chemical oxygen demand, cyanide, and radioactivity.

This Order also requires sediment toxicity analyses at each offshore station. Sediment toxicity is a measure of the response of invertebrates exposed to surficial sediments under controlled laboratory conditions. The sediment toxicity line of evidence is used to assess both pollutant-related biological effects and exposure and provides a measure of exposure to all pollutants present, including non-traditional or unmeasured chemicals.

To help facilitate collaboration with other agencies (e.g., dischargers to the Oceanside Ocean Outfall and/or San Elijo Ocean Outfall), receiving water sediment monitoring may be conducted anytime within the permit term, with the results due no later than 180 days before the expiration of this Order. This Order requires the development of a Sediment Monitoring Work Plan, which includes a schedule for completion of sediment sampling and submission of the results, protocols for sediment sample collection and processing, and the proposed methods for analyzing the sediment data and integrating the three lines of evidence.

Refer to section IV.C of the MRP (Attachment E).

4. Fish and Macroinvertebrate Monitoring Requirements

Marine aquatic invertebrates are excellent indicators of ecosystem health because they are ubiquitous, abundant, diverse, and typically sedentary. The growth, survival, and reproduction of aquatic invertebrates are all sensitive to declines in environmental health, making analysis of assemblage structure a good ecosystem monitoring tool. Additionally, many pollutants discharged into receiving waters have the potential to bioaccumulate and persist in the tissues of aquatic organisms, including marine fishes. Chemical pollutants that bioaccumulate tend to magnify in concentration as they pass through the aquatic food chain. Fish monitoring data is required to assess the human health risks for individuals who may consume fish and to assess trends of contaminants levels in the receiving water over time.

Fish and invertebrate monitoring requirements have been updated from Order No. R9-2011-0019 to provide more detail on monitoring frequency, methods, and analyses. This Order changes the monitoring period from once during year four of the permit term to once in the permit term, with the results due no later than 180 days before the expiration of this Order.

This Order also requires the analyses of fish tissue samples once per permit term to determine if concentrations of pollutants are bioaccumulating to levels that are harmful to human health or degrade marine communities. The fish targeted for tissue analysis are: 1) flatfish, which have greater exposure to pollutants sources such as sediment and sediment-dwelling prey; and 2) rockfish, which are commonly targeted by commercial and recreational fishers. Flatfish tissue samples will be collected at or near the trawl stations. The four trawl stations are classified into three zones for the purpose of collecting sufficient numbers of fish for tissue analyses. Trawl Zone 1 represents the nearfield zone, defined as the area within a 1-km radius of stations T2 and/or T3; Trawl Zone 2 is considered the northern farfield zone, defined as the area within a 1-km radius of station T4; and Trawl Zone 3 is considered the southern farfield zone, and is defined as the area centered within a 1-km radius of station T1. Rockfish tissue sample will be collected by hook and line or by setting baited lines from within zones surrounding rig fishing stations RF1, RF2, and RF3. Rig Fishing Zone 2 is the nearfield area centered within a 1-km radius of station RF2; Rig Fishing Zone 1 represents the southern farfield area centered within 1-km radius of station RF1; and Rig Fishing Zone 3 represents the northern farfield area centered within a 1-km radius of station RF3.

5. Groundwater – Not Applicable

C. Regional Monitoring Requirements

Regional ocean water monitoring provides information about the sources, fates, and effects of anthropogenic contaminants in the coastal marine environment necessary to make assessments over large areas. The large-scale assessments provided by regional monitoring

describe and evaluate cumulative effects of all anthropogenic inputs and enable better decision making regarding protection of beneficial uses of ocean waters. Regional monitoring data assists in the interpretation of core monitoring studies by providing a more accurate and complete characterization of reference conditions and natural variability. Regional monitoring also leads to methods standardization and improved quality control through inter-calibration exercise. The coalitions implementing regional monitoring enable sharing of technical resources, trained personnel, and associated costs. Focusing these resources on regional issues and developing a broader understanding of pollutants effects in ocean waters enables the development of more rapid and effective response strategies. Based on all of these considerations the San Diego Water Board supports regional approaches to monitoring ocean waters.

The Discharger shall, as directed by the San Diego Water Board, participate with other regulated entities, other interested parties, and the San Diego Water Board in development and implementation of new and improved monitoring and assessment programs for ocean waters in the San Diego Region and discharges to those waters.

Refer to section V of the MRP (Attachment E).

1. Kelp Bed Canopy Monitoring Requirements

Kelp consists of a number of species of brown algae. Along the central and southern California coast, giant kelp (*Macrocystis pyrifera*) is the largest species colonizing rocky, and in some cases sandy, subtidal habitats. Giant kelp is an important component of coastal and island communities in southern California, providing food and habitat for numerous animals.

Refer to section V.A of the MRP (Attachment E).

2. Southern California Bight Regional Monitoring Program Participation Requirements

The Southern California Bight (Bight), defined as the concave bend of the shoreline extending from Point Conception to Punta Colonet in Mexico, is host to unique, biologically diverse marine ecosystems that have long been vulnerable to the impacts of human activity. The coastal zone of the Bight hosts nearly 22 million U.S. residents that engage in a wide variety of industrial, military, and recreational activities. Approximately 5,600 miles of watersheds, half of which is highly developed, drain into the Bight. The Southern California Bight Regional Monitoring Program brings together researchers and water-quality managers to pool their resources and work together to investigate the condition of marine ecosystems both spatially and temporally, and extend greater protections to the Bight's diverse habitats and natural resources.

The Discharger is required to participate in the Southern California Bight Regional Monitoring Program coordinated by SCCWRP, or any other coordinator named by the San Diego Water Board, pursuant to Water Code sections 13267 and 13383, and 40 CFR section 122.48. The intent of the Southern California Bight Regional Monitoring Program is to maximize the efforts of all monitoring partners using a more cost-effective monitoring design and to best utilize the pooled scientific resources of the Bight.

During these coordinated sampling efforts, the Discharger's receiving water sampling and analytical effort, as defined in section IV of the MRP (Attachment E), may be reallocated to provide a regional assessment of the impact of the discharge of municipal wastewater to the Bight. In that event, the San Diego Water Board shall notify the Discharger in writing that the requirement to perform the receiving water sampling and analytical effort defined in section IV of the MRP (Attachment E) is suspended for the

duration of the reallocation. Anticipated modifications to the monitoring program will be coordinated so as to provide a more comprehensive picture of the ecological and statistical significance of monitoring results and to determine cumulative impacts of various pollution sources. The level of resources in terms of sampling and analytical effort redirected from the receiving water monitoring program required under section IV of the MRP (Attachment E) shall equal the level of resources provided to implement the regional monitoring and assessment program, unless the San Diego Water Board and the Discharger agree otherwise. The specific scope and duration of the receiving water monitoring program reallocation and redirection shall be determined and set by the San Diego Water Board, in consultation with the Discharger.

Refer to section V.B of the MRP (Attachment E).

D. Special Studies Requirements

- 1. Climate Change Action Plan. Changing climate conditions may fundamentally alter the way POTWs are designed and operated. Climate change research indicates the overarching driver of change is increased atmospheric carbon dioxide (CO₂) from human activity. The increased CO₂ emissions trigger changes to climatic patterns, which increase the intensity of sea level rise and coastal storm surges (Δ Sea Level), lead to more erratic rainfall and local weather patterns (Δ Weather Patterns), trigger a gradual warming of freshwater and ocean temperatures (Δ Water Temperature), and trigger changes to ocean water chemistry (Δ Water pH). The changes to the sea level and weather patterns may affect the Facilities (e.g., flooding, increased influent flows during wet weather, and heat waves). The changes to the water temperature and pH may affect how the receiving waters reacts to the discharges. This Order requires the Discharger to prepare and submit a Climate Change Action Plan (CCAP) within three years of the effective date of this Order.
- 2. Plume Tracking Study. This Order includes a requirement to conduct a Plume Tracking Study. Plume tracking is necessary to determine if the plume is moving towards the shore or surface where it may encroach upon water recreation areas. Additionally, plume direction and mixing have a direct effect on sediment loading as the direction of the plume determines where the discharged particles will eventually settle. While near shore and offshore monitoring can identify if the plume is encroaching upon the water recreation area during typical oceanographic conditions, infrequent sampling at preset intervals is unable to capture atypical oceanographic conditions that may lead to abnormal plume behavior. The Plume Tracking Study will be used to evaluate whether the monitoring methods and locations established in Order Nos. R9-2005-0219 and R9-2011-0019 and reinstated in this Order are still appropriate and applicable.

E. Other Monitoring Requirements

Discharge Monitoring Report-Quality Assurance (DMR-QA) Study Program. Under the authority of section 308 of the CWA (33 U.S.C. section 1318), USEPA requires major and selected minor permittees under the NPDES Program to participate in the annual DMR-QA Study Program. The DMR-QA Study evaluates the analytical ability of laboratories that routinely perform or support self-monitoring analyses required by NPDES permits. There are two options to satisfy the requirements of the DMR-QA Study Program: (1) The Discharger can obtain and analyze a DMR-QA sample as part of the DMR-QA Study; or (2) Per the waiver issued by USEPA to the State Water Board, the Discharger can submit the results of the most recent Water Pollution Performance Evaluation Study from its own laboratories or its contract laboratories. A Water Pollution Performance Evaluation Study is similar to the DMR-QA Study. Thus, it also evaluates a laboratory's ability to analyze wastewater samples to

produce quality data that ensure the integrity of the NPDES Program. The Discharger shall ensure that the results of the DMR-QA Study or the results of the most recent Water Pollution Performance Evaluation Study are submitted annually to the State Water Board. The State Water Board's Quality Assurance Program Officer will send the DMR-QA Study results or the results of the most recent Water Pollution Performance Evaluation Study to USEPA's DMR-QA Coordinator and Quality Assurance Manager.

Refer to section I.H of the MRP (Attachment E)

VIII. PUBLIC PARTICIPATION

The San Diego Water Board has considered the issuance of WDRs that will serve as an NPDES permit for the Facilities. As a step in the WDR adoption process, the San Diego Water Board staff has developed tentative WDRs and has encouraged public participation in the WDR adoption process by providing a period of a minimum of 30 days for public review and comment on the Tentative Order.

A. Notification of Interested Parties

The San Diego Water Board notified the Discharger and interested agencies and persons of its intent to prescribe WDRs for the discharge and provided an opportunity to submit written comments and recommendations. Notification was provided through the North County Union Tribune on June 22, 2018. The Tentative Order was also posted on the San Diego Water Board website and emailed to the Discharger and all known interested parties on June 22, 2018.

The public also had access to the meeting agenda including all supporting documents and any changes in meeting dates and locations through the San Diego Water Board's website at: http://www.waterboards.ca.gov/sandiego/.

B. Written Comments

Interested persons were invited to submit written comments concerning tentative WDRs as provided through the notification process. Comments were due either in person or by mail to the Executive Office at the San Diego Water Board at 2375 Northside Drive, Suite 100, San Diego, CA 92108.

To be fully responded to by staff and considered by the San Diego Water Board, the written comments were due at the San Diego Water Board office by 5:00 p.m. on July 23, 2018.

C. Public Hearing

The San Diego Water Board held a public hearing on the tentative WDRs during its regular Board meeting on the following date and time and at the following location:

Date: **September 12, 2018**

Time: 9:00 AM

Location: Fallbrook Public Utility District

Board/Community Room 990 East Mission Road Fallbrook, California 92088

Interested persons were invited to attend. At the public hearing, the San Diego Water Board heard testimony, pertinent to the discharge, WDRs, and permit. For accuracy of the record, important testimony was requested in writing.

D. Reconsideration of Waste Discharge Requirements

Any person aggrieved by this action of the San Diego Water Board may petition the State Water Board to review the action in accordance with Water Code section 13320 and CCR, title 23, sections 2050. The State Water Board must receive the petition by 5:00 p.m., within 30 calendar days of the date of adoption of this Order at the following address, except that if the thirtieth day following the date of this Order falls on a Saturday, Sunday, or State holiday, the petition must be received by the State Water Board by 5:00 p.m. on the next business day. Petitions may be sent in as follows:

By mail: In Person:

State Water Resources Control Board State Water Resources Control Board

Office of Chief Counsel Office of Chief Counsel

P.O. Box 100, 1001 I Street 1001 I Street Sacramento, CA 95812-0100 Sacramento, California 95814

By email: By fax:

waterqualitypetitions@waterboards.ca.gov (916) 341-5199

For instructions on how to file a petition for review, see:

http://www.waterboards.ca.gov/public_notices/petitions/water_quality/wqpetition_instr.shtml

E. Information and Copying

The ROWD, other supporting documents, and comments received are on file and may be inspected at the address above at any time between 8:30 a.m. and 4:45 p.m., Monday through Friday. Copying of documents may be arranged through the San Diego Water Board by calling (619) 516-1990.

F. Register of Interested Persons

Any person interested in being placed on the mailing list for information regarding the WDRs and NPDES permit should contact the San Diego Water Board, reference these Facilities, and provide a name, address, and phone number.

G. Additional Information

Requests for additional information or questions regarding this Order should be directed to Joann Lim by email at <u>Joann.Lim@waterboards.ca.gov</u> or by phone at (619) 521-3362.

ATTACHMENT G – DISCHARGE PROHIBITIONS CONTAINED IN THE OCEAN PLAN AND BASIN PLAN

I. Ocean Plan Discharge Prohibitions

- **A.** The Discharge of any radiological chemical, or biological warfare agent or high-level radioactive waste into the ocean is prohibited.
- **B.** Waste shall not be discharged to designated Areas of Special Biological Significance except as provided in chapter III.E. of the Ocean Plan.
- **C.** Pipeline discharge of sludge to the ocean is prohibited by federal law; the discharge of municipal and industrial waste sludge directly to the ocean, or into a waste stream that discharges to the ocean, is prohibited. The discharge of sludge digester supernatant directly to the ocean, or to a waste stream that discharges to the ocean without further treatment, is prohibited.
- **D.** The by-passing of untreated wastes containing concentrations of pollutants in excess of those of Table 1 or Table 2 [of the Ocean Plan] is prohibited, except as allowed by Federal Standard Provisions I.G and I.H (Attachment D).

II. Basin Plan Discharge Prohibitions

- **A.** The discharge of waste to waters of the State in a manner causing, or threatening to cause a condition of pollution, contamination or nuisance as defined in Water Code section 13050, is prohibited.
- **B.** The discharge of waste to land, except as authorized by WDRs of the terms described in Water Code section 13264 is prohibited.
- **C.** The discharge of pollutants or dredged or fill material to waters of the United States except as authorized by an NPDES permit or a dredged or fill material permit (subject to the exemption described in Water Code section 13376) is prohibited.
- **D.** Discharges of recycled water to lakes or reservoirs used for municipal water supply or to inland surface water tributaries thereto are prohibited, unless this San Diego Water Board issues an NPDES permit authorizing such a discharge; the proposed discharge has been approved by the State of California Department of Public Health and the operating agency of the impacted reservoir; and the discharger has an approved fail-safe long-term disposal alternative.
- **E.** The discharge of waste to inland surface waters, except in cases where the quality of the discharge complies with applicable receiving water quality objectives, is prohibited. Allowances for dilution may be made at the discretion of the San Diego Water Board. Consideration would include streamflow data, the degree of treatment provided and safety measures to ensure reliability of facility performance. As an example, discharge of secondary effluent would probably be permitted if streamflow provided 100:1 dilution capability.
- **F.** The discharge of waste in a manner causing flow, ponding, or surfacing on lands not owned or under the control of the discharger is prohibited, unless the discharge is authorized by the San Diego Water Board.

- **G.** The dumping, deposition, or discharge of waste directly into waters of the State, or adjacent to such waters in any manner which may permit it's being transported into the waters, is prohibited unless authorized by the San Diego Water Board.
- **H.** Any discharge to a storm water conveyance system that is not composed entirely of storm water is prohibited unless authorized by the San Diego Water Board. [The federal regulations, 40 CFR section 122.26(b)(13), define storm water as storm water runoff, snow melt runoff, and surface runoff and drainage. 40 CFR section 122.26(b)(2) defines an illicit discharge as any discharge to a storm water conveyance system that is not composed entirely of storm water except discharges pursuant to an NPDES permit and discharges resulting from firefighting activities.] [section 122.26 amended at 56 FR 56553, November 5, 1991; 57 FR 11412, April 2, 1992].
- **I.** The unauthorized discharge of treated or untreated sewage to waters of the State or to a storm water conveyance system is prohibited.
- **J.** The discharge of industrial wastes to conventional septic tank/ subsurface disposal systems, except as authorized by the terms described in Water Code section 13264, is prohibited.
- **K.** The discharge of radioactive wastes amenable to alternative methods of disposal into the waters of the State is prohibited.
- **L.** The discharge of any radiological, chemical, or biological warfare agent into waters of the State is prohibited.
- **M.** The discharge of waste into a natural or excavated site below historic water levels is prohibited unless the discharge is authorized by the San Diego Water Board.
- **N.** The discharge of sand, silt, clay, or other earthen materials from any activity, including land grading and construction, in quantities which cause deleterious bottom deposits, turbidity or discoloration in waters of the State or which unreasonably affect, or threaten to affect, beneficial uses of such waters is prohibited.
- **O.** The discharge of treated or untreated sewage from vessels to Mission Bay, Oceanside Harbor, Dana Point Harbor, or other small boat harbors is prohibited.

ATTACHMENT H - DILUTION MODEL INFORMATION

In the process of issuance of a prior order for the Encina Ocean Outfall (EOO) discharge, Order No. R9-2005-0219 adopted by the San Diego Water Board on December 14, 2005, the San Diego Water Board performed modeling and calculations to determine the minimum initial dilution value for the EOO. The minimum initial dilution value was determined to be144 parts seawater to 1 part wastewater (144:1) for the discharge of up to 43.3 MGD of effluent through the EOO. This minimum initial dilution value was used to develop effluent limitations in both Order No. R9-2005-0219 and the subsequent Order No. R9-2011-0019 which was adopted by the San Diego Water Board on April 13, 2011. For this Order, flows for the EOO, documented in the Report of Waste Discharge (ROWD) are the same as those used as the basis for effluent limitations in the two prior Orders. Accordingly, the previously established basis for the minimum initial dilution value of 144 is incorporated by reference into this Order for use in the calculation of effluent limitations. A description of the San Diego Water Board's procedures in determining the minimum initial dilution value, included as Attachment G in Order No. R9-2005-0219, is presented below for background information.

Dilution Model Information as Presented in Attachment H of Order No. R9-2005-0219

The San Diego Water Board determined the minimum initial dilution factor for the discharge of up to 43.3 million gallon per day (MGD) of effluent through the EOO to be 144 using the USEPAapproved computer modeling package, Visual Plumes with the UM3 model. The computer modeling was performed using EOO design characteristics and receiving water density data provided by the Encina Wastewater Authority (EWA or Discharger) for the 12-month period July 2003 through June 2004 and average effluent temperature characteristics. The visual Plumes model package is limited to modeling diffusers with ports all pointing in one direction, while the EOO features ports discharging on both sides of the outfall diffuser. To determine EOO minimum initial dilution (lowest average initial dilution in any month of the year), the San Diego Water Board used the Visual Plumes and UM3 model package to simulate initial dilution under two scenarios. Scenario 1 simulated conditions on each side of the EOO by applying half of the EOO flow through the diffuser ports on that respective half of the outfall; this scenario is appropriate when the discharges from each side of the diffuser do not interact. Scenario 2 simulated conditions in which the total EOO flow is discharged through all the EOO diffuser ports, discharging in the same direction; this scenario simulates conditions when the discharges from each side of the diffuser strongly interact and is a more conservative approach. Minimum initial dilution factors under these two modeling scenarios were approximately the same; however, the results from Scenario 2 modeling were used to determine the minimum initial dilution factor for this permit renewal. These dilution model results are summarized in Table H-1.

Table H-1: Summary of Visual Plumes Dilution Model Results.

Ambient Profile	Effluent Temperature (°C)	Dilution Factor at Last Trap Level	Dilution Factor at Surface
Jan-04	21.3	No Result	261.2
Feb-04	21.1	125.3	148.2
Mar-04	22.0	152.8	No Result
Apr-04	22.5	143.9	No Result
May-04	23.7	152.4	No Result
Jun-04	24.4	185.7	194.4
Jul-03	25.4	162.7	191.5
Aug-03	25.6	158.7	189.1
Sep-03	25.5	148.8	181.5
Oct-03	24.6	137.1	57.7

Nov-03	23.3	126.3	147.2
Dec-03	21.9	143.5	No Result

For each month and for each Visual Plumes run, initial dilution was interpreted to occur either when the plume first reaches the surface, or at the last trapping level when the plume does not surface. The minimum initial dilution was the lowest dilution factor attained using the December 2003 ambient profile.

Information about the EOO and the outfall diffuser were obtained from the EWA's ROWD Supplemental Information (October 2005) and *EWA Ocean Outfall Disposal Capacity Report* (February 28, 1996). The following information and assumptions were used for the input into the model:

<u>Port Diameter</u> – 2.775 inches – Average of forty-four 2.5-inch diameter ports, forty-four 2.75-inch diameter ports, forty-eight 3-inch diameter ports, and two 4-inch diameter ports.

Port Elevation – 4 feet.

<u>Vertical Angle</u> – 5 degrees.

<u>Horizontal Angle</u> – 0 degrees – The EWA indicated that diffuser ports alternated facing 0 degrees and 180 degrees. This model does not have input abilities for a diffuser with ports facing various directions. A single direction for all ports was assigned. This will result in a conservative dilution factor.

Number of Ports – 38 ports.

Port Spacing – 6 feet (half of true spacing between ports on each side of the diffuser).

<u>Acute Mix Zone</u> – Not relevant, value does not affect dilution factor as defined by the State Water Resources Control Board (SWRCB).

Chronic Mix Zone – Not relevant, value does not affect dilution factor as defined by the SWRCB.

Port Depth – 151.5 feet.

<u>Effluent Salinity</u> – 1.48 practical salinity unit (psu) – This value is based on total dissolved solids concentration information contained in the March 2003 ROWD submitted by the EWA in support of Addendum no.2 to Order No. 2000-0036.

<u>Effluent Temperature</u> – See Table 1. The effluent used for modeling for each month is the average of monthly temperature data for the period 2002-2003.

Effluent Concentration – Not relevant, input does not affect dilution factor.

<u>Ambient Data</u> – Monthly ambient data for July 2003 through June 2004 obtained for the 2003-2004 offshore intensive receiving water monitoring program conducted by the EWA. Salinity and temperature data taken at offshore monitoring stations G1, G2, Z1, and Z2 were averaged at each depth and the average values were used in Visual Plumes.

<u>Far-Field Diffusion Coefficient</u> – 0.0003 m0.67/s2 – recommended in the Visual Plumes manual as a conservative value.

<u>Special Settings Tab, Far-Field Diffusivity Option</u> – 4/3 Power Diffusivity was chosen based on the fact that the discharge is occurring in open water.

<u>Special Settings Tab, Diffuser Port Contraction Coefficient</u> -0.61 – based on the use of cylindrical ports in the diffuser.

<u>Special Settings Tab, Standard Light Absorption Coefficient</u> – 0.16 – recommended in the manual as a conservative value.