STATE OF CALIFORNIA CALIFORNIA REGIONAL WATER QUALITY CONTROL BOARD SAN FRANCISCO BAY REGION

STAFF SUMMARY REPORT (John H. Madigan) MEETING DATE: September 13, 2017

 ITEM:
 6B

 SUBJECT:
 Vallejo Flood and Wastewater District, Vallejo Flood and Wastewater District Wastewater Treatment Plant and Wastewater Collection System, Vallejo, Solano County – Reissuance of NPDES Permit

CHRONOLOGY: February 2012 - Permit Reissued

DISCUSSION: This Revised Tentative Order (Appendix A) would reissue the NPDES permit for the Vallejo Flood and Wastewater District Wastewater Treatment Plant, which provides secondary treatment of domestic and industrial wastewater collected from its service area. It discharges secondary-treated wastewater to Mare Island Strait year-round. During high wet-weather flows, it also discharges a blend of primarytreated and secondary-treated wastewater to Carquinez Strait.

> The reissued permit would update the facility description to describe year-round use of the Mare Island Strait outfall and wet-weather use of the Carquinez Strait outfall. It would also require monitoring that more accurately represents wet-weather operations and the plant's overall treatment efficiency. Finally, it would require the District to continue and expand its private sewer lateral repair program and take additional feasible actions to reduce blending.

> We received comments (Appendix B) from the District on a draft permit distributed for review. Appendix C contains our response to those comments. We modified the draft permit as appropriate, including making minor editorial and formatting changes, and the Revised Tentative Order reflects these changes. We expect this order to remain uncontested.

RECOMMEND-

- ATION: Adoption of the Revised Tentative Order.
- FILE: CW-270006
- Appendices:
- A. Revised Tentative OrderB. Comments
- C. Response to Comments

APPENDIX A

Revised Tentative Order





San Francisco Bay Regional Water Quality Control Board

REVISED TENTATIVE ORDER No. R2-2017-XXXX NPDES No. CA0037699

The following discharger is subject to waste discharge requirements (WDRs) set forth in this Order:

Discharger	Vallejo Flood and Wastewater District (formerly Vallejo Sanitation and Flood Control
	District)
Facility Nama	Vallejo Flood and Wastewater District Wastewater Treatment Plant and its collection
Facility Name	system
	450 Ryder Street
Facility Address	Vallejo, CA 94590
	Solano County
CIWQS Place Number	270006

Table 1. Discharger Information

Table 2. Discharge Locations

Discharge Point	Effluent Description	Discharge Point Latitude	Discharge Point Longitude	Receiving Water			
001	Secondary treated effluent	38.0647	-122.2283	Carquinez Strait			
002	Secondary treated effluent	38.0897	-122.2533	Mare Island Strait, a tributary to Carquinez Strait			

Table 3. Administrative Information

This Order was adopted on:	DATE
This Order shall become effective on:	November 1, 2017
This Order shall expire on:	October 31, 2022
CIWQS Regulatory Measure Number	XX
The Discharger shall file a Report of Waste Discharge for updated WDRs in accordance with California Code of Regulations, title 23, and as an application for reissuance of a National Pollutant Discharge Elimination System (NPDES) permit no later than:	February 3, 2022
The U.S. Environmental Protection Agency (U.S. EPA) and the California Regional Water Quality Control Board, San Francisco Bay Region, have classified this discharge as follows:	Major

I, Bruce H. Wolfe, Executive Officer, do hereby certify that this Order with all attachments is a full, true, and correct copy of the Order adopted by the California Regional Water Quality Control Board, San Francisco Bay Region, on the date indicated above.

Contents

I.	Fac	cility Information	3
II.	Fin	dings	3
III.		scharge Prohibitions	
IV.		luent Limitations and Discharge Specifications	
V.		ceiving Water Limitations	
VI.		visions	
	A.	Standard Provisions	7
	B.	Monitoring and Reporting	7
		Special Provisions	
		1. Reopener Provisions	
		2. Effluent Characterization Study and Report	
		3. Pollutant Minimization Program	
		4. Special Provisions for Publicly-Owned Treatment Works (POTWs)	
		5. Other Special Provisions	
		L	

Tables

Table 1. Discharger Information	1
Table 2. Discharge Locations	1
Table 3. Administrative Information	
Table 4. Effluent Limitations	4
Table 5. Specific Tasks to Reduce Blending	12
Table 6. Copper Action Plan	
Table 7. Cyanide Action Plan	

Attachments

Attachment A – Definitions	A-1
Attachment B – Facility Map	B-1
Attachment C – Process Flow Diagram	
Attachment D – Federal Standard Provisions	
Attachment E – Monitoring and Reporting Program (MRP)	
Attachment F – Fact Sheet	
Attachment G - Regional Standard Provisions and Monitoring and Reporting Requirements	G-1

I. FACILITY INFORMATION

Information describing the Vallejo Flood and Wastewater District Wastewater Treatment Plant and its collection system (collectively, the Facility) is summarized in Table 1 and Fact Sheet (Attachment F) sections I and II.

II. FINDINGS

The California Regional Water Quality Control Board, San Francisco Bay Region (Regional Water Board), finds:

- A. Legal Authorities. This Order serves as WDRs pursuant to California Water Code article 4, chapter 4, division 7 (commencing with § 13260). This Order is also issued pursuant to federal Clean Water Act (CWA) section 402 and implementing regulations adopted by U.S. EPA and Water Code chapter 5.5, division 7 (commencing with § 13370). It shall serve as a National Pollutant Discharge Elimination System (NPDES) permit authorizing the Discharger to discharge into waters of the United States as listed in Table 2 subject to the WDRs in this Order.
- **B.** Background and Rationale for Requirements. The Regional Water Board developed the requirements in this Order based on information the Discharger submitted as part of its application, information obtained through monitoring and reporting programs, and other available information. The Fact Sheet contains background information and rationale for the requirements in this Order and is hereby incorporated into and constitutes findings for this Order. Attachments A through E, G, and H are also incorporated into this Order.
- **C. Provisions and Requirements Implementing State Law.** Provision VI.C.5.d of this Order implements State law only. It is not required or authorized under the federal CWA; consequently, a violation of this provision is subject to the enforcement remedies available under the Porter-Cologne Water Quality Control Act.
- **D.** Notification of Interested Parties. The Regional Water Board notified the Discharger and interested agencies and persons of its intent to prescribe these WDRs and provided an opportunity to submit written comments and recommendations. The Fact Sheet provides details regarding the notification.
- **E.** Consideration of Public Comment. The Regional Water Board, in a public meeting, heard and considered all comments pertaining to the discharge. The Fact Sheet provides details regarding the public hearing.

THEREFORE, IT IS HEREBY ORDERED that Order No. R2-2012-0017 (previous order) is rescinded upon the effective date of this Order, except for enforcement purposes, and, in order to meet the provisions of Water Code division 7 (commencing with § 13000) and regulations adopted thereunder and the provisions of the CWA and regulations and guidelines adopted thereunder, the Discharger shall comply with the requirements in this Order. This action in no way prevents the Regional Water Board from taking enforcement action for past violations of the previous order.

III.DISCHARGE PROHIBITIONS

A. Discharge of treated wastewater at a location or in a manner different than described in this Order is prohibited.

- **B.** Discharge at Discharge Point Nos. 001 and 002 is prohibited when treated wastewater does not receive an initial dilution of at least 26:1, as modeled. Compliance shall be achieved by proper operation and maintenance of the discharge outfalls to ensure that they (or any replacements, in whole or in part) are in good working order and are consistent with or can achieve better mixing than that described in Fact Sheet section IV.C.4.a. The Discharger shall address measures taken to ensure this in its application for permit reissuance.
- **C.** Bypass of untreated or partially-treated wastewater to waters of the United States is prohibited, except as provided for in Attachment D section I.G.

Blended wastewater is biologically-treated wastewater blended with wastewater that has been diverted around biological treatment units or advanced treatment units. Such discharges are approved under the bypass conditions stated in 40 C.F.R. 122.41(m)(4) when (1) the Discharger's peak wet weather influent flow volumes exceed the capacity of the secondary treatment units of 35 MGD, (2) the discharge complies with the effluent and receiving water limitations contained in this Order, and (3) the Discharger complies with Provision VI.C.5.a of this Order. Furthermore, the Discharger shall operate the Facility as designed and in accordance with the Operation and Maintenance Manual for the Facility. This means it shall optimize storage and use of equalization units and shall fully use the biological treatment units. This also means it shall fully use the capacity of its Facility to maximize treatment and to minimize sanitary sewer overflows from its collection system. The Discharger shall report incidents of blended effluent discharges in routine monitoring reports and shall monitor this discharge as specified in the attached MRP (Attachment E) and Attachment G.

- **D.** Average dry weather influent flow in excess of 15.5 MGD is prohibited. Average dry weather influent flow shall be determined from three consecutive dry weather months each year, with compliance measured at Monitoring Location INF-001 as described in the Monitoring and Reporting Program (MRP).
- **E.** Any sanitary sewer overflow that results in a discharge of untreated or partially-treated wastewater to waters of the United States is prohibited.

IV. EFFLUENT LIMITATIONS AND DISCHARGE SPECIFICATIONS

A. Effluent Limitations

The Discharger shall comply with the following effluent limitations at Discharge Point Nos. 001 and 002, with compliance measured at Monitoring Locations EFF-001 and EFF-001b combined, and EFF-002, as described in the MRP:

		Effluent Limitations						
Parameter	Units	Average Monthly	Average Weekly	Maximum Daily	Instantaneous Minimum	Instantaneous Maximum		
Carbonaceous Biochemical Oxygen Demand, 5-day @ 20°C (CBOD ₅)	mg/L	25	40					
Total Suspended Solids (TSS)	mg/L	30	45					
Oil and Grease	mg/L	10		20				

Table 4. Effluent Limitations

	Effluent Limitations					
Parameter	Units	Average Monthly	Average Weekly	Maximum Daily	Instantaneous Minimum	Instantaneous Maximum
pH [1]	standard units				6.0	9.0
Chlorine, Total Residual	mg/L					0.0
Ammonia, Total	mg/L as N	44		86		
Copper, Total Recoverable	μg/L	84		120		
Cyanide, Total	μg/L	19		40		
Dioxin-TEQ	μg/L	1.4E-08		2.8E-08		

Unit Abbreviations:

mg/L = milligrams per liter

mg/L as N = milligrams per liter as nitrogen

 $\mu g/L$ = micrograms per liter

Footnote:

^[1] If the Discharger monitors pH continuously, pursuant to 40 C.F.R. section 401.17 the Discharger shall be in compliance with this pH limitation provided that both of the following conditions are satisfied: (i) the total time during which the pH is outside the required range shall not exceed 7 hours and 26 minutes in any calendar month; and (ii) no individual excursion from the required pH range shall exceed 60 minutes.

- **B.** Percent Removal. The average monthly percent removal of CBOD₅ and TSS at Discharge Point Nos. 001 and 002 combined shall not be less than 85 percent (i.e., in each calendar month, the arithmetic mean of CBOD₅ and TSS concentrations in effluent samples collected at Monitoring Locations EFF-001 and EFF-002, as described in the MRP, shall not exceed 15 percent of the arithmetic mean of the CBOD₅ and TSS concentrations in influent samples collected at Monitoring Location INF-001 as described in the MRP). For a calendar month in which the Discharger discharges blended effluent at Discharge Point No. 001, the CBOD₅ and TSS monthly arithmetic mean and percent removal shall include results of blended effluent samples collected at Monitoring Location EFF-001b flow-weighted with effluent samples collected at Monitoring Locations EFF-001 and EFF-002.
- **C. Enterococcus.** The geometric mean enterococci bacteria concentration at each of Discharge Point Nos. 001 and 002 shall not exceed 35 most probable number per 100 milliliters (MPN/100 mL) in a calendar month for effluent samples collected at Monitoring Locations EFF-001 and EFF-001b combined, and EFF-002, as described in the MRP.
- **D.** Acute Toxicity. Discharges at Discharge Point Nos. 001 and 002 shall meet the following acute toxicity limitations, with compliance measured at Monitoring Location EFF-001 or EFF-002 as described in the MRP:
 - 1. An 11-sample median value of not less than 90 percent survival; and
 - 2. An 11-sample 90th percentile value of not less than 70 percent survival.

These acute toxicity limitations are defined as follows:

• **11-sample median.** A bioassay test showing survival of less than 90 percent represents a violation of this effluent limit if five or more of the past ten or fewer bioassay tests also show less than 90 percent survival.

• **11-sample 90th percentile.** A bioassay test showing survival of less than 70 percent represents a violation of this effluent limit if one or more of the past ten or fewer bioassay tests also show less than 70 percent survival.

If the Discharger can demonstrate that toxicity exceeding the levels cited above is caused by ammonia and that the ammonia in the discharge complies with the ammonia effluent limitations in Table 4 of this Order, then such toxicity does not constitute a violation of this effluent limitation.

V. RECEIVING WATER LIMITATIONS

- A. The discharge shall not cause the following conditions to exist in receiving waters at any place:
 - **1.** Floating material, including solids, liquids, foams, and scum, in concentrations that cause nuisance or adversely affect beneficial uses;
 - 2. Alteration of suspended sediment in such a manner as to cause nuisance or adversely affect beneficial uses or detrimental increase in the concentrations of toxic pollutants in sediments or aquatic life;
 - 3. Suspended material in concentrations that cause nuisance or adversely affect beneficial uses;
 - 4. Bottom deposits or aquatic growths to the extent that such deposits or growths cause nuisance or adversely affect beneficial uses;
 - **5.** Alteration of temperature beyond present natural background levels, unless it can be demonstrated to the satisfaction of the Regional Water Board that such alteration in temperature does not adversely affect beneficial uses;
 - 6. Changes in turbidity that cause nuisance or adversely affect beneficial uses, or increases from normal background light penetration or turbidity greater than 10 percent in areas where natural turbidity is greater than 50 nephelometric turbidity units;
 - 7. Coloration that causes nuisance or adversely affects beneficial uses;
 - 8. Visible, floating, suspended, or deposited oil or other products of petroleum origin; or
 - **9.** Toxic or other deleterious substances in concentrations or quantities that cause deleterious effects on wildlife, waterfowl, or other aquatic biota, or render any of these unfit for human consumption, either at levels created in the receiving waters or as a result of biological concentration.
- **B**. The discharge shall not cause the following limits to be exceeded in receiving waters at any place within one foot of the water surface:
 - **1.** Dissolved Oxygen 5.0 mg/L, minimum

The median dissolved oxygen concentration for any three consecutive months shall not be less than 80% of the dissolved oxygen content at saturation. When natural factors cause concentrations less than that specified above, the discharge shall not cause further reduction in ambient dissolved oxygen concentrations.

Dissolved Sulfide Natural background levels
 pH The pH shall not be depressed below 6.5 or raised above 8.5. The discharge shall not cause changes greater than 0.5 pH units in

normal ambient pH levels.

- **4.** Nutrients Waters shall not contain biostimulatory substances in concentrations that promote aquatic growths to the extent that such growths cause nuisance or adversely affect beneficial uses.
- C. The discharge shall not cause a violation of any water quality standard for receiving waters adopted by the Regional Water Board or State Water Resources Control Board (State Water Board) as required by the CWA and regulations adopted thereunder. If more stringent water quality standards are promulgated or approved pursuant to CWA section 303, or amendments thereto, the Regional Water Board may revise or modify this Order in accordance with the more stringent standards.

VI. PROVISIONS

A. Standard Provisions

- 1. The Discharger shall comply with all "Standard Provisions" in Attachment D.
- 2. The Discharger shall comply with all applicable provisions of the *Regional Standard Provisions, and Monitoring and Reporting Requirements for NPDES Wastewater Discharge Permits* (Attachment G).

B. Monitoring and Reporting

The Discharger shall comply with the MRP (Attachment E) and future revisions thereto and applicable sampling and reporting requirements in Attachments D and G.

C. Special Provisions

1. Reopener Provisions

The Regional Water Board may modify or reopen this Order prior to its expiration date in any of the following circumstances as allowed by law:

- **a.** If present or future investigations demonstrate that the discharges governed by this Order have or will have, or will cease to have, a reasonable potential to cause or contribute to adverse impacts on water quality or beneficial uses of the receiving waters.
- **b.** If new or revised water quality objectives or total maximum daily loads (TMDLs) come into effect for San Francisco Bay or contiguous water bodies (whether statewide, regional, or site-specific). In such cases, effluent limitations in this Order may be modified as necessary to reflect the updated water quality objectives and wasteload allocations in the TMDLs. Adoption of the effluent limitations in this Order is not

intended to restrict in any way future modifications based on legally-adopted water quality objectives or TMDLs or as otherwise permitted under federal regulations governing NPDES permit modifications.

- **c.** If translator, dilution, or other water quality studies provide a basis for determining that a permit condition should be modified.
- **d.** If State Water Board precedential decisions, new policies, new laws, or new regulations are adopted.
- e. If an administrative or judicial decision on a separate NPDES permit or WDRs addresses requirements similar to this discharge.
- **f.** If the Discharger requests adjustments in effluent limits due to the implementation of stormwater diversion pursuant to the Regional Water Board's Municipal Regional Stormwater Permit (Permit No. CAS612008) for redirecting dry weather and first flush discharges from the storm drain system to the sanitary sewer system as a stormwater pollutant control strategy.
- g. Or as otherwise authorized by law.

The Discharger may request a permit modification based on any of the circumstances above. With any such request, the Discharger shall include antidegradation and anti-backsliding analyses.

2. Effluent Characterization Study and Report

a. Study Elements. The Discharger shall continue to characterize and evaluate the discharge from the following discharge points to verify that the "no" or "unknown" reasonable potential analysis conclusions of this Order remain valid and to inform the next permit reissuance. The Discharger shall collect representative samples at the monitoring stations set forth below, as defined in the MRP, at no less than the frequency specified below:

Discharge Points	Monitoring Location	Minimum Frequency
001 and 002	EFF-001 or EFF-002	Once per year

The samples shall be analyzed for the pollutants listed in Attachment G, Table C, except for those pollutants with effluent limitations where the MRP already requires more frequent monitoring, and except for those pollutants for which there are no water quality criteria (see Fact Sheet Table F-8). Compliance with this requirement shall be achieved in accordance with the specifications of Attachment G sections III.A.1 and III.A.2.

The Discharger shall evaluate on an annual basis if concentrations of any of these pollutants significantly increase over past performance. The Discharger shall investigate the cause of any such increase. The investigation may include, but need not be limited to, an increase in monitoring frequency, monitoring of internal process streams, and monitoring of influent sources. The Discharger shall establish remedial measures addressing any increase resulting in reasonable potential to cause or contribute to an exceedance of applicable water quality objectives. This requirement may be satisfied

through identification of the constituent as a "pollutant of concern" in the Discharger's Pollutant Minimization Program, described in Provision VI.C.3.

b. Reporting Requirements

- **i. Routine Reporting.** The Discharger shall, within 45 days of receipt of analytical results, report the following in the transmittal letter for the appropriate self-monitoring report:
 - (a) Indication that a sample for this characterization study was collected; and
 - (b) Identity of pollutants detected at or above applicable water quality criteria (see Fact Sheet Table F-8 for the criteria) and the detected concentrations of those pollutants.
- **ii. Annual Reporting.** The Discharger shall summarize the annual data evaluation and source investigation in the annual self-monitoring report.
- **iii. Final Report.** The Discharger shall submit a final report that presents all these data with the application for permit reissuance. The Discharger need not resubmit data and information already submitted electronically into CIWQS; however, it shall reference the monthly monitoring reports where it provided such information.

3. Pollutant Minimization Program

- **a.** The Discharger shall continue to improve its existing Pollutant Minimization Program to promote minimization of pollutant loadings to the treatment plant and therefore to the receiving waters.
- **b.** The Discharger shall submit an annual report no later than August 31 each year. Each annual report shall include at least the following information:
 - **i. Brief description of treatment plant.** The description shall include the service area and treatment plant processes.
 - **ii. Discussion of current pollutants of concern.** Periodically, the Discharger shall analyze its circumstances to determine which pollutants are currently a problem and which pollutants may be potential future problems. This discussion shall include the reasons for choosing the pollutants.
 - **iii. Identification of sources for pollutants of concern.** This discussion shall include how the Discharger intends to estimate and identify pollutant sources. The Discharger shall include sources or potential sources not directly within the ability or authority of the Discharger to control, such as pollutants in the potable water supply and air deposition.
 - **iv. Identification of tasks to reduce the sources of pollutants of concern.** This discussion shall identify and prioritize tasks to address the Discharger's pollutants of concern. The Discharger may implement the tasks by itself or participate in group, regional, or national tasks that address its pollutants of concern. The Discharger is

strongly encouraged to participate in group, regional, or national tasks that address its pollutants of concern whenever it is efficient and appropriate to do so. An implementation timeline shall be included for each task.

- v. Outreach to employees. The Discharger shall inform employees about the pollutants of concern, potential sources, and how they might be able to help reduce the discharge of these pollutants of concern into the treatment facilities. The Discharger may provide a forum for employees to provide input.
- vi. Continuation of Public Outreach Program. The Discharger shall prepare a pollution prevention public outreach program for its service area. Outreach may include participation in existing community events, such as county fairs; initiating new community events, such as displays and contests during Pollution Prevention Week; conducting school outreach programs; conducting plant tours; and providing public information in newspaper articles or advertisements, radio or television stories or spots, newsletters, utility bill inserts, or websites. Information shall be specific to target audiences. The Discharger shall coordinate with other agencies as appropriate.
- vii. Discussion of criteria used to measure Pollutant Minimization Program and task effectiveness. The Discharger shall establish criteria to evaluate the effectiveness of its Pollutant Minimization Program. This discussion shall identify the specific criteria used to measure the effectiveness of each task in Provisions VI.C.3.b.iii, iv, v, and vi.
- viii. Documentation of efforts and progress. This discussion shall detail all of the Discharger's Pollutant Minimization Program activities during the reporting year.
- **ix. Evaluation of Pollutant Minimization Program and task effectiveness.** The Discharger shall use the criteria established in Provision VI.C.3.b.vii to evaluate the program and task effectiveness.
- **x.** Identification of specific tasks and timelines for future efforts. Based on the evaluation, the Discharger shall explain how it intends to continue or change its tasks to more effectively reduce the amount of pollutants flowing to the treatment plant, and subsequently in its effluent.
- **c.** The Discharger shall develop and conduct a Pollutant Minimization Program as further described below when there is evidence that a priority pollutant is present in the effluent above an effluent limitation (e.g., sample results reported as detected but not quantified [DNQ] when the effluent limitation is less than the method detection limit [MDL], sample results from analytical methods more sensitive than those methods required by this Order, presence of toxicity, health advisories for fish consumption, or results of benthic or aquatic organism tissue sampling) and either:
 - i. A sample result is reported as DNQ and the effluent limitation is less than the Reporting Level (RL); or
 - **ii.** A sample result is reported as not detected (ND) and the effluent limitation is less than the MDL, using definitions in Attachment A and reporting protocols described in the MRP.

- **d.** If triggered by the reasons set forth in Provision VI.C.3.c, above, the Discharger's Pollutant Minimization Program shall include, but not be limited to, the following actions and submittals:
 - i. Annual review and semi-annual monitoring of potential sources of the reportable priority pollutants, which may include fish tissue monitoring and other bio-uptake sampling, or alternative measures when source monitoring is unlikely to produce useful analytical data;
 - **ii.** Quarterly monitoring for the reportable priority pollutants in the influent to the Facility. The Executive Officer may approve alternative measures when influent monitoring is unlikely to produce useful analytical data;
 - **iii.** Submittal of a control strategy designed to proceed toward the goal of maintaining concentrations of the reportable priority pollutants in the effluent at or below the effluent limitation;
 - **iv.** Implementation of appropriate cost-effective control measures for the reportable priority pollutants, consistent with the control strategy; and
 - **v.** Inclusion of the following specific items within the annual report required by Provision VI.C.3.b above:
 - (a) All Pollutant Minimization Program monitoring results for the previous year;
 - (b) List of potential sources of the reportable priority pollutants;
 - (c) Summary of all actions undertaken pursuant to the control strategy; and
 - (d) Description of actions to be taken in the following year.

4. Special Provisions for Publicly-Owned Treatment Works (POTWs)

- **a. Pretreatment Program.** The Discharger shall implement and enforce its approved pretreatment program in accordance with federal pretreatment regulations (40 C.F.R. part 403); pretreatment standards promulgated under CWA sections 307(b), 307(c), and 307(d); pretreatment requirements specified under 40 C.F.R. section 122.44(j); and the requirements in Attachment H, *Pretreatment Requirements*. The Discharger's responsibilities include, but are not limited to, the following:
 - i. Enforcement of the National Pretreatment Standards of 40 C.F.R. sections 403.5 and 403.6;
 - **ii.** Implementation of its pretreatment program in accordance with legal authorities, policies, procedures, and financial provisions described in the National Pretreatment Program (40 C.F.R. part 403);
 - iii. Submission of reports to the State Water Board and the Regional Water Board as described in Attachment H; and
 - **iv.** Evaluation of the need to revise local limits under 40 C.F.R. section 403.5(c)(1) and, within 180 days following the effective date of this Order, submission of a report describing the changes, with a plan and schedule for implementation.

b. Sludge and Biosolids Management

- i. Sludge and biosolids treatment and storage shall not create a nuisance, such as objectionable odors or flies, or result in groundwater contamination.
- **ii.** Sludge and biosolids treatment and storage facilities shall be adequate to divert surface runoff from adjacent areas, to protect site boundaries from erosion, and to prevent conditions that would cause drainage from stored materials. Adequate protection is defined as protection from at least a 100-year storm and the highest possible tidal state that may occur.
- **iii.** This Order does not authorize permanent onsite sludge or biosolids storage or disposal. A Report of Waste Discharge shall be filed and the site brought into compliance with all applicable regulations prior to commencement of any such activity.
- **c.** Collection System Management. The Discharger is subject to the requirements of, and shall comply with, State Water Board Order No. 2006-0003-DWQ, *Statewide General Waste Discharge Requirements for Sanitary Sewer Systems*, as amended by State Water Board Order No. WQ 2013-0058-EXEC and any subsequent order updating these requirements.

5. Other Special Provisions

a. Specific Tasks to Reduce Blending. The Discharger shall implement the following specific tasks to minimize wet weather diversions and reduce blending in accordance with the following tasks and time schedule:

Task	Compliance Date
1. Report Annually on Implementation of 10-Year Sanitary Sewer Capital Improvement Plan (CIP) Report progress implementing projects with the potential to reduce peak wet weather flows to the plant as identified in the 10-year CIP adopted in June 2017, including progress identifying project funding and an updated implementation schedule.	With annual SMR due February 1, 2018, and annually thereafter
2. Update Storm Drain Master Plan (SDMP) Prepare a new volume for the SDMP, first prepared circa 2002, that documents current conditions and facilities, and updates evaluations, findings, and recommendations for reducing inflow and infiltration (I/I). The updated SDMP shall include a schedule for its implementation.	January 1, 2019
3. Continue Collection System Rehabilitation and Replacement Complete collection system rehabilitation and replacement costing at least \$1.25 million per year, including but not limited to collection system improvements listed in the 10-year CIP. Report project descriptions and expenditures.	With annual SMR due February 1, 2019, and annually thereafter
 4. Implement Asset Management Program a. Complete and implement an Asset Management Program for critical plant, pump station, and collection system assets based on U.S. EPA's Asset Management Framework. The Asset Management Program shall identify sanitary sewer segments with the highest potential to reduce I/I. It shall also include an assessment of collection system 	Complete by July 1, 2019 Report with annual SMR due

Table 5. Specific Tasks to Reduce Blending

condition and an implementation plan to reduce inflow from areas identified in the SDMP as large sources due to flooding.b. Report status of Asset Management Program, providing updates on plant, pump station, and collection system asset conditions.	February 1, 2020, and annually thereafter
5. Update 10-Year CIP Update the 10-Year CIP adopted in June 2017 based on the Asset Management Program required by Task 4. The revised CIP shall update the projects selected to reduce peak wet weather flows to the plant based on the Asset Management Program's identification of sanitary sewer segments with the highest potential to reduce I/I. The revised CIP shall also update the implementation schedule for those projects.	July 1, 2021
6. Implement and Revise Ryder Street Storage Basin Standard Operating Procedures (SOPs) Continue to implement and revise as necessary SOPs for the Ryder Street Storage Basin to reduce blended effluent discharges to the greatest extent permitted in light of the basin's primary purpose of preventing sanitary sewer overflows. Report the implementation status of the revised SOPs, the blended effluent discharges reduced and eliminated, and the manner in which the basin was managed to reduce the duration and magnitude of blended discharges.	With annual SMR due February 1 each year
 7. Continue and Expand Upper Lateral Program a. Make at least \$450,000 per year available for direct reimbursements to property owners for repair or replacement of upper laterals and promote the program to commercial and residential customers directly and through community groups and local media. Such outreach shall include targeted outreach to introduce the Upper Lateral Program to realtors and to property sellers and buyers at the point of sale. The Discharger shall also target combined sewer main / lower lateral / upper lateral repair projects at portions of its service area with high I/I. b. Report estimated number of upper laterals needing repair or replacement, number of upper laterals repaired or replaced, amount property owners were reimbursed, and public outreach efforts to promote program. c. Review sections of the District Code governing the Upper Lateral Program's effectiveness and the number of laterals replaced annually to the District's Board of Directors. 	Report with annual SMR due February 1 each year
8. Update Sanitary Sewer Overflow Elimination Plan (SSOEP) Prepare a new volume for the District's 2000-2010 SSOEP that documents current conditions and facilities, and updates evaluations, findings, and recommendations for reducing I/I. Recommendations may include work already in the Sanitary Sewer 10-year CIP (Task 1).	Submit with application for permit reissuance 270 days prior to Order expiration date
9. No Feasible Alternatives Analysis If seeking to continue to bypass peak wet weather flows around the secondary treatment units based on 40 C.F.R. 122.41(m)(4)(i)(A)-(C), complete a utility analysis that contains all elements described in part 1 of the No Feasible Alternatives Analysis Process in U.S. EPA's proposed peak wet weather policy (<i>National Pollutant Discharge Elimination</i> <i>System Permit Requirements for Peak Wet Weather Discharges from</i> <i>Publicly Owned Treatment Works Treatment Plants Serving Separate</i> <i>Sanitary Sewer Collection Systems</i> , Fed. Reg. Vol. 70, No. 245, pages 76013-76018, December 22, 2005) and demonstrate that the Discharger has met the requirements for Regional Water Board approval listed in Attachment D section I.G.3.	Submit with application for permit reissuance 270 days prior to Order expiration date

b. Copper Action Plan. The Discharger shall implement pretreatment, source control, and pollution prevention for copper in accordance with the following tasks and time schedule:

	Task	Compliance Date
1.	 Implement Copper Control Program Continue implementing existing program described in the Discharger's plan dated August 1, 2009, to reduce identified copper sources, including, as applicable, taking the following actions: a. Providing education and outreach to the public (e.g., focusing on proper pool and spa maintenance and plumbers' roles in reducing corrosion); b. If corrosion is a significant copper source, working cooperatively with local water purveyors to reduce and control water corrosivity, as appropriate, and ensuring that local plumbing contractors implement best management practices to reduce corrosion in pipes; and c. Educating plumbers, designers, and maintenance contractors for pools and spas to encourage best management practices that minimize copper discharges. 	Implementation shall be ongoing
2.	Implement Additional Actions If the Regional Water Board notifies the Discharger that the three-year rolling mean dissolved copper concentration in San Pablo Bay exceeds $3.0 \ \mu g/L$, then within 90 days of the notification, evaluate the effluent copper concentration trend and, if it is increasing, develop and begin implementation of additional measures to control copper discharges. Report the conclusion of the trend analysis and provide a schedule for any new actions to be taken within the next 12 months.	With next annual pollution prevention report due August 31 (at least 90 days following notification)
3.	Report Status Submit an annual report documenting copper control program implementation that evaluates the effectiveness of the actions taken, including any additional actions required by Task 2 above, and provides a schedule for actions to be taken within the next 12 months.	With annual pollution prevention report due August 31 each year

Table 6. Copper Action Plan

c. Cyanide Action Plan. The Discharger shall implement monitoring and surveillance, pretreatment, source control, and pollution prevention for cyanide in accordance with the following tasks and time schedule:

	Task	Compliance Date
1.	Review Potential Cyanide Sources Submit an up-to-date inventory of potential cyanide sources. If no cyanide source is identified, Tasks 2 and 3, below, are not required unless the Discharger receives a request to discharge detectable levels of cyanide to the sewer. In this case, notify the Executive Officer and implement Tasks 2 and 3.	With annual pollution prevention report due August 31, 2018

Table 7. Cyanide Action Plan

	Task	Compliance Date
2.	 Implement Cyanide Control Program Implement a control program to minimize cyanide discharges consisting, at a minimum, of the following elements: a. Inspect each potential source to assess the need to include that source in the control program. b. Inspect sources included in the control program annually. Inspection elements may be based on U.S. EPA guidance, such as <i>Industrial User Inspection and Sampling Manual for POTWs</i> (EPA 831-B-94-01). c. Develop and distribute educational materials regarding the need to prevent cyanide discharges to sources included in the control program. d. Prepare an emergency monitoring and response plan to be implemented if a significant cyanide discharge occurs. If the plant influent cyanide concentration exceeds 7.8 μg/L, the Discharger shall collect a follow-up sample within 5 days of becoming aware of the laboratory results. If the results of the follow-up sample also exceed 7.8 μg/L, then a "significant cyanide discharge" is occurring. 	Implementation shall be ongoing
3.	Implement Additional Measures If the Regional Water Board notifies the Discharger that ambient monitoring shows cyanide concentrations are $1.0 \ \mu g/L$ or higher in the main body of San Francisco Bay, then within 90 days of the notification, commence actions to identify and abate cyanide sources responsible for the elevated ambient concentrations, report on the progress and effectiveness of the actions taken, and provide a schedule for actions to be taken within the next 12 months.	With next annual pollution prevention report due August 31 (at least 90 days following notification)
4.	Report Status of Cyanide Control Program Submit an annual report documenting cyanide control program implementation and addressing the effectiveness of actions taken, including any additional cyanide controls required by Task 3, above, and provide a schedule for actions to be taken within the next 12 months.	With annual pollution prevention report due August 31 each year

d. Anaerobically-Digestible Material. If the Discharger receives hauled-in anaerobicallydigestible material for injection into an anaerobic digester, the Discharger shall notify the Regional Water Board and develop and implement Standard Operating Procedures for this activity. The Standard Operating Procedures shall be developed prior to initiation of hauling. The Standard Operating Procedures shall address material handling, including unloading, screening, or other processing prior to anaerobic digestion; transportation; spill prevention; spill response; avoidance of the introduction of materials that could cause interference, pass through, or upset of the treatment processes; avoidance of prohibited material; vector control; odor control; operation and maintenance; and the disposition of any solid waste segregated from introduction to the digester. The Discharger shall train its staff on the Standard Operating Procedures and maintain records for a minimum of three years for each load received, describing the hauler, waste type, and quantity received. In addition, the Discharger shall maintain records for a minimum of three years for the disposition, location, and quantity of cumulative pre-digestion segregated solid waste hauled offsite.

ATTACHMENT A – DEFINITIONS

Arithmetic Mean (µ)

Also called the average, the sum of measured values divided by the number of samples. For ambient water concentrations, the arithmetic mean is calculated as follows:

Arithmetic mean = $\mu = \Sigma x / n$ where: Σx is the sum of the measured ambient water concentrations, and n is the number of samples.

Average Monthly Effluent Limitation (AMEL)

The highest allowable average of daily discharges over a calendar month, calculated as the sum of all daily discharges measured during a calendar month divided by the number of daily discharges measured during that month.

Average Weekly Effluent Limitation (AWEL)

The highest allowable average of daily discharges over a calendar week (Sunday through Saturday), calculated as the sum of all daily discharges measured during a calendar week divided by the number of daily discharges measured during that week.

Bioaccumulative

Taken up by an organism from its surrounding medium through gill membranes, epithelial tissue, or from food and subsequently concentrated and retained in the body of the organism.

Carcinogenic

Known to cause cancer in living organisms.

Coefficient of Variation

Measure of data variability calculated as the estimated standard deviation divided by the arithmetic mean of the observed values.

Daily Discharge

Either: (1) the total mass of the constituent discharged over the calendar day (12:00 am through 11:59 pm) or any 24-hour period that reasonably represents a calendar day for purposes of sampling (as specified in the permit) for a constituent with limitations expressed in units of mass; or (2) the unweighted arithmetic mean measurement of the constituent over the day for a constituent with limitations expressed in other units of measurement (e.g., concentration).

The daily discharge may be determined by the analytical results of a composite sample taken over the course of one day (a calendar day or other 24-hour period defined as a day) or by the arithmetic mean of analytical results from one or more grab samples taken over the course of the day.

For composite sampling, if 1 day is defined as a 24-hour period other than a calendar day, the analytical result for the 24-hour period is considered the result for the calendar day in which the 24-hour period ends.

Detected, but Not Quantified (DNQ)

Sample result less than the RL, but greater than or equal to the laboratory's MDL. Sample results reported as DNQ are estimated concentrations.

Dilution Credit

Amount of dilution granted to a discharge in the calculation of a water quality-based effluent limitation, based on the allowance of a specified mixing zone. It is calculated from the dilution ratio or determined by conducting a mixing zone study or modeling the discharge and receiving water.

Effluent Concentration Allowance (ECA)

Value derived from the water quality criterion/objective, dilution credit, and ambient background concentration that is used, in conjunction with the CV for the effluent monitoring data, to calculate a long-term average (LTA) discharge concentration. The ECA has the same meaning as wasteload allocation (WLA) as used in U.S. EPA guidance (*Technical Support Document For Water Quality-based Toxics Control*, March 1991, second printing, EPA/505/2-90-001).

Enclosed Bay

Indentation along the coast that encloses an area of oceanic water within a distinct headlands or harbor works. Enclosed bays include all bays where the narrowest distance between the headlands or outermost harbor works is less than 75 percent of the greatest dimension of the enclosed portion of the bay. Enclosed bays include, but are not limited to, Humboldt Bay, Bodega Harbor, Tomales Bay, Drake's Estero, San Francisco Bay, Morro Bay, Los Angeles-Long Beach Harbor, Upper and Lower Newport Bay, Mission Bay, and San Diego Bay. Enclosed bays do not include inland surface waters or ocean waters.

Estimated Chemical Concentration

Concentration that results from the confirmed detection of the substance below the ML value by the analytical method.

Estuaries

Waters, including coastal lagoons, located at the mouths of streams that serve as areas of mixing for fresh and ocean waters. Coastal lagoons and mouths of streams that are temporarily separated from the ocean by sandbars are considered estuaries. Estuarine waters are considered to extend from a bay or the open ocean to a point upstream where there is no significant mixing of fresh water and seawater. Estuarine waters include, but are not limited to, the Sacramento-San Joaquin Delta, as defined in Water Code section 12220, Suisun Bay, Carquinez Strait downstream to the Carquinez Bridge, and appropriate areas of the Smith, Mad, Eel, Noyo, Russian, Klamath, San Diego, and Otay rivers. Estuaries do not include inland surface waters or ocean waters.

Inland Surface Waters

All surface waters of the state that do not include the ocean, enclosed bays, or estuaries.

Instantaneous Maximum Effluent Limitation

Highest allowable value for any single grab sample or aliquot (i.e., each grab sample or aliquot is independently compared to the instantaneous maximum limitation).

Instantaneous Minimum Effluent Limitation

Lowest allowable value for any single grab sample or aliquot (i.e., each grab sample or aliquot is independently compared to the instantaneous minimum limitation).

Maximum Daily Effluent Limitation (MDEL)

Highest allowable daily discharge of a pollutant, over a calendar day (or 24-hour period). For pollutants with limitations expressed in units of mass, the daily discharge is calculated as the total mass of the pollutant discharged over the day. For pollutants with limitations expressed in other units of measurement, the daily discharge is calculated as the arithmetic mean measurement of the pollutant over the day.

Median

Middle measurement in a set of data. The median of a set of data is found by first arranging the measurements in order of magnitude (either increasing or decreasing order). If the number of measurements (n) is odd, then the median = $X_{(n+1)/2}$. If n is even, then the median = $(X_{n/2} + X_{(n/2)+1})/2$ (i.e., the midpoint between n/2 and n/2+1).

Method Detection Limit (MDL)

Minimum concentration of a substance that can be measured and reported with 99 percent confidence that the analyte concentration is greater than zero, as defined in in 40 C.F.R. part 136, Attachment B, revised as of July 3, 1999.

Minimum Level (ML)

Concentration at which the entire analytical system gives a recognizable signal and acceptable calibration point. The ML is the concentration in a sample that is equivalent to the concentration of the lowest calibration standard analyzed by a specific analytical procedure, assuming that all the method specified sample weights, volumes, and processing steps have been followed.

Mixing Zone

Limited volume of receiving water allocated for mixing with a wastewater discharge where water quality criteria can be exceeded without causing adverse effects to the overall water body.

Not Detected (ND)

Sample results less than the laboratory's MDL.

Persistent Pollutants

Substances for which degradation or decomposition in the environment is nonexistent or very slow.

Pollutant Minimization Program

Program of waste minimization and pollution prevention actions that include, but are not limited to, product substitution, waste stream recycling, alternative waste management methods, and education of the public and businesses. The goal of the Pollutant Minimization Program is to reduce all potential sources of a priority pollutant through pollutant minimization (control) strategies, including pollution prevention measures as appropriate, to maintain the effluent concentration at or below the water quality-based effluent limitation. Pollution prevention measures may be particularly appropriate for persistent bioaccumulative priority pollutants where there is evidence that beneficial uses are being impacted. Cost effectiveness may be considered when establishing the requirements of a Pollutant Minimization Program. The completion and implementation of a Pollution Prevention Plan, if required pursuant to Water Code section 13263.3(d), is considered to fulfill Pollutant Minimization Program requirements.

Pollution Prevention

Any action that causes a net reduction in the use or generation of a hazardous substance or other pollutant that is discharged into water and includes, but is not limited to, input change, operational improvement, production process change, and product reformulation (as defined in Water Code section 13263.3). Pollution prevention does not include actions that merely shift a pollutant in wastewater from one environmental medium to another environmental medium, unless clear environmental benefits of such an approach are identified to the satisfaction of the State Water Board or Regional Water Board.

Reporting Level (RL)

ML (and its associated analytical method) chosen by the Discharger for reporting and compliance determination from the MLs included in this Order, including an additional factor if applicable as discussed herein. The MLs included in this Order correspond to approved analytical methods for reporting a sample result that are selected by the Regional Water Board either from SIP Appendix 4 in accordance with SIP section 2.4.2 or established in accordance with SIP section 2.4.3. The ML is based on the proper application of method-based analytical procedures for sample preparation and the absence of any matrix interferences. Other factors may be applied to the ML depending on the specific sample preparation steps employed. For example, the treatment typically applied in cases where there are matrix-effects is to dilute the sample or sample aliquot by a factor of ten. In such cases, this additional factor must be applied to the ML in the computation of the RL.

Source of Drinking Water

Any water designated as having a municipal or domestic supply (MUN) beneficial use.

Standard Deviation (σ)

Measure of variability calculated as follows:

 $\begin{aligned} \sigma &= (\sum [(x - \mu)^2]/(n - 1))^{0.5} \\ \text{where:} \\ x & \text{is the observed value;} \\ \mu & \text{is the arithmetic mean of the observed values; and} \\ n & \text{is the number of samples.} \end{aligned}$

Toxicity Reduction Evaluation (TRE)

Study conducted in a step-wise process designed to identify the causative agents of effluent or ambient toxicity, isolate the sources of toxicity, evaluate the effectiveness of toxicity control options, and then confirm the reduction in toxicity. The first steps of the TRE consist of the collection of data relevant to the toxicity, including additional toxicity testing, and an evaluation of facility operations and maintenance practices, and best management practices. A Toxicity Identification Evaluation (TIE) may be required as part of the TRE, if appropriate. A TIE is a set of procedures to identify the specific chemicals responsible for toxicity. These procedures are performed in three phases (characterization, identification, and confirmation) using aquatic organism toxicity tests.

ATTACHMENT B – FACILITY MAP

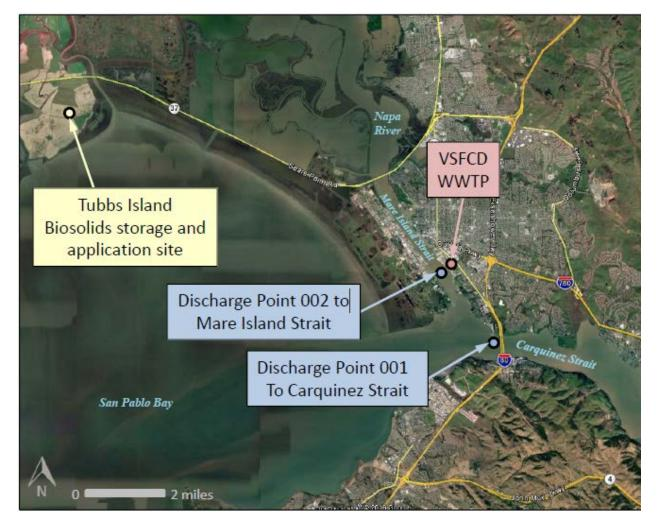


Figure 1. Vicinity Map

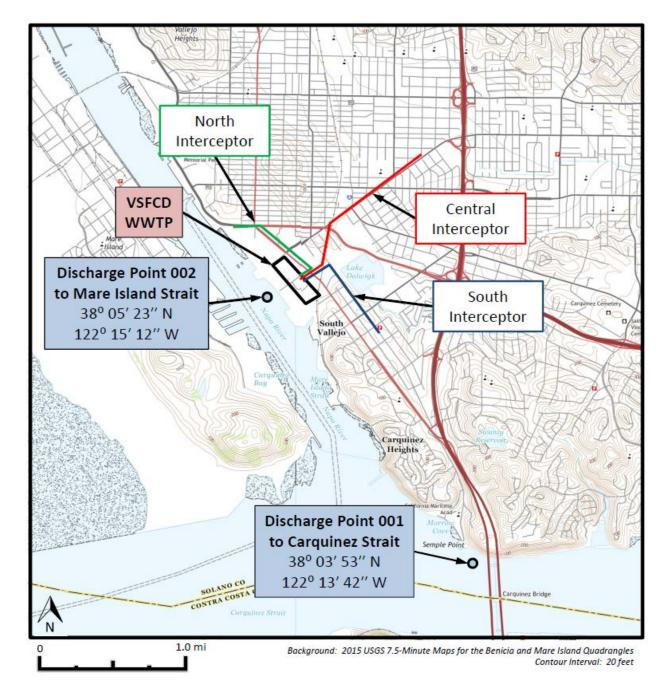
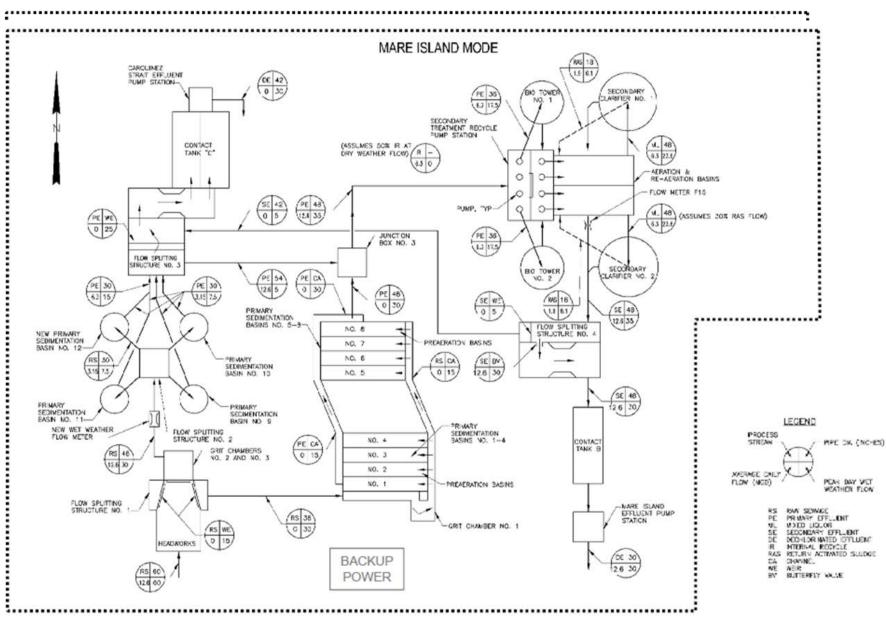


Figure 2. Topographic Map

ATTACHMENT C – PROCESS FLOW DIAGRAM



Attachment C – Process Flow Figure 2. Wastewater Treatment Plant Process Flow Schematic, Mare Island Mode

ATTACHMENT D -STANDARD PROVISIONS

I. STANDARD PROVISIONS—PERMIT COMPLIANCE

A. Duty to Comply

- 1. The Discharger must comply with all of the terms, requirements, and conditions of this Order. Any noncompliance constitutes a violation of the Clean Water Act (CWA) and the California Water Code and is grounds for enforcement action; for permit termination, revocation and reissuance, or modification; or denial of a permit renewal application; or a combination thereof. (40 C.F.R. § 122.41(a); Wat. Code §§ 13261, 13263, 13265, 13268, 13000, 13001, 13304, 13350, 13385.)
- 2. The Discharger shall comply with effluent standards or prohibitions established under CWA section 307(a) for toxic pollutants within the time provided in the regulations that establish these standards or prohibitions, even if this Order has not yet been modified to incorporate the requirement. (40 C.F.R. § 122.41(a)(1).)

B. Need to Halt or Reduce Activity Not a Defense

It shall not be a defense for a Discharger in an enforcement action that it would have been necessary to halt or reduce the permitted activity in order to maintain compliance with the conditions of this Order. (40 C.F.R. § 122.41(c).)

C. Duty to Mitigate

The Discharger shall take all reasonable steps to minimize or prevent any discharge in violation of this Order that has a reasonable likelihood of adversely affecting human health or the environment. (40 C.F.R. § 122.41(d).)

D. Proper Operation and Maintenance

The Discharger shall at all times properly operate and maintain all facilities and systems of treatment and control (and related appurtenances) which are installed or used by the Discharger to achieve compliance with the conditions of this Order. Proper operation and maintenance also includes adequate laboratory controls and appropriate quality assurance procedures. This provision requires the operation of backup or auxiliary facilities or similar systems that are installed by a Discharger only when necessary to achieve compliance with the conditions of this Order. (40 C.F.R. § 122.41(e).)

E. Property Rights

- 1. This Order does not convey any property rights of any sort or any exclusive privileges. (40 C.F.R. § 122.41(g).)
- The issuance of this Order does not authorize any injury to persons or property or invasion of other private rights, or any infringement of state or local law or regulations. (40 C.F.R.
 § 122.5(c).)

F. Inspection and Entry

The Discharger shall allow the Regional Water Board, State Water Board, U.S. EPA, or their authorized representatives (including an authorized contractor acting as their representative), upon the presentation of credentials and other documents, as may be required by law, to (33 U.S.C. § 1318(a)(4)(B); 40 C.F.R. § 122.41(i); Wat. Code, §§ 13267, 13383):

- Enter upon the Discharger's premises where a regulated facility or activity is located or conducted, or where records are kept under the conditions of this Order (33 U.S.C. § 1318(a)(4)(B)(i); 40 C.F.R. § 122.41(i)(1); Wat. Code, §§ 13267, 13383);
- Have access to and copy, at reasonable times, any records that must be kept under the conditions of this Order (33 U.S.C. § 1318(a)(4)(B)(ii); 40 C.F.R. § 122.41(i)(2); Wat. Code, §§ 13267, 13383);
- **3.** Inspect and photograph, at reasonable times, any facilities, equipment (including monitoring and control equipment), practices, or operations regulated or required under this Order (33 U.S.C. § 1318(a)(4)(B)(ii); 40 C.F.R. § 122.41(i)(3); Wat. Code, §§ 13267, 13383); and
- **4.** Sample or monitor, at reasonable times, for the purposes of assuring Order compliance or as otherwise authorized by the CWA or the Water Code, any substances or parameters at any location. (33 U.S.C. § 1318(a)(4)(B); 40 C.F.R. § 122.41(i)(4); Wat. Code, 13267, 13383.)

G. Bypass

1. Definitions

- **a.** "Bypass" means the intentional diversion of waste streams from any portion of a treatment facility. (40 C.F.R. § 122.41(m)(1)(i).)
- **b.** "Severe property damage" means substantial physical damage to property, damage to the treatment facilities, which causes them to become inoperable, or substantial and permanent loss of natural resources that can reasonably be expected to occur in the absence of a bypass. Severe property damage does not mean economic loss caused by delays in production. (40 C.F.R. § 122.41(m)(1)(ii).)
- 2. Bypass not exceeding limitations. The Discharger may allow any bypass to occur which does not cause exceedances of effluent limitations, but only if it is for essential maintenance to assure efficient operation. These bypasses are not subject to the provisions listed in Standard Provisions Permit Compliance I.G.3, I.G.4, and I.G.5 below. (40 C.F.R. § 122.41(m)(2).)
- **3. Prohibition of bypass.** Bypass is prohibited, and the Regional Water Board may take enforcement action against a Discharger for bypass, unless (40 C.F.R. § 122.41(m)(4)(i)):
 - **a.** Bypass was unavoidable to prevent loss of life, personal injury, or severe property damage (40 C.F.R. § 122.41(m)(4)(i)(A));
 - **b.** There were no feasible alternatives to the bypass, such as the use of auxiliary treatment facilities, retention of untreated wastes, or maintenance during normal periods of equipment downtime. This condition is not satisfied if adequate back-up equipment

should have been installed in the exercise of reasonable engineering judgment to prevent a bypass that occurred during normal periods of equipment downtime or preventive maintenance (40 C.F.R. 122.41(m)(4)(i)(B)); and

- **c.** The Discharger submitted notice to the Regional Water Board as required under Standard Provisions Permit Compliance I.G.5 below. (40 C.F.R. § 122.41(m)(4)(i)(C).)
- 4. Approval. The Regional Water Board may approve an anticipated bypass, after considering its adverse effects, if the Regional Water Board determines that it will meet the three conditions listed in Standard Provisions—Permit Compliance I.G.3 above. (40 C.F.R. § 122.41(m)(4)(ii).)

5. Notice

- **a. Anticipated bypass.** If the Discharger knows in advance of the need for a bypass, it shall submit prior notice, if possible at least 10 days before the date of the bypass. The notice shall be sent to the Regional Water Board. As of December 21, 2020, a notice shall also be submitted electronically to the initial recipient defined in Standard Provisions Reporting V.J below. Notices shall comply with 40 C.F.R. part 3, 40 C.F.R. section 122.22, and 40 C.F.R. part 127. (40 C.F.R. § 122.41(m)(3)(i).)
- b. Unanticipated bypass. The Discharger shall submit a notice of an unanticipated bypass as required in Standard Provisions Reporting V.E below (24-hour notice). The notice shall be sent to the Regional Water Board. As of December 21, 2020, a notice shall also be submitted electronically to the initial recipient defined in Standard Provisions Reporting V.J below. Notices shall comply with 40 C.F.R. part 3, 40 C.F.R. section 122.22, and 40 C.F.R. part 127. (40 C.F.R. § 122.41(m)(3)(ii).)

H. Upset

Upset means an exceptional incident in which there is unintentional and temporary noncompliance with technology based permit effluent limitations because of factors beyond the reasonable control of the Discharger. An upset does not include noncompliance to the extent caused by operational error, improperly designed treatment facilities, inadequate treatment facilities, lack of preventive maintenance, or careless or improper operation. (40 C.F.R. § 122.41(n)(1).)

- Effect of an upset. An upset constitutes an affirmative defense to an action brought for noncompliance with such technology based permit effluent limitations if the requirements of Standard Provisions – Permit Compliance I.H.2 below are met. No determination made during administrative review of claims that noncompliance was caused by upset, and before an action for noncompliance, is final administrative action subject to judicial review. (40 C.F.R. § 122.41(n)(2).)
- **2.** Conditions necessary for a demonstration of upset. A Discharger who wishes to establish the affirmative defense of upset shall demonstrate, through properly signed, contemporaneous operating logs or other relevant evidence that (40 C.F.R. § 122.41(n)(3)):
 - **a.** An upset occurred and that the Discharger can identify the cause(s) of the upset (40 C.F.R. § 122.41(n)(3)(i));

- **b.** The permitted facility was, at the time, being properly operated (40 C.F.R. § 122.41(n)(3)(ii));
- **c.** The Discharger submitted notice of the upset as required in Standard Provisions— Reporting V.E.2.b below (24-hour notice) (40 C.F.R. § 122.41(n)(3)(iii)); and
- **d.** The Discharger complied with any remedial measures required under Standard Provisions—Permit Compliance I.C above. (40 C.F.R. § 122.41(n)(3)(iv).)
- **3.** Burden of proof. In any enforcement proceeding, the Discharger seeking to establish the occurrence of an upset has the burden of proof. (40 C.F.R. § 122.41(n)(4).)

II. STANDARD PROVISIONS—PERMIT ACTION

A. General

This Order may be modified, revoked and reissued, or terminated for cause. The filing of a request by the Discharger for modification, revocation and reissuance, or termination, or a notification of planned changes or anticipated noncompliance does not stay any Order condition. (40 C.F.R. § 122.41(f).)

B. Duty to Reapply

If the Discharger wishes to continue an activity regulated by this Order after the expiration date of this Order, the Discharger must apply for and obtain a new permit. (40 C.F.R. § 122.41(b).)

C. Transfers

This Order is not transferable to any person except after notice to the Regional Water Board. The Regional Water Board may require modification or revocation and reissuance of this Order to change the name of the Discharger and incorporate such other requirements as may be necessary under the CWA and the Water Code. (40 C.F.R. §§ 122.41(1)(3), 122.61.)

III.STANDARD PROVISIONS—MONITORING

- **A**. Samples and measurements taken for the purpose of monitoring shall be representative of the monitored activity. (40 C.F.R. § 122.41(j)(1).)
- **B**. Monitoring must be conducted according to test procedures approved under 40 C.F.R. part 136 for the analyses of pollutants unless another method is required under 40 C.F.R. chapter 1, subchapter N. Monitoring must be conducted according to sufficiently sensitive test methods approved under 40 C.F.R. part 136 for the analysis of pollutants or pollutant parameters or required under 40 C.F.R. chapter 1, subchapter N. For the purposes of this paragraph, a method is sufficiently sensitive when:
 - 1. The method minimum level (ML) is at or below the level of the effluent limitation established in the permit for the measured pollutant or pollutant parameter, and either (a) the method ML is at or below the level of the applicable water quality criterion for the measured pollutant or pollutant parameter, or (b) the method ML is above the applicable water quality criterion but the amount of the pollutant or pollutant parameter in a facility's discharge is

high enough that the method detects and quantifies the level of the pollutant or pollutant parameter in the discharge; or

2. The method has the lowest ML of the analytical methods approved under 40 C.F.R. part 136 or required under 40 C.F.R. chapter 1, subchapter N, for the measured pollutant or pollutant parameter.

In the case of pollutants or pollutant parameters for which there are no approved methods under 40 C.F.R. part 136 or otherwise required under 40 C.F.R. chapter 1, subchapter N, monitoring must be conducted according to a test procedure specified in this Order for such pollutants or pollutant parameters. (40 C.F.R. §§ 122.21(e)(3), 122.41(j)(4), 122.44(i)(1)(iv).)

IV. STANDARD PROVISIONS—RECORDS

- **A**. The Discharger shall retain records of all monitoring information, including all calibration and maintenance records and all original strip chart recordings for continuous monitoring instrumentation, copies of all reports required by this Order, and records of all data used to complete the application for this Order, for a period of at least three (3) years from the date of the sample, measurement, report or application. This period may be extended by request of the Regional Water Board Executive Officer at any time. (40 C.F.R. § 122.41(j)(2).)
- **B**. Records of monitoring information shall include the following:
 - 1. The date, exact place, and time of sampling or measurements (40 C.F.R. § 122.41(j)(3)(i));
 - 2. The individual(s) who performed the sampling or measurements (40 C.F.R. § 122.41(j)(3)(ii));
 - 3. The date(s) the analyses were performed (40 C.F.R. § 122.41(j)(3)(iii));
 - 4. The individual(s) who performed the analyses (40 C.F.R. § 122.41(j)(3)(iv));
 - 5. The analytical techniques or methods used (40 C.F.R. § 122.41(j)(3)(v)); and
 - 6. The results of such analyses. (40 C.F.R. 122.41(j)(3)(vi).)
- C. Claims of confidentiality for the following information will be denied (40 C.F.R. § 122.7(b)):
 - 1. The name and address of any permit applicant or Discharger (40 C.F.R. § 122.7(b)(1)); and
 - 2. Permit applications and attachments, permits, and effluent data. (40 C.F.R. § 122.7(b)(2).)

V. STANDARD PROVISIONS—REPORTING

A. Duty to Provide Information

The Discharger shall furnish to the Regional Water Board, State Water Board, or U.S. EPA within a reasonable time, any information which the Regional Water Board, State Water Board, or U.S. EPA may request to determine whether cause exists for modifying, revoking and reissuing, or terminating this Order or to determine compliance with this Order. Upon request, the Discharger

shall also furnish to the Regional Water Board, State Water Board, or U.S. EPA copies of records required to be kept by this Order. (40 C.F.R. § 122.41(h); Wat. Code, §§ 13267, 13383.)

B. Signatory and Certification Requirements

- All applications, reports, or information submitted to the Regional Water Board, State Water Board, and/or U.S. EPA shall be signed and certified in accordance with Standard Provisions—Reporting V.B.2, V.B.3, V.B.4, V.B.5, and V.B.6 below. (40 C.F.R. § 122.41(k).)
- 2. For a corporation, all permit applications shall be signed by a responsible corporate officer. For the purpose of this section, a responsible corporate officer means: (i) a president, secretary, treasurer, or vice-president of the corporation in charge of a principal business function, or any other person who performs similar policy- or decision-making functions for the corporation, or (ii) the manager of one or more manufacturing, production, or operating facilities, provided, the manager is authorized to make management decisions which govern the operation of the regulated facility including having the explicit or implicit duty of making major capital investment recommendations, and initiating and directing other comprehensive measures to assure long term environmental compliance with environmental laws and regulations; the manager can ensure that the necessary systems are established or actions taken to gather complete and accurate information for permit application requirements; and where authority to sign documents has been assigned or delegated to the manager in accordance with corporate procedures. (40 C.F.R. § 122.22(a)(1).)

For a partnership or sole proprietorship, all permit applications shall be signed by a general partner or the proprietor, respectively. (40 C.F.R. § 122.22(a)(2).)

For a municipality, State, federal, or other public agency, all permit applications shall be signed by either a principal executive officer or ranking elected official. For purposes of this provision, a principal executive officer of a federal agency includes (i) the chief executive officer of the agency, or (ii) a senior executive officer having responsibility for the overall operations of a principal geographic unit of the agency (e.g., Regional Administrators of U.S. EPA). (40 C.F.R. § 122.22(a)(3).).

- 3. All reports required by this Order and other information requested by the Regional Water Board, State Water Board, or U.S. EPA shall be signed by a person described in Standard Provisions – Reporting V.B.2 above, or by a duly authorized representative of that person. A person is a duly authorized representative only if:
 - **a.** The authorization is made in writing by a person described in Standard Provisions— Reporting V.B.2 above (40 C.F.R. § 122.22(b)(1));
 - **b.** The authorization specifies either an individual or a position having responsibility for the overall operation of the regulated facility or activity such as the position of plant manager, operator of a well or a well field, superintendent, position of equivalent responsibility, or an individual or position having overall responsibility for environmental matters for the company. (A duly authorized representative may thus be either a named individual or any individual occupying a named position.) (40 C.F.R. § 122.22(b)(2)); and

- **c.** The written authorization is submitted to the Regional Water Board and State Water Board. (40 C.F.R. § 122.22(b)(3).)
- 4. If an authorization under Standard Provisions Reporting V.B.3 above is no longer accurate because a different individual or position has responsibility for the overall operation of the facility, a new authorization satisfying the requirements of Standard Provisions—Reporting V.B.3 above must be submitted to the Regional Water Board and State Water Board prior to or together with any reports, information, or applications, to be signed by an authorized representative. (40 C.F.R. § 122.22(c).)
- **5.** Any person signing a document under Standard Provisions—Reporting V.B.2 or V.B.3 above shall make the following certification:

"I certify under penalty of law that this document and all attachments were prepared under my direction or supervision in accordance with a system designed to assure that qualified personnel properly gather and evaluate the information submitted. Based on my inquiry of the person or persons who manage the system or those persons directly responsible for gathering the information, the information submitted is, to the best of my knowledge and belief, true, accurate, and complete. I am aware that there are significant penalties for submitting false information, including the possibility of fine and imprisonment for knowing violations." (40 C.F.R. § 122.22(d).)

6. Any person providing the electronic signature for documents described in Standard Provisions – V.B.1, V.B.2, or V.B.3 that are submitted electronically shall meet all relevant requirements of Standard Provisions – Reporting V.B, and shall ensure that all relevant requirements of 40 C.F.R. part 3 (Cross-Media Electronic Reporting) and 40 C.F.R. part 127 (NPDES Electronic Reporting Requirements) are met for that submission. (40 C.F.R § 122.22(e).)

C. Monitoring Reports

- **1.** Monitoring results shall be reported at the intervals specified in the Monitoring and Reporting Program in this Order. (40 C.F.R. § 122.22(l)(4).)
- Monitoring results must be reported on a Discharge Monitoring Report (DMR) form or forms provided or specified by the Regional Water Board or State Water Board. As of December 21, 2016, all reports and forms must be submitted electronically to the initial recipient defined in Standard Provisions Reporting V.J and comply with 40 C.F.R. part 3, 40 C.F.R. section 122.22, and 40 C.F.R. part 127. (40 C.F.R. § 122.41(1)(4)(i).)
- **3.** If the Discharger monitors any pollutant more frequently than required by this Order using test procedures approved under 40 C.F.R. part 136, or another method required for an industry-specific waste stream under 40 C.F.R. chapter 1, subchapter N, the results of such monitoring shall be included in the calculation and reporting of the data submitted in the DMR or reporting form specified by the Regional Water Board or State Water Board. (40 C.F.R. § 122.41(l)(4)(ii).)
- **4.** Calculations for all limitations, which require averaging of measurements, shall utilize an arithmetic mean unless otherwise specified in this Order. (40 C.F.R. § 122.41(l)(4)(iii).)

D. Compliance Schedules

Reports of compliance or noncompliance with, or any progress reports on, interim and final requirements contained in any compliance schedule of this Order, shall be submitted no later than 14 days following each schedule date. (40 C.F.R. § 122.41(l)(5).)

E. Twenty-Four Hour Reporting

1. The Discharger shall report any noncompliance that may endanger health or the environment. Any information shall be provided orally within 24 hours from the time the Discharger becomes aware of the circumstances. A written report shall also be provided within five (5) days of the time the Discharger becomes aware of the circumstances. The report shall contain a description of the noncompliance and its cause; the period of noncompliance, including exact dates and times, and if the noncompliance has not been corrected, the anticipated time it is expected to continue; and steps taken or planned to reduce, eliminate, and prevent reoccurrence of the noncompliance.

For noncompliance related to combined sewer overflows, sanitary sewer overflows, or bypass events, these reports must include the data described above (with the exception of time of discovery) as well as the type of event (i.e., combined sewer overflow, sanitary sewer overflow, or bypass event), type of overflow structure (e.g., manhole, combined sewer overflow outfall), discharge volume untreated by the treatment works treating domestic sewage, types of human health and environmental impacts of the event, and whether the noncompliance was related to wet weather.

As of December 21, 2020, all reports related to combined sewer overflows, sanitary sewer overflows, or bypass events must be submitted to the Regional Water Board and must be submitted electronically to the initial recipient defined in Standard Provisions – Reporting V.J. The reports shall comply with 40 C.F.R. part 3, 40 C.F.R. section 122.22, and 40 C.F.R. part 127. The Regional Water Board may also require the Discharger to electronically submit reports not related to combined sewer overflows, sanitary sewer overflows, or bypass events under this section. (40 C.F.R. § 122.41(l)(6)(i).)

- 2. The following shall be included as information that must be reported within 24 hours:
 - **a.** Any unanticipated bypass that exceeds any effluent limitation in this Order. (40 C.F.R. § 122.41(l)(6)(ii)(A).)
 - **b.** Any upset that exceeds any effluent limitation in this Order. (40 C.F.R. § 122.41(l)(6)(ii)(B).)
- The Regional Water Board may waive the above-required written report under this provision on a case-by-case basis if an oral report has been received within 24 hours. (40 C.F.R. § 122.41(1)(6)(iii).)

F. Planned Changes

The Discharger shall give notice to the Regional Water Board as soon as possible of any planned physical alterations or additions to the permitted facility. Notice is required under this provision only when (40 C.F.R. § 122.41(l)(1)):

- The alteration or addition to a permitted facility may meet one of the criteria for determining whether a facility is a new source in 40 C.F.R. section 122.29(b) (40 C.F.R. § 122.41(l)(1)(i)); or
- 2. The alteration or addition could significantly change the nature or increase the quantity of pollutants discharged. This notification applies to pollutants that are not subject to effluent limitations in this Order. (Alternatively, for an existing manufacturing, commercial, mining, or silvicultural discharge as referenced in 40 C.F.R. section 122.42(a), this notification applies to pollutants that are subject neither to effluent limitations in this Order nor to notification requirements under 40 C.F.R. section 122.42(a)(1) (see Additional Provisions—Notification Levels VII.A.1).) (40 C.F.R. § 122.41(l)(1)(ii).)

G. Anticipated Noncompliance

The Discharger shall give advance notice to the Regional Water Board or State Water Board of any planned changes in the permitted facility or activity that may result in noncompliance with this Order's requirements. (40 C.F.R. § 122.41(l)(2).)

H. Other Noncompliance

The Discharger shall report all instances of noncompliance not reported under Standard Provisions—Reporting V.C, V.D, and V.E above at the time monitoring reports are submitted. The reports shall contain the information listed in Standard Provision—Reporting V.E above. For noncompliance related to combined sewer overflows, sanitary sewer overflows, or bypass events, these reports shall contain the information described in Standard Provision – Reporting V.E and the applicable required data in appendix A to 40 C.F.R. part 127. The Regional Water Board may also require the Discharger to electronically submit reports not related to combined sewer overflows, sanitary sewer overflows, or bypass events under this section. (40 C.F.R. § 122.41(l)(7).)

I. Other Information

When the Discharger becomes aware that it failed to submit any relevant facts in a permit application, or submitted incorrect information in a permit application or in any report to the Regional Water Board, State Water Board, or U.S. EPA, the Discharger shall promptly submit such facts or information. (40 C.F.R. § 122.41(1)(8).)

J. Initial Recipient for Electronic Reporting Data

The owner, operator, or duly authorized representative is required to electronically submit NPDES information specified in appendix A to 40 C.F.R. part 127 to the initial recipient defined in 40 C.F.R. section 127.2(b). U.S. EPA will identify and publish the list of initial recipients on its website and in the Federal Register, by state and by NPDES data group [see 40 C.F.R. § 127.2(c)]. U.S. EPA will update and maintain this list. (40 C.F.R. § 122.41(1)(9).)

VI. STANDARD PROVISIONS—ENFORCEMENT

A. The Regional Water Board is authorized to enforce the terms of this Order under several provisions of the Water Code, including, but not limited to, sections 13268, 13385, 13386, and 13387.

VII. ADDITIONAL PROVISIONS—NOTIFICATION LEVELS

A. Non-Municipal Facilities

Existing manufacturing, commercial, mining, and silvicultural dischargers shall notify the Regional Water Board as soon as they know or have reason to believe (40 C.F.R. § 122.42(a)):

- 1. That any activity has occurred or will occur that would result in the discharge, on a routine or frequent basis, of any toxic pollutant that is not limited in this Order, if that discharge will exceed the highest of the following "notification levels" (40 C.F.R. § 122.42(a)(1)):
 - **a.** 100 micrograms per liter (µg/L) (40 C.F.R. § 122.42(a)(1)(i));
 - b. 200 μg/L for acrolein and acrylonitrile; 500 μg/L for 2,4-dinitrophenol and 2-methyl-4,6-dinitrophenol; and 1 milligram per liter (mg/L) for antimony (40 C.F.R. § 122.42(a)(1)(ii));
 - **c.** Five (5) times the maximum concentration value reported for that pollutant in the Report of Waste Discharge (40 C.F.R. § 122.42(a)(1)(iii)); or
 - **d.** The level established by the Regional Water Board in accordance with section 122.44(f). (40 C.F.R. § 122.42(a)(1)(iv).)
- 2. That any activity has occurred or will occur that would result in the discharge, on a non-routine or infrequent basis, of any toxic pollutant that is not limited in this Order, if that discharge will exceed the highest of the following "notification levels" (40 C.F.R. § 122.42(a)(2)):
 - **a.** 500 micrograms per liter (µg/L) (40 C.F.R. § 122.42(a)(2)(i));
 - **b.** 1 milligram per liter (mg/L) for antimony (40 C.F.R. § 122.42(a)(2)(ii));
 - **c.** Ten (10) times the maximum concentration value reported for that pollutant in the Report of Waste Discharge (40 C.F.R. § 122.42(a)(2)(iii)); or
 - **d.** The level established by the Regional Water Board in accordance with section 122.44(f). (40 C.F.R. § 122.42(a)(2)(iv).)

B. Publicly-Owned Treatment Works (POTWs)

All POTWs shall provide adequate notice to the Regional Water Board of the following (40 C.F.R. § 122.42(b)):

- Any new introduction of pollutants into the POTW from an indirect discharger that would be subject to CWA sections 301 or 306 if it were directly discharging those pollutants (40 C.F.R. § 122.42(b)(1)); and
- 2. Any substantial change in the volume or character of pollutants being introduced into that POTW by a source introducing pollutants into the POTW at the time of adoption of this Order. (40 C.F.R. § 122.42(b)(2).)

3. Adequate notice shall include information on the quality and quantity of effluent introduced into the POTW as well as any anticipated impact of the change on the quantity or quality of effluent to be discharged from the POTW. (40 C.F.R. § 122.42(b)(3).)

ATTACHMENT E – MONITORING AND REPORTING PROGRAM (MRP)

Contents

I.	General Monitoring Provisions	E-2
II.	Monitoring Locations	E-2
III.	Influent Monitoring Requirements	E-3
IV.	Effluent Monitoring Requirements	E-3
	A. Monitoring Locations EFF-001 and EFF-002	E-3
	B. Monitoring Location EFF-001b	E-5
V.	Toxicity Testing Requirements	E-6
	A. Acute Toxicity	
	B. Chronic Toxicity	E-7
VI.	Receiving Water Monitoring Requirements	E-10
VII.	Pretreatment and biosolids, and land Monitoring requirements	E-10
	A. Pretreatment and Biosolids Monitoring Requirements	
	B. Land Observations	
VIII.	. Reporting Requirements	E-11
	A. General Monitoring and Reporting Requirements	E-11
	B. Self-Monitoring Reports (SMRs)	
	C. Discharge Monitoring Reports (DMRs)	E-14
IX.	Modifications to Attachment G	
X.	Modifications to Attachment H	E-18

Tables

Table E-1. Monitoring Locations	E-2
Table E-2. Influent Monitoring	
Table E-3. Effluent Monitoring – Monitoring Locations EFF-001 and EFF-002	E-3
Table E-4. Effluent Monitoring – Monitoring Location EFF-001b	E-5
Table E-5. Pretreatment and Biosolids Monitoring	E-10
Table E-6. CIWQS Reporting	E-12
Table E-7. Monitoring Periods	E-13

ATTACHMENT E – MONITORING AND REPORTING PROGRAM (MRP)

Clean Water Act section 308 and 40 C.F.R. sections 122.41(h), 122.41(j)-(l), 122.44(i), and 122.48 require that all NPDES permits specify monitoring and reporting requirements. Water Code sections 13267 and 13383 also authorize the Regional Water Board to establish monitoring, inspection, entry, reporting, and recordkeeping requirements. This MRP establishes monitoring, reporting, and recordkeeping requirements that implement federal and State laws and regulations.

I. GENERAL MONITORING PROVISIONS

- **A.** The Discharger shall comply with this MRP. The Executive Officer may amend this MRP pursuant to 40 C.F.R. sections 122.62, 122.63, and 124.5. If any discrepancies exist between this MRP and the *Regional Standard Provisions, and Monitoring and Reporting Requirements (Supplement to Attachment D) for NPDES Wastewater Discharge Permits* (Attachment G), this MRP shall prevail.
- **B.** The Discharger shall conduct all monitoring in accordance with Attachment D, section III, as supplemented by Attachment G. Equivalent test methods must be more sensitive than those specified in 40 C.F.R. section 136 and must be specified in this permit.
- **C.** The Discharger shall ensure that results of the Discharge Monitoring Report-Quality Assurance (DMR-QA) Study or most recent Water Pollution Performance Evaluation Study are submitted annually to the State Water Board at the following address:

State Water Resources Control Board Quality Assurance Program Officer Office of Information Management and Analysis 1001 I Street, Sacramento, CA 95814

II. MONITORING LOCATIONS

The Discharger shall establish the following monitoring locations to demonstrate compliance with the effluent limitations, discharge specifications, and other requirements in this Order:

Table E-1. Monitoring Locations				
Sampling Location Type	Monitoring Location Name	Monitoring Location Description ^[1]		
Influent	INF-001	A point in the treatment facility headworks at which all waste tributary to the treatment system is present and preceding any phase of treatment.		
Effluent	EFF-001	A point in the treatment facility at which all waste tributary to the discharge outfall into Carquinez Strait is present following adequate disinfection.		
Effluent	EFF-001b	A point in the treatment facility at which all blended fully treated and primary treated waste tributary to the discharge outfall into Carquinez Strait is present (may be the same as Monitoring Location EFF-001).		
Effluent	EFF-002	A point in the treatment facility at which all waste tributary to the discharge outfall into Mare Island Strait is present following adequate disinfection.		
Biosolids	BIO-001	A point after dewatering and before disposal.		
Land	P-001 thru P-008	Land observation points located at the corners and at midpoints along the perimeter (fence line) of the wastewater treatment facilities.		

Table E-1. Monitoring Locations

Footnote:

^[1] Latitudes and longitudes are approximate for administrative purposes.

III.INFLUENT MONITORING REQUIREMENTS

The Discharger shall monitor treatment plant influent at Monitoring Location INF-001 as follows:

Table E-2. Influent Wonitoring					
Parameter	Units	Sample Type	Minimum Sampling Frequency		
Flow ^[1]	MGD and MG	Continuous	Continuous/D		
Carbonaceous Biochemical Oxygen Demand (5-day @ 20°C)(CBOD ₅) ^[2]	mg/L	C-24	2/Week		
Total Suspended Solids (TSS) ^[2]	mg/L	C-24	2/Week		
Cyanide, Total ^[3]	μg/L	Grab	1/Month		
<u>Unit Abbreviations:</u> MG = million gallons					

Unit Abbiev	lauons.			
MG	= million gallons			
MGD	= million gallons per day			
mg/L	= milligrams per liter			
µg/L	= micrograms per liter			
Sample Type	<u>s:</u>			
C-24	= 24-hour composite sample			
Grab	= grab sample			
Continuous	= measured continuously			
Sampling Fre	equencies:			
Continuous/I	D = measured continuously, and recorded and reported daily			
2/Week	= twice per week			
1/Month	= once per month			
Footnotes:				
^[1] The foll	owing flow information shall be reported in monthly self-monitoring reports:			
• Daily average flow (MGD)				
• Total monthly flow volume (MG)				
^[2] CBOD ₅	and TSS samples shall be collected concurrently with effluent samples.			

^[3] The Discharger may, at its option, analyze for cyanide as weak acid dissociable cyanide using protocols specified in Standard Method Part 4500-CN-I, U.S. EPA Method OI 1677, or an equivalent method in the latest Standard Method edition.

IV. EFFLUENT MONITORING REQUIREMENTS

A. Monitoring Locations EFF-001 and EFF-002

The Discharger shall monitor treatment plant effluent at Monitoring Locations EFF-001 and EFF-002 as follows:

Table E-3. Effluent Monitoring – Monitoring Locations EFF-001 and EFF-002						
Parameter [1]	Units Sample Type		Minimum Sampling Frequency			
Flow ^[1, 2]	MGD and MG	Continuous	Continuous/D			
CBOD ₅ ^[3]	mg/L	C-24	2/Week			
TSS ^[3]	mg/L	C-24	2/Week			
Oil and Grease	mg/L	Grab	1/Quarter			
pH	standard units	Continuous	Continuous/D ^[4]			
Chlorine, Total Residual	mg/L	Continuous	Continuous/D ^[5]			

Table E-3. Effluent Monitoring – Monitoring Locations EFF-001 and EFF-002

Parameter [1]	Units	Sample Type	Minimum Sampling Frequency	
Enterococcus Bacteria	MPN/100 mL [6]	Grab	2/Week	
Acute Toxicity ^[7]	% survival	C-24	1/Month	
Chronic Toxicity ^[8]	TUc	C-24	1/Quarter	
Temperature	°C	Grab	1/Month	
Copper, Total Recoverable	μg/L	C-24	1/Month	
Cyanide, Total ^[9]	μg/L	Grab	1/Month	
Dioxin-TEQ	pg/L	Grab	2/Year	
Ammonia, Total	mg/L as N	C-24	1/Month	

Unit Abbreviations:

TUc	= chronic toxicity units
°C	= degrees Celsius
μg/L	= micrograms per liter
mg/L	= milligrams per liter
mg/L as N	= milligrams per liter as nitrogen
MG	= million gallons
MGD	= million gallons per day
MPN/100 mL	= most probable number per 100 milliliters
%	= percent
pg/L	= picograms per liter

Sample Types:

C-24	= 24-hour composite sample
Continuous	= measured continuously
Grab	= grab sample

Sampling Frequencies:

Continuous/D = measured continuously, and recorded and reported daily

2/Week = twice per week 1/Month = once per month

1/Quarter = once per month

2/Year = twice per year

1/Year = once per year

Footnotes:

- ^[1] When discharging from Discharge Point No. 001 only, all parameters shall be monitored at Monitoring Location EFF-001; when discharging from Discharge Point No. 002 only, all parameters shall be monitored at Monitoring Location EFF-002. When discharging from Discharge Point Nos. 001 and 002, flow, total residual chlorine, enterococcus bacteria, and pH shall be monitored at both Monitoring Locations EFF-001 and EFF-002; all other parameters shall be monitored at Monitoring Location EFF-001 or EFF-002.
- ^[2] The following flow information shall be reported in monthly self-monitoring reports:
 - Daily average flow (MGD)
 - Total monthly flow volume (MG)
- ^[3] CBOD₅ and TSS monthly average concentration and percent removal shall be calculated and reported for Discharge Point Nos. 001 and 002 combined. For a calendar month in which the Discharger discharges blended effluent at Discharge Point No. 001, the CBOD₅ and TSS monthly average and percent removal calculations shall include flow-weighted results of blended effluent samples collected at Monitoring Location EFF 001b. CBOD₅ and TSS samples shall be collected concurrently with influent samples.
- ^[4] If pH is monitored continuously, the minimum, maximum, and average pH for each day shall be reported in self-monitoring report.
- [5] Effluent residual chlorine concentrations shall be monitored continuously or, at a minimum, every hour. The Discharger shall describe all excursions of the chlorine limit in the transmittal letter of self-monitoring reports as required by Attachment G section V.C.1.a. If monitoring continuously, the Discharger shall report through data upload to CIWQS, from discrete readings of the continuous monitoring every hour on the hour, the maximum for each day and any other discrete hourly reading that exceed the effluent limit, and, for the purpose of mandatory minimum penalties required by Water Code section 13385(i), compliance shall be based only on these discrete readings. The Discharger shall retain continuous monitoring readings for at least three years. The Regional Water Board reserves the right to use all continuous monitoring data for discretionary enforcement.

The Discharger may elect to use a continuous on-line monitoring system for measuring or determining that residual dechlorinating agent is present. This monitoring system may be used to prove that anomalous residual chlorine exceedances

measured by on-line chlorine analyzers are false positives and are not valid total residual chlorine detections because it is chemically improbable to have chlorine present in the presence of sodium bisulfite. If Regional Water Board staff finds convincing evidence that chlorine residual exceedances are false positives, the exceedances are not violations of this Order's total residual chlorine limit.

- [6] Results may be reported as Colony Forming Units (CFU)/100mL if the laboratory method used provides results in CFU/100mL.
- [7] Acute bioassay tests shall be performed in accordance with MRP section V.A.
- ^[8] Chronic bioassay tests shall be performed in accordance with MRP section V.B.
- ^[9] The Discharger may, at its option, analyze for cyanide as weak acid dissociable cyanide using protocols specified in Standard Method Part 4500-CN-I, U.S. EPA Method OI 1677, or an equivalent method in the latest Standard Method edition.

B. Monitoring Location EFF-001b

When blending, the Discharger shall monitor treatment plant effluent at Monitoring Location EFF-001b in accordance with Attachment G section III.A.3.b(6) as follows:

Parameter	Units	Sample Type	Minimum Sampling Frequency
Flow ^[1]	MGD and MG	Continuous	1/Day
Volume of Partially-Treated Wastewater Discharged	MG	Calculated	1/Blending Event
Blending Duration ^[2]	Hours	Calculated	1/Blending Event
CBOD ₅ ^[3]	mg/L	C-24	1/Year ^[4]
TSS ^[3]	mg/L	C-24	1/Day
pH ^[5]	standard units Grab or Continuous		1/Year ^[4]
Chlorine, Total Residual ^[6]	mg/L	Continuous	Continuous/D
Enterococcus Bacteria	MPN/100mL ^[7]	Grab	1/Day
Temperature	°C	Grab	1/Year ^[4]
Copper, Total Recoverable	μg/L	C-24	1/Year ^[4]
Cyanide, Total ^[8]	μg/L	Grab	1/Year ^[4]
Ammonia, Total	mg/L as N	C-24	1/Year ^[4]

Table E-4. Effluent Monitoring – Monitoring Location EFF-001b

Unit Abbreviations:

°C	= degrees Celsius			
μg/L	= micrograms per liter			
MGD	= million gallons per day			
MG	= million gallons			
mg/L	= milligrams per liter			
mg/L as N	= milligrams per liter as nitrogen			
MPN/100mL	= most probable number per 100 milliliters			
Sample Types	<u>s:</u>			
C-24	= 24 hour composite sample			
Continuous	= measured continuously			
Grab	= grab sample			
Sampling Frequencies:				

Continuous/D = measured continuously, and recorded and reported daily

1/Day = once per day

1/Blending Event = once per blending event

= once per year

1/Year

Footnotes:

- ^[1] The following flow information shall be reported in monthly self-monitoring reports:
 - Daily average flow (MGD)
 - Total monthly flow (MG)

^[2] For each blending event, the date and time each event starts and ends shall be reported.

- ^[3] CBOD₅ and TSS samples shall be collected concurrently with influent samples.
- ^[4] If a TSS sample collected during a blending event exceeds 45 mg/L, the frequency shall be once per day.
- ^[5] If pH is monitored continuously, the minimum, maximum, and average pH for each day shall be reported in self-monitoring reports.
- [6] Effluent residual chlorine concentrations shall be monitored continuously or, at a minimum, every hour. The Discharger shall describe all excursions of the chlorine limit in the transmittal letter of self-monitoring reports as required by Attachment G section V.C.1.a. If monitoring continuously, the Discharger shall report through data upload to CIWQS, from discrete readings of the continuous monitoring every hour on the hour, the maximum for each day and any other discrete hourly reading that exceed the effluent limit, and, for the purpose of mandatory minimum penalties required by Water Code section 13385(i), compliance shall be based only on these discrete readings. The Discharger shall retain continuous monitoring readings for at least three years. The Regional Water Board reserves the right to use all continuous monitoring data for discretionary enforcement.

The Discharger may elect to use a continuous on-line monitoring system for measuring or determining that residual dechlorinating agent is present. This monitoring system may be used to prove that anomalous residual chlorine exceedances measured by on-line chlorine analyzers are false positives and are not valid total residual chlorine detections because it is chemically improbable to have chlorine present in the presence of sodium bisulfite. If Regional Water Board staff finds convincing evidence that chlorine residual exceedances are false positives, the exceedances are not violations of this Order's total residual chlorine limit.

- ^[7] Results may be reported as Colony Forming Units per 100 milliliters (CFU/100 mL) if the laboratory method used provides results in CFU/100 mL.
- ^[8] The Discharger may, at its option, analyze for cyanide as weak acid dissociable cyanide using protocols specified in Standard Method Part 4500-CN-I, U.S. EPA Method OI 1677, or an equivalent method in the latest Standard Method edition.

V. TOXICITY TESTING REQUIREMENTS

A. Acute Toxicity

- 1. Compliance with the acute toxicity effluent limitations shall be evaluated at Monitoring Location EFF-001 or EFF-002 by measuring survival of test organisms exposed to 96-hour continuous flow-through bioassays.
- **2.** Test organisms shall be rainbow trout (*Onchorhynchus mykiss*). Alternatively, the Executive Officer may specify a more sensitive organism or, if testing a particular organism proves unworkable, the most sensitive organism available.
- **3.** All bioassays shall be performed according to the most up-to-date protocols in 40 C.F.R. part 136, currently *Methods for Measuring the Acute Toxicity of Effluents and Receiving Water to Freshwater and Marine Organisms*, 5th Edition (EPA-821-R-02-012). If these protocols prove unworkable, the Executive Officer and the Environmental Laboratory Accreditation Program may grant exceptions in writing upon the Discharger's request with justification.
- 4. If the Discharger demonstrates that specific identifiable substances in the discharge are rapidly rendered harmless upon discharge to the receiving water, compliance with the acute toxicity limit may be determined after test samples are adjusted to remove the influence of those substances. Written acknowledgement that the Executive Officer concurs with the Discharger's demonstration and that the adjustment will not remove the influence of other substances must be obtained prior to any such adjustment. The Discharger may adjust the pH of acute toxicity samples prior to performing bioassays to minimize ammonia toxicity interference.
- **5**, Bioassay monitoring shall include, on a daily basis, pH, dissolved oxygen, ammonia (if toxicity is observed), temperature, hardness, and alkalinity. These results shall be reported. If

final or intermediate results of an acute bioassay test indicate a violation or threatened violation (e.g., the percentage of surviving test organisms is less than 70 percent), the Discharger shall initiate a new test as soon as practical and shall investigate the cause of the mortalities and report its findings in the next self-monitoring report. The Discharger shall repeat the test until a test fish survival rate of 90 percent or greater is observed. If the control fish survival rate is less than 90 percent, the bioassay test shall be restarted with new fish and shall continue as soon as practical until an acceptable test is completed (i.e., control fish survival rate is 90 percent or greater).

B. Chronic Toxicity

1. Monitoring Requirements

- **a. Sampling.** The Discharger shall collect 24-hour composite effluent samples at Monitoring Location EFF-001 or EFF-002 for critical life stage toxicity tests as indicated below. For toxicity tests requiring renewals, the Discharger shall collect 24-hour composite samples on consecutive or alternating days.
- **b.** Test Species. The test species shall be abalone (*Haliotis rufescens*) unless a more sensitive species is identified. If using this species proves unworkable, the Executive Officer may specify a different species in writing upon the Discharger's request with justification.

The Discharger shall conduct a screening chronic toxicity test as described in Appendix E-1, or as described in applicable State Water Board plan provisions that become effective after adoption of this Order, following any significant change in the nature of the effluent. If there is no significant change in the nature of the effluent, the Discharger shall conduct a screening test and submit the results with its application for permit reissuance. Upon completion of the chronic toxicity screening, the Discharger shall use the most sensitive species to conduct subsequent monitoring.

c. Methodology. Sample collection, handling, and preservation shall be in accordance with U.S. EPA protocols. Bioassays shall be conducted in compliance with the most recently promulgated test methods, as shown in Appendix E-2. These are *Short-Term Methods for Estimating the Chronic Toxicity of Effluents and Receiving Waters to West Coast Marine and Estuarine Organisms*, currently 1st edition (EPA/600/R-95-136), *Short-Term Methods for Estimating the Chronic Toxicity of Effluents and Receiving Waters to Marine and Estuarine Organisms*, currently 3rd edition (EPA-821-R-02-014) and *Short-Term Methods for Estimating the Chronic Toxicity of Effluents and Receiving Waters to Freshwater Organisms*, currently 4th edition (EPA-821-R2-02-013). If these protocols prove unworkable, the Executive Officer and the Environmental Laboratory Accreditation Program may grant exceptions in writing upon the Discharger's request with justification.

If the Discharger demonstrates that specific identifiable substances in the discharge are rapidly rendered harmless upon discharge to the receiving water, compliance with the chronic toxicity limit may be determined after test samples are adjusted to remove the influence of those substances. The adjustment shall not remove the influence of other substances. Written acknowledgement that the Executive Officer concurs with the Discharger's demonstration must be obtained prior to any such adjustment. The Discharger may filter chronic toxicity samples with zeolite to minimize ammonia toxicity interference prior to performing bioassays provided it also performs and reports the results of parallel bioassays using unfiltered samples and filtered samples with ammonia added back. The Regional Water Board will assess compliance based on the zeolite-filtered samples. The Regional Water board will use the other results to confirm that ammonia at concentrations less than or equal to effluent limits continues to constitute a majority of the observed toxicity and that zeolite-filtered samples continue to be representative of the discharge.

- **d.** Dilution Series. The Discharger shall conduct tests at 50%, 25%, 10%, 5%, and 2.5%. The "%" represents percent effluent as discharged. Test sample pH may be controlled to the level of the effluent sample as received prior to being salted up.
- e. Accelerated Monitoring. The Discharger shall accelerate monitoring to occur monthly when either of the following triggers is exceeded:
 - i. Three sample median value of 10 TUc, or
 - ii. Single sample maximum value of 20 TUc.

The Discharger shall return to routine monitoring if accelerated monitoring does not exceed the chronic toxicity triggers stated in i and ii above.

If accelerated monitoring confirms consistent toxicity in excess of the triggers, the Discharger shall continue accelerated monitoring and initiate toxicity reduction evaluation (TRE) procedures in accordance with section V.B.3, below.

The Discharger shall return to routine monitoring after implementing appropriate elements of the TRE, and either the toxicity drops below the triggers stated in i and ii, above, or, based on the TRE results, the Executive Officer determines that accelerated monitoring would no longer provide useful information.

Monitoring conducted pursuant to a TRE shall satisfy the requirements for routine and accelerated monitoring while the TRE is underway.

2. Reporting Requirements

- **a.** The Discharger shall provide toxicity test results with self-monitoring reports and shall include the following, at a minimum, for each test:
 - i. Sample date
 - ii. Test initiation date
 - **iii.** Test species
 - **iv.** End point values for each dilution (e.g., number of young, growth rate, percent survival)

- v. No Observable Effect Level (NOEL) values in percent effluent. The NOEL shall equal the IC₂₅ or EC₂₅ (see MRP Appendix E-1). If the IC₂₅ or EC₂₅ cannot be statistically determined, the NOEL shall equal to the No Observable Effect Concentration (NOEC) derived using hypothesis testing. The NOEC is the maximum percent effluent concentration that causes no observable effect on test organisms based on a critical life stage toxicity test.
- vi. IC₁₅, IC₂₅, IC₄₀, and IC₅₀ values (or EC₁₅, EC₂₅, EC₄₀, and EC₅₀) as percent effluent
- vii. TUc values (100/NOEL and upper and lower confidence intervals)
- **viii.** Mean percent mortality (±s.d.) after 96 hours in 100% effluent (if applicable)
- ix. IC_{50} or EC_{50} values for reference toxicant tests
- **x.** Available water quality measurements for each test (e.g., pH, dissolved oxygen, temperature, conductivity, hardness, salinity, and ammonia)
- **b.** The Discharger shall provide the results of the most recent three chronic toxicity tests and the three-sample median in self-monitoring reports as TUc units.

3. Toxicity Reduction Evaluation (TRE)

- **a.** The Discharger shall prepare a generic TRE work plan within 90 days of the effective date of this Order to be ready to respond to toxicity events. The Discharger shall review and update the work plan as necessary so that it remains current and applicable to the discharge and discharge facilities.
- **b.** Within 30 days of exceeding either chronic toxicity trigger, the Discharger shall submit a TRE work plan, which shall be the generic work plan revised as appropriate for this toxicity event after consideration of available discharge data.
- **c.** Within 30 days of completing an accelerated monitoring test observed to exceed either trigger, the Discharger shall initiate a TRE in accordance with a TRE work plan that incorporates any and all Executive Officer comments.
- **d.** The TRE shall be specific to the discharge and be in accordance with current technical guidance and reference materials, including U.S. EPA guidance materials. The Discharger shall conduct the TRE as a tiered evaluation as summarized below:
 - i. Tier 1 shall consist of basic data collection (routine and accelerated monitoring).
 - **ii.** Tier 2 shall consist of evaluation of treatment process, including operational practices and in-plant process chemicals.
 - iii. Tier 3 shall consist of a toxicity identification evaluation (TIE).
 - iv. Tier 4 shall consist of a toxicity source evaluation.

- v. Tier 5 shall consist of a toxicity control evaluation, including options for modifications of in-plant treatment processes.
- vi. Tier 6 shall consist of implementation of selected toxicity control measures, and follow-up monitoring and confirmation of implementation success.
- e. The Discharger may end the TRE at any stage if monitoring finds there is no longer consistent toxicity (i.e., compliance with the triggers in section V.B.1.e).
- **f.** The objective of the TIE shall be to identify the substance or combination of substances causing the observed toxicity. The Discharger shall employ all reasonable efforts using currently available TIE methodologies.
- **g.** As toxic substances are identified or characterized, the Discharger shall continue the TRE by determining the sources and evaluating alternative strategies for reducing or eliminating the toxic substances from the discharge. The Discharger shall take all reasonable steps to reduce toxicity to levels below the chronic toxicity triggers.
- **h.** Many recommended TRE elements parallel required or recommended efforts related to source control, pollution prevention, and stormwater control programs. TRE efforts should be coordinated with such efforts. To prevent duplication of efforts, evidence of complying with requirements or recommended efforts of such programs may be acceptable to demonstrate compliance with TRE requirements.

VI. RECEIVING WATER MONITORING REQUIREMENTS

The Discharger shall continue to participate in the Regional Monitoring Program, which collects data on pollutants and toxicity in San Francisco Bay water, sediment, and biota.

VII. PRETREATMENT AND BIOSOLIDS, AND LAND MONITORING REQUIREMENTS

A. Pretreatment and Biosolids Monitoring Requirements

The Discharger shall comply with the following pretreatment monitoring requirements for influent at Monitoring Location INF-001, effluent at Monitoring Location EFF-001 or EFF-002, and biosolids. The Discharger shall report summaries of analytical results in annual and semi-annual pretreatment reports in accordance with Attachment H. If instructed to do so, the Discharger shall report biosolids analytical results with its electronic self-monitoring reports by manual entry, by EDF/CDF, or as an attached file.

Tuble E 5. Tretreatment and Diosonas Womtoring						
	Sampling Frequency			Sample Type		
Constituents	INF-001 ^[1]	EFF-001 or EFF-002 ^[1]	Biosolids BIO-001 ^[2]	Influent and Effluent	Biosolids ^[2]	
VOC ^[3]	2/Year	2/Year	Once ^[2]	Grab	Grab	
BNA ^[4]	2/Year	2/Year	Once ^[2]	Grab	Grab	
Metals and Other Elements ^[5]	1/Month	1/Month	Once ^[2]	C-24 ^[6]	Grab	
Hexavalent Chromium ^[7]	1/Month	1/Month	Once ^[2]	Grab	Grab	
Mercury ^[8]	1/Month	1/Month	Once ^[2]	Grab	Grab	

Table E-5.	Pretreatment	and	Biosolids	Monitoring
I ubic L Ci	I I cu	unu	Dioboliub	110 million mg

	S	ampling Frequen	Sample Type		
Constituents	INF-001 ^[1]	EFF-001 or EFF-002 ^[1]	Biosolids BIO-001 ^[2]	Influent and Effluent	Biosolids ^[2]
Cyanide, Total ^[9]	1/Month	1/Month	Once ^[2]	Grab	Grab

Sample Types:

C-24 = 24-hour composite sample

 $Grab = grab \ sample$

Sampling Frequencies:

1/Month = once per month

2/Year = twice per year

Footnotes:

^[1] Influent and effluent monitoring conducted in accordance with MRP Tables E-2 and E-3 may be used to satisfy these pretreatment monitoring requirements.

^[2] The biosolids sample shall be a composite of the biosolids to be disposed. Biosolids collection and monitoring shall comply with the requirements specified in Attachment H, Appendix H-4.

- ^[3] VOC: volatile organic compounds
- [4] BNA: base/neutrals and acid extractable organic compounds
- ^[5] Metals and other elements are arsenic, cadmium, copper, lead, nickel, selenium, silver, and zinc.
- ^[6] If an automatic compositor is used, the Discharger shall obtain 24-hour composite samples through flow-proportioned composite sampling. Alternatively, 24-hour composite samples may consist of discrete grab samples combined (volumetrically flow-weighted) prior to analysis or mathematically flow-weighted.
- ^[7] The Discharger may choose to monitor and report total chromium instead of hexavalent chromium. Samples collected for total chromium measurements may be 24-hour composites.
- [8] The Discharger shall use ultra-clean sampling (U.S. EPA Method 1669) and ultra-clean analytical methods (U.S. EPA Method 1631) for mercury monitoring, except when levels are expected to exceed 10 µg/L, in which case use of ultra-clean sampling and analysis shall be optional.
- ^[9] The Discharger may, at its option, analyze for cyanide as weak acid dissociable cyanide using protocols specified in Standard Method Part 4500-CN-I, U.S. EPA Method OI 1677, or an equivalent method in the latest Standard Method edition.

B. Land Observations

The Discharger shall observe the periphery of the Facility at Monitoring Locations P-001 through P-008 monthly for odor and weather conditions (see Attachment G section III.C.5).

VIII. REPORTING REQUIREMENTS

A. General Monitoring and Reporting Requirements

The Discharger shall comply with all Standard Provisions (Attachments D and G) related to monitoring, reporting, and recordkeeping, with modifications shown in sections IX and X, below.

B. Self-Monitoring Reports (SMRs)

- 1. SMR Format. The Discharger shall electronically submit SMRs using the State Water Board's California Integrated Water Quality System (CIWQS) website (<u>http://www.waterboards.ca.gov/water_issues/programs/ciwqs</u>). The CIWQS website will provide additional information for SMR submittal in the event of a planned service interruption for electronic submittal.
- 2. SMR Due Dates and Contents. The Discharger shall submit SMRs by the due dates, and with the contents, specified below:

a. Monthly SMRs — Monthly SMRs shall be due 30 days after the end of each calendar month, covering that calendar month. The monthly SMR shall contain the applicable items described in sections V.B and V.C of both Attachments D and G of this Order. See Provision VI.C.2 (Effluent Characterization Study and Report) of this Order for information that must also be reported with monthly SMRs.

Monthly SMRs shall include all new monitoring results obtained since the last SMR was submitted. If the Discharger monitors any pollutant more frequently than required by this Order, the Discharger shall include the results of such monitoring in the calculations and reporting for the SMR.

- **b. Annual SMR** Annual SMRs shall be due February 1 each year, covering the previous calendar year. The annual SMR shall contain the items described in section V.C.1.f of Attachment G (as amended by section IX.B, below). See also Provision VI.C.2 (Effluent Characterization Study and Report) of this Order for requirements to submit reports with the annual SMR.
- **3.** Specifications for Submitting SMRs to CIWQS The Discharger shall submit analytical results and other information using one of the following methods:

		Method of Reporting			
	Parameter	EDF/CDF data upload or manual entry	Attached File		
and receiving wa	entified in influent, effluent, ter monitoring tables (except n and Temperature)	Required for all results			
Dissolved Oxyge Temperature	n	Required for monthly maximum and minimum results only ^[1]	Discharger may use this method for all results or keep records		
Antimony Arsenic Beryllium Cadmium Chromium Copper Cyanide Lead Mercury Nickel Selenium	Silver Thallium Zinc Dioxins &Furans (by U.S. EPA Method 1613) Other Pollutants (by U.S. EPA Methods 601, 602, 608, 610, 614, 624, and 625)	Required for all results ^[2]			
Volume and Duration of Blended Discharge ^[3]		Required for all blended effluent discharges			
Analytical Method		Not required (Discharger may select "data unavailable") ^[1]			
Collection Time Analysis Time		Not required (Discharger may select "0:00") ^[1]			

Footnotes:

^[1] The Discharger shall continue to monitor at the minimum frequency specified in this MRP, keep records of the measurements, and make the records available upon request.

- ^[2] These parameters require EDF/CDF data upload or manual entry regardless of whether monitoring is required by this MRP or other provisions of this Order (except for biosolids, sludge, or ash provisions).
- ^[3] The requirement for volume and duration of blended discharge applies only if this Order authorizes the Discharger to discharge blended effluent.

The Discharger shall arrange all reported data in a tabular format and summarize data to clearly illustrate whether the Facility is operating in compliance with effluent limitations. The Discharger is not required to duplicate the submittal of data entered in a tabular format within CIWQS. When electronic submittal of data is required and CIWQS does not provide for entry into a tabular format, the Discharger shall electronically submit the data in a tabular format as an attachment.

4. Monitoring Periods. Monitoring periods for all required monitoring shall be as set forth below unless otherwise specified:

Sampling Frequency	Monitoring Period Begins On	Monitoring Period
Continuous	Order effective date	All times
1/Blending Event	Order effective date	Anytime during blending discharge event
1/Day	Order effective date	Midnight through 11:59 PM or any 24-hour period that reasonably represents a calendar day for purposes of sampling
2/Week	First Sunday following or on Order effective date	Sunday through Saturday
1/Month	First day of calendar month following or on Order effective date	First day of calendar month through last day of calendar month
1/Quarter	Closest January 1, April 1, July 1, or October 1 before or after Order effective date ^[1]	January 1 through March 31 April 1 through June 30 July 1 through September 30 October 1 through December 31
1/Year	Closest January 1 before or after Order effective date ^[1]	January 1 through December 31
2/Year	Closest January 1 or July 1 before or after Order effective date ^[1]	January 1 through June 30 July 1 through December 31
Once	Order effective date	Once during the permit term within 12 months prior to applying for permit reissuance

Table E-7. Monitoring Periods

Footnote:

^[1] Monitoring performed during the previous order term may be used to satisfy monitoring required by this Order.

- **5. RL and MDL Reporting.** The Discharger shall report with each sample result the Reporting Level (RL) and Method Detection Limit (MDL) as determined by the procedure in 40 C.F.R. part 136. The Discharger shall report the results of analytical determinations for the presence of chemical constituents in a sample using the following reporting protocols:
 - **a.** Sample results greater than or equal to the RL shall be reported as measured by the laboratory (i.e., the measured chemical concentration in the sample).
 - **b.** Sample results less than the RL, but greater than or equal to the laboratory's MDL, shall be reported as "Detected, but Not Quantified," or DNQ. The estimated chemical concentration of the sample shall also be reported.

For purposes of data collection, the laboratory shall write the estimated chemical concentration next to DNQ. The laboratory may, if such information is available, include numerical estimates of the data quality for the reported result. Numerical estimates of data quality may be percent accuracy (+/- a percentage of the reported value), numerical ranges (low to high), or any other means the laboratory considers appropriate.

- **c.** Sample results less than the laboratory's MDL shall be reported as "Not Detected", or ND.
- **d.** The Discharger shall instruct laboratories to establish calibration standards so that the minimum level (ML) value (or its equivalent if there is differential treatment of samples relative to calibration standards) is the lowest calibration standard. At no time is the Discharger to use analytical data derived from extrapolation beyond the lowest point of the calibration curve.
- 6. Compliance Determination. Compliance with effluent limitations for priority pollutants shall be determined using sample reporting protocols defined above and in the Fact Sheet and Attachments A, D, and G. For purposes of reporting and administrative enforcement by the Regional Water Board and State Water Board, the Discharger shall be deemed out of compliance with effluent limitations if the concentration of the priority pollutant in the monitoring sample is greater than the effluent limitation and greater than or equal to the RL.

C. Discharge Monitoring Reports (DMRs)

DMRs are U.S. EPA reporting requirements. The Discharger shall electronically certify and submit DMRs together with SMRs using the Electronic Self-Monitoring Reports module eSMR 2.5 or the latest upgraded version. Electronic DMR submittal shall be in addition to electronic SMR submittal. Information about electronic DMR submittal is available at the DMR website at http://www.waterboards.ca.gov/water_issues/programs/discharge_monitoring.

IX. MODIFICATIONS TO ATTACHMENT G

This MRP modifies Attachment G as indicated below:

A. Attachment G section V.C.1.c.2 is revised as follows.

- 2) When determining compliance with an average monthly or maximum daily effluent limitation, and more than one sample result is available, the Discharger shall compute the arithmetic mean unless the data set contains one or more reported determinations of detected but not quantified (DNQ) or nondetect (ND). In those cases, the Discharger shall compute the median in place of the arithmetic mean in accordance with the following procedure:
 - i. The data set shall be ranked from low to high, reported ND determinations lowest, DNQ determinations next, followed by quantified values (if any). The order of the individual ND or DNQ determinations is unimportant.
 - ii. The median value of the data set shall be determined. If the data set has an odd number of data points, then the median is the middle value. If the data set has an

even number of data points, then the median is the average of the two values around the middle unless one or both of the points are ND or DNQ, in which case the median value shall be the lower of the two data points where DNQ is lower than a value and ND is lower than DNQ.

If a sample result, or the arithmetic mean or median of multiple sample results, is below the reporting limit, and there is evidence that the priority pollutant is present in the effluent above an effluent limitation and the Discharger conducts a Pollutant Minimization Program, the Discharger shall not be deemed out of compliance.

B. Attachment G sections V.C.1.f and V.C.1.g are revised as follows, and section V.C.1.h (Reporting data in electronic format) is deleted.

f. Annual self-monitoring report requirements

By the date specified in the MRP, the Discharger shall submit an annual report to the Regional Water Board covering the previous calendar year. The report shall contain the following:

- 1) Annual compliance summary table of treatment plant performance, including documentation of any blending events (this summary table is not required if the Discharger has submitted the year's monitoring results to CIWQS in electronic reporting format by EDF/CDF upload or manual entry);
- 2) Comprehensive discussion of treatment plant performance and compliance with the permit (This discussion shall include any corrective actions taken or planned, such as changes to facility equipment or operation practices that may be needed to achieve compliance, and any other actions taken or planned that are intended to improve performance and reliability of the Discharger's wastewater collection, treatment, or disposal practices.);
- 3) Both tabular and graphical summaries of the monitoring data for the previous year if parameters are monitored at a frequency of monthly or greater (this item is not required if the Discharger has submitted the year's monitoring results to CIWQS in electronic reporting format by EDF/CDF upload or manual entry);
- 4) List of approved analyses, including the following:
 - (i) List of analyses for which the Discharger is certified;
 - (ii) List of analyses performed for the Discharger by a separate certified laboratory (copies of reports signed by the laboratory director of that laboratory shall not be submitted but be retained onsite); and
 - (iii) List of "waived" analyses, as approved;
- 5) Plan view drawing or map showing the Discharger's facility, flow routing, and sampling and observation station locations;

- 6) Results of annual facility inspection to verify that all elements of the SWPP Plan are accurate and up to date (only required if the Discharger does not route all stormwater to the headworks of its wastewater treatment plant); and
- 7) Results of facility report reviews (The Discharger shall regularly review, revise, and update, as necessary, the O&M Manual, the Contingency Plan, the Spill Prevention Plan, and Wastewater Facilities Status Report so that these documents remain useful and relevant to current practices. At a minimum, reviews shall be conducted annually. The Discharger shall include, in each Annual Report, a description or summary of review and evaluation procedures, recommended or planned actions, and an estimated time schedule for implementing these actions. The Discharger shall complete changes to these documents to ensure they are up-to-date.).
- g. Report submittal

The Discharger shall submit SMRs addressed as follows, unless the Discharger submits SMRs electronically to CIWQS:

California Regional Water Quality Control Board San Francisco Bay Region 1515 Clay Street, Suite 1400 Oakland, CA 94612 Attn: NPDES Wastewater Division

h. Reporting data in electronic format – Deleted

C. Attachment G sections V.E.2, V.E.2.a, and V.E.2.c are revised as follows, and sections V.E.2.b (24-hour Certification) and V.E.2.d (Communication Protocol) are deleted.

2. Unauthorized Discharges from Municipal Wastewater Treatment Plants¹

The following requirements apply to municipal wastewater treatment plants that experience an unauthorized discharge at their treatment facilities and supersede requirements imposed on the Discharger by the Executive Officer by letter of May 1, 2008.

a. Two (2)-Hour Notification

For any unauthorized discharges that enter a drainage channel or a surface water, the Discharger shall, as soon as possible, but not later than two (2) hours after becoming aware of the discharge, notify the California Office of Emergency Services (CalOES, currently 800-852-7550), the local health officers or directors of environmental health with jurisdiction over the affected water bodies, and the Regional Water Board. Timely notification by the Discharger to CalOES also

¹ California Code of Regulations, Title 23, Section 2250(b), defines an unauthorized discharge to be a discharge, not regulated by waste discharge requirements, of treated, partially treated, or untreated wastewater resulting from the intentional or unintentional diversion of wastewater from a collection, treatment or disposal system.

satisfies notification to the Regional Water Board. Notification shall include the following:

- 1) Incident description and cause;
- 2) Location of threatened or involved waterway(s) or storm drains;
- 3) Date and time the unauthorized discharge started;
- 4) Estimated quantity and duration of the unauthorized discharge (to the extent known), and the estimated amount recovered;
- 5) Level of treatment prior to discharge (e.g., raw wastewater, primary treated, undisinfected secondary treated, and so on); and
- 6) Identity of the person reporting the unauthorized discharge.
- b. 24-hour Certification Deleted
- c. 5-day Written Report

Within five business days, the Discharger shall submit a written report that includes, in addition to the information required above, the following:

- 1) Methods used to delineate the geographical extent of the unauthorized discharge within receiving waters;
- 2) Efforts implemented to minimize public exposure to the unauthorized discharge;
- 3) Visual observations of the impacts (if any) noted in the receiving waters (e.g., fish kill, discoloration of water) and the extent of sampling if conducted;
- 4) Corrective measures taken to minimize the impact of the unauthorized discharge;
- 5) Measures to be taken to minimize the chances of a similar unauthorized discharge occurring in the future;
- 6) Summary of Spill Prevention Plan or O&M Manual modifications to be made, if necessary, to minimize the chances of future unauthorized discharges; and
- 7) Quantity and duration of the unauthorized discharge, and the amount recovered.
- d. Communication Protocol Deleted

X. MODIFICATIONS TO ATTACHMENT H

This MRP modifies Attachment H as indicated below:

A. Attachment H, Appendix H-3, Signature Requirements for Pretreatment Annual and Semiannual Reports, is revised as follows:

The pretreatment annual and semiannual reports shall be signed by a principal executive officer, ranking elected official, or other duly authorized employee who is responsible for the overall operation of the Discharger (POTW - 40 C.F.R. section 403.12[m]). Signed copies of the reports shall be submitted to the State Water Board and the Regional Water Board through the electronic self-monitoring report (eSMR) module of the California Integrated Water Quality System (CIWQS). Signed copies of the reports shall also be submitted electronically to U.S. EPA at <u>R9Pretreatment@epa.gov</u> or as instructed otherwise.

APPENDIX E-1 CHRONIC TOXICITY DEFINITION OF TERMS AND SCREENING PHASE REQUIREMENTS

I. Definition of Terms

- A. <u>No observed effect level</u> (NOEL) for compliance determination is equal to IC_{25} or EC_{25} . If the IC_{25} or EC_{25} cannot be statistically determined, the NOEL shall be equal to the NOEC derived using hypothesis testing.
- B. <u>Effective concentration</u> (EC) is a point estimate of the toxicant concentration that would cause an adverse effect on a quantal, "all or nothing," response (such as death, immobilization, or serious incapacitation) in a given percent of the test organisms. If the effect is death or immobility, the term lethal concentration (LC) may be used. EC values may be calculated using point estimation techniques such as probit, logit, and Spearman-Karber. EC₂₅ is the concentration of toxicant (in percent effluent) that causes a response in 25 percent of the test organisms.
- C. <u>Inhibition concentration</u> (IC) is a point estimate of the toxicant concentration that would cause a given percent reduction in a nonlethal, nonquantal biological measurement, such as growth. For example, an IC₂₅ is the estimated concentration of toxicant that would cause a 25 percent reduction in average young per female or growth. IC values may be calculated using a linear interpolation method such as U.S. EPA's Bootstrap Procedure.
- **D**. <u>No observed effect concentration</u> (NOEC) is the highest tested concentration of an effluent or a toxicant at which no adverse effects are observed on the aquatic test organisms at a specific time of observation. It is determined using hypothesis testing.

II. Chronic Toxicity Screening Phase Requirements

- A. The Discharger shall perform screening phase monitoring:
 - 1. Subsequent to any significant change in the nature of the effluent discharged through changes in sources or treatment, except those changes resulting from reductions in pollutant concentrations attributable to source control efforts, or
 - 2. Prior to permit reissuance. Screening phase monitoring data shall be included in the NPDES permit application for reissuance. The information shall be as recent as possible, but may be based on screening phase monitoring conducted within 5 years before the permit expiration date.
- **B**. Design of the screening phase shall, at a minimum, consist of the following elements:
 - **1.** Use of test species specified in Appendix E-2, attached, and use of the protocols referenced in those tables.

- **2.** Two stages:
 - **a.** <u>Stage 1</u> shall consist of a minimum of one battery of tests conducted concurrently. Selection of the type of test species and minimum number of tests shall be based on Appendix E-2 (attached).
 - **b.** <u>Stage 2</u> shall consist of a minimum of two test batteries conducted at a monthly frequency using the three most sensitive species based on the Stage 1 test results.
- 3. Appropriate controls.
- 4. Concurrent reference toxicant tests.
- **5.** Dilution series of 100%, 50%, 25%, 12.5%, 6.25%, and 0%, where "%" is percent effluent as discharged, or as otherwise approved by the Executive Officer if different dilution ratios are needed to reflect discharge conditions.
- **C**. The Discharger shall submit a screening phase proposal. The proposal shall address each of the elements listed above. If within 30 days, the Executive Officer does not comment, the Discharger shall commence with screening phase monitoring.

APPENDIX E-2 SUMMARY OF TOXICITY TEST SPECIES REQUIREMENTS

Species	(Scientific Name)	Effect	Test Duration	Reference
Alga	(Skeletonema costatum) (Thalassiosira pseudonana)	Growth rate	4 days	1
Red alga	(Champia parvula)	Number of cystocarps	7–9 days	3
Giant kelp	(Macrocystis pyrifera)	Percent germination; germ tube length	48 hours	2
Abalone	(Haliotis rufescens)	Abnormal shell development	48 hours	2
Oyster Mussel	(Crassostrea gigas) (Mytilus edulis)	Abnormal shell development; percent survival	48 hours	2
Echinoderms - Urchins Sand dollar	(Strongylocentrotus purpuratus, S. franciscanus) (Dendraster excentricus)	Percent fertilization or larval development	1 hour or 72 hours	2
Shrimp	(Americamysis bahia)	Percent survival; growth	7 days	3
Shrimp	(Holmesimysis costata)	Percent survival; growth	7 days	2
Topsmelt	(Atherinops affinis)	Percent survival; growth	7 days	2
Silversides	(Menidia beryllina)	Larval growth rate; percent survival	7 days	3

Table AE-1. Critical Life Stage Toxicity Tests for Estuarine Waters

Toxicity Test References:

- 1. American Society for Testing Materials (ASTM). 1990. Standard Guide for Conducting Static 96-Hour Toxicity Tests with Microalgae. Procedure E 1218-90. ASTM, Philadelphia, PA.
- 2. Short-term Methods for Estimating the Chronic Toxicity of Effluent and Receiving Waters to West Coast Marine and Estuarine Organisms. EPA/600/R-95/136. August 1995.
- 3. Short-term Methods for Estimating the Chronic Toxicity of Effluent and Receiving Waters to Marine and Estuarine Organisms. EPA/821/R-02/014. October 2002.

Species (Scientific Name)		Effect	Test Duration	Reference
Fathead minnow	ead minnow (Pimephales Survival; promelas) growth rate		7 days	4
Water flea (Ceriodaphnia dubia)		Survival; number of young	7 days	4
Alga (Selenastrum capricornutum)		Final cell density	4 days	4

Table AE-2. Critical Life Stage Toxicity Tests for Fresh Waters

Toxicity Test Reference:

1. Short-term Methods for Estimating the Chronic Toxicity of Effluents and Receiving Waters to Freshwater Organisms, fourth Edition Chronic manual (EPA-821-R-02-013, October 2002).

Table AE-3.	Toxic	ity Test Requi	rements for	r Stage On	e Screening P	hase

Requirements	Receiving Water Characteristics				
	Discharges to Coast	Discharges to San	Francisco Bay ^[1]		
	Ocean	Marine/Estuarine Freshwater			
Taxonomic diversity	1 plant 1 invertebrate 1 fish	1 plant 1 invertebrate 1 fish	1 plant 1 invertebrate 1 fish		
Number of tests of each salinity type: Freshwater ^[2] Marine/Estuarine	0 4	1 or 2 3 or 4	3 0		
Total number of tests	4	5	3		

Footnotes:

^[1] (a) Marine refers to receiving water salinities greater than 10 parts per thousand (ppt) at least 95 percent of the time during a normal water year.

(b) Freshwater refers to receiving water with salinities less than 1 ppt at least 95 percent of the time during a normal water year.

(c) Estuarine refers to receiving water salinities that fall between those of marine and freshwater, as described above.

^[2] The freshwater species may be substituted with marine species if:

(a) The salinity of the effluent is above 1 ppt greater than 95 percent of the time, or

(b) The ionic strength (TDS or conductivity) of the effluent at the test concentration used to determine compliance is documented to be toxic to the test species.

ATTACHMENT F - FACT SHEET

Contents

I.	Per	mit Information	F-2
II.	Fac	cility Description	F-3
	А.	Wastewater and Biosolids Treatment	F-3
	В.	Discharge Point and Receiving Waters	F-4
	C.	Previous Requirements and Monitoring Data	F-5
	D.		
III.		plicable Plans, Policies, and Regulations	
IV.	Rat	tionale For Effluent Limitations and Discharge Specifications	F-11
	А.		
	В.	Technology-Based Effluent Limitations	F-14
		1. Scope and Authority	F-14
		2. Effluent Limitations	F-14
	C.	Water Quality-Based Effluent Limitations (WQBELs)	F-15
		1. Scope and Authority	F-15
		2. Beneficial Uses and Water Quality Criteria and Objectives	F-15
		3. Need for Water Quality-Based Effluent Limitations (Reasonable Potential Anal	ysis)F-19
		4. WQBEL Calculations	F-24
	D.	Discharge Requirement Considerations	F-28
V.	Rat	tionale for Receiving Water Limitations	F-29
VI.	Rat	tionale for Provisions	F-29
	A.	Standard Provisions	F-29
	В.	Monitoring and Reporting	F-29
	C.	Special Provisions	F-29
		1. Reopener Provisions	F-29
		2. Effluent Characterization Study and Report	F-30
		3. Pollutant Minimization Program	F-30
		4. Special Provisions for Publicly Owned Treatment Works (POTWs)	F-30
		5. Other Special Provisions	F-30
VII.	Rati	onale for Monitoring and Reporting Program (MRP)	F-32
VIII.	Pub	blic Participation	F-34

Tables

Table F-1. Facility Information	F-2
Table F-2. Previous Effluent Limitations and Monitoring Data	F-5
Table F-3: Total Residual Chlorine Violations	F-7
Table F-4. Collection System and SSO Rates (SSO/100 miles)	F-7
Table F-5. Basin Plan Beneficial Uses	F-9
Table F-6. Secondary Treatment Requirements	F-14
Table F-7. Site-Specific Translators	F-19
Table F-8. Priority Pollutant Reasonable Potential Analysis	F-20
Table F-9. WQBEL Calculations	F-26
Table F-10. Monitoring Requirements Summary	F-33

ATTACHMENT F – FACT SHEET

This Fact Sheet includes the legal requirements and technical rationale that serve as the basis for the requirements of this Order. As described in section II.B of this Order, the Regional Water Board incorporates this Fact Sheet as findings supporting the issuance of this Order.

I. PERMIT INFORMATION

The following table summarizes administrative information related to the Facility:

WDID	2 482012001		
CIWQS Place ID	270006		
Discharger	Vallejo Flood and Wastewater District (formerly Vallejo Sanitation and Flood Control District)		
Facility Name	Vallejo Flood and Wastewater District Wastewater Treatment Plant and its collection system		
Facility Address	450 Ryder Street Vallejo, CA 94590 Solano County		
Facility Contact, Title, Phone	Johnson Ho, Director of Operations and Maintenance, (707) 644-8949		
Authorized Person to Sign and Submit Reports	Melissa Morton, District Manager, (707) 644-8949		
Mailing Address	Same as facility address		
Billing Address	Same as facility address		
Facility Type	Publicly-Owned Treatment Works (POTW)		
Major or Minor Facility	Major		
Threat to Water Quality	1		
Complexity	Α		
Pretreatment Program	Yes		
Reclamation Requirements	N/A		
Mercury and PCBs Requirements	NPDES Permit No. CA0038849		
Nutrients Requirements	NPDES Permit No. CA0038873		
Facility Permitted Flow	15.5 million gallons per day (MGD) (average dry weather flow)		
Facility Design Flow	 15.5 MGD - maximum dry weather design flow 35.0 MGD - peak wet weather secondary treatment design flow 60.0 MGD - peak wet weather primary treatment design flow 		
Watershed	San Pablo Basin		
Receiving Water	Carquinez and Mare Island Straits		
Receiving Water Type	Estuarine		

Table F-1. Facility Information

A. The Vallejo Flood and Wastewater District (formerly the Vallejo Sanitation and Flood Control District) (Discharger) owns and operates the Vallejo Flood and Wastewater District Wastewater Treatment Plant and its wastewater collection system (collectively, the Facility). The Facility provides secondary treatment of wastewater collected from its service area and discharges to Carquinez Strait (Discharge Point No. 001) and Mare Island Strait (Discharge Point No. 002), a tributary to Carquinez Strait.

For the purposes of this Order, references to the "discharger" or "permittee" in applicable federal and State laws, regulations, plans, or policy are held to be equivalent to references to the Discharger herein.

B. The Discharger is regulated pursuant to National Pollutant Discharge Elimination System (NPDES) Permit No. CA0037699. The Discharger was previously subject to Order No. R2-2012-0017 (previous order). The Regional Water Board modified Order No. R2-2012-0017 by letter dated November 24, 2014, *Authorization of Outfall 002 for Year-round Use and Minor Modification of Order No. R2-2012-0017, NPDES Permit No. CA0037699, Vallejo Wastewater Treatment Plant, Solano County.* That letter made minor modifications to monitoring requirements accounting for the Discharger using Discharge Point No. 002 to Mare Island Strait as its main outfall. Order No. R2-2016-0008 amended Order No. R2-2012-0017 to provide for an alternate monitoring program and remains in effect with this Order. The Discharger filed a Report of Waste Discharge and submitted an application for reissuance of its Waste Discharge Requirements (WDRs) and NPDES permit on September 28, 2016.

The Discharger is authorized to discharge subject to WDRs in this Order at the discharge location described in Table 2 of this Order. Regulations in 40 C.F.R. section 122.46 limit the duration of NPDES permits to a fixed term not to exceed five years. Accordingly, Table 3 of this Order limits the effective period for the discharge authorization. Pursuant to California Code of Regulations, title 23, section 2235.4, the terms and conditions of an expired permit are automatically continued pending reissuance of the permit if the Discharger complies with all requirements for continuation of expired permits. (See 40 C.F.R § 122.6[d].)

- **C.** The discharge is also regulated under NPDES Permit Nos. CA0038849 and CA0038873, which establish requirements on mercury and polychlorinated biphenyls (PCBs) and nutrients. This Order does not affect those permits.
- **D.** When applicable, State law requires dischargers to file a petition with the State Water Resources Control Board (State Water Board), Division of Water Rights, and receive approval for any change in the point of discharge, place of use, or purpose of use of treated wastewater that decreases the flow in any portion of a watercourse. The State Water Board retains separate jurisdictional authority to enforce such requirements under Water Code 1211. This is not an NPDES permit requirement.

II. FACILITY DESCRIPTION

A. Wastewater and Biosolids Treatment

- 1. Location and Service Area. The wastewater treatment plant is located at 450 Ryder Street in Vallejo. It provides secondary treatment of domestic and commercial wastewater for the City of Vallejo, the former Mare Island Naval Facility, and an adjacent unincorporated area. The Facility currently serves a population of approximately 120,000. Attachment B shows the area around the Facility.
- 2. Collection System. The Facility includes approximately 425 miles of sanitary sewer main lines, 36 pump stations, and approximately 165 miles of lower laterals. Pipe sizes range from 3 to 54 inches in diameter. In 2005 and 2006, the Discharger completed significant capital improvement projects to the collection system to eliminate sanitary sewer overflows from two constructed wet weather overflow structures, the Sears Point Pump Station Overflow and

the Ryder Street Overflow. The improvements included a 3.0 million gallon (MG) underground storage tank to eliminate sanitary sewer overflows from the Sears Point Pump Station and an 8.6 MG storage basin adjacent to the treatment plant to eliminate sanitary sewer overflows from the Ryder Street Pump Station. The Discharger operates the latter storage basin, when possible, in a manner similar to an equalization basin to reduce discharges of blended effluent from the Facility; however, its primary purpose is to reduce and eliminate sanitary sewer overflows.

3. Wastewater Treatment. The treatment plant's average dry weather design capacity for secondary treatment is 15.5 million gallons per day (MGD), and its peak wet weather capacity for secondary treatment is 35 MGD. The plant has an additional 25 MGD primary treatment capacity. The plant's peak wet weather discharge capacity is 60 MGD (through Discharge Point Nos. 001 and 002 combined). Average dry weather flow from 2012 through 2015 was 8.6 MGD. The maximum daily wet weather flow over the same period ranged from 13 to 52 MGD.

Treatment consists of screening, aerated grit removal, primary sedimentation by circular and rectangular clarifiers, biological treatment by trickling filters followed by activated sludge aeration basins, secondary clarification, disinfection by chlorination, and dechlorination by sodium bisulfite. (The Discharger has decommissioned the plant's ultraviolet light disinfection system, which no longer operates.)

Under normal conditions, the plant discharges secondary-treated effluent to Discharge Point Nos. 001 and 002, deepwater outfalls located in Carquinez Strait and Mare Island Strait; Discharge Point No. 002 is the primary outfall. During wet weather, the plant provides full secondary treatment of flows up to 35 MGD and primary treatment of flows from 35 MGD to 60 MGD. The plant blends primary-treated effluent with secondary-treated effluent before discharging the blended effluent to Carquinez Strait via Discharge Point No. 001. By means of automated flow splitting, the plant discharges only secondary-treated effluent to Mare Island Strait via Discharge Point No.002 to minimize potential receiving water impacts. Attachment C provides plant flow schematics.

- 4. Sludge and Biosolids Management. Biosolids are treated by gravity thickening or co-settling, lime stabilization, and dewatering by belt-filter presses. Stabilized, dewatered biosolids are hauled offsite for land application at the Discharger's Biosolids Utilization Project on Tubbs Island, Sonoma County. Biosolids are temporarily stockpiled at the Tubbs Island site and subsequently spread and incorporated into the soil as a soil amendment on land used for agricultural crop production.
- **5. Stormwater Management.** The Discharger is not required to be covered under the statewide NPDES permit for stormwater discharges associated with industrial activities (NPDES General Permit CAS000001) because all stormwater at the plant and pump stations is collected and directed to the plant's headworks for treatment.

B. Discharge Point and Receiving Waters

1. Discharge Point No. 001 – Carquinez Strait. Discharge Point No. 001 is a submerged diffuser 400 feet from the north shore of Carquinez Strait near the north end of the Carquinez Bridge and about 75 feet below the water surface. It consists of eight 16-inch diameter duckbill discharge

ports elevated 10 feet from the Strait bottom (i.e., a depth of about 65 feet). The ports are spaced seven feet apart on center at a vertical angle of 0 degrees (i.e., horizontal) and an alternating horizontal angle of 20 degrees from side to side of the diffuser. The discharge receives an initial dilution of approximately 41:1 (see Fact Sheet section IV.C.4.a).

The plant may discharge blended effluent to Discharge Point No. 001 when (1) peak wetweather influent flows exceed the 35-MGD capacity of the secondary treatment units, (2) the discharge complies with the effluent and receiving water limitations contained in this Order, and (3) the Discharger complies with Provision VI.C.5.a of this Order. In addition, the Discharger must operate the Facility as designed and in accordance with the Operation and Maintenance Manual for the Facility, i.e., optimize storage and use of equalization units; fully use the biological treatment units; and fully use the capacity of its Facility to maximize treatment and to minimize sanitary sewer overflows from its collection system for discharge of blended effluent to be allowed. The plant may discharge secondary-treated effluent at Discharge Point No. 001 for testing purposes and to conduct maintenance on Discharge Point No. 002. From July 2015 through March 2017, the plant discharged a maximum of 40 MGD at Discharge Point No. 001 in approximately 13 separate events, each lasting from less than one day to approximately 24 days.

2. Discharge Point No. 002 – Mare Island Strait. The Discharger replaced the submerged diffuser at Discharge Point No. 002 in 2014. The new diffuser is located about 250 feet from the eastern shore of Mare Island Strait, submerged 10 to 11 feet below the water surface and parallel to the ambient current direction (i.e., approximately north-south). It consists of fourteen 8-inch diameter duckbill discharge ports elevated 3 feet from the Strait bottom (i.e., a depth of about 7 to 8 feet). The ports are spaced 8 feet apart on center on the west side of the diffuser (seven on each side of a 20-foot north-south tee). Each port is at a vertical angle of 0 degrees (i.e., horizontal) and a horizontal angle of 90 degrees (perpendicular to the current direction). The new diffuser is designed to achieve an initial dilution of at least 26:1 (see Fact Sheet section IV.C.4.a).

The plant began discharging secondary-treated wastewater to Discharge Point No. 002 year-round in July 2015. From July 2015 to March 2017, the plant discharged an average of 13 MGD and a maximum of 32 MGD at Discharge Point No. 002.

C. Previous Requirements and Monitoring Data

The table below presents the previous order's effluent limitations and representative monitoring data from the previous order term for Discharge Point Nos. 001 and 002:

Table F-2. I Tevious Enfluent Enflictions and Wonttorning Data							
		Effluent Limitations			Monitoring Data (04/2012 – 10/2016)		
Parameter	Units	Monthly Average	Weekly Average	Daily Maximum	Highest Daily Discharge	Average ± Standard Deviation ^[1]	
Carbonaceous Biochemical Oxygen Demand, 5-day @ 20°C (CBOD ₅)	mg/L	25	40		34 [2]	8.1±2.5	
Total Suspended Solids (TSS)	mg/L	30	45		41 [2]	12±3.2	

 Table F-2. Previous Effluent Limitations and Monitoring Data

	Units	Effluent Limitations			Monitoring Data (04/2012 – 10/2016)		
Parameter		Monthly Average	Weekly Average	Daily Maximum	Highest Daily Discharge	Average ± Standard Deviation ^[1]	
CBOD ₅ percent removal	%	85 (minimum)			85 [3]	96±2.0	
TSS percent removal	%	85 (minimum)			86 [3]	95±1.7	
Oil and Grease	mg/L	10		20	5.5	1.3±1.6	
рН	standard units	6.0 - 9.0			6.5-8.4 [4]	7.2±0.19 ^[5]	
Chlorine, Total Residual	mg/L			0.0 [6]	1.4	0.0±0.0	
Total Ammonia	mg/L as N	44		86	36	18±7.1	
Enterococcus	MPN/100mL	35 [7]			11	1.9±2.1	
Copper, Total	μg/L	89		119	12	7.3±1.9	
Cyanide, Total	μg/L	19		40	3.2	1.3±0.70	
Dioxin-TEQ	μg/L	$1.4 imes 10^{-8}$		$2.8 imes 10^{-8}$	0 [8]	$6.5 imes 10^{-9} \pm 1.3 imes 10^{-8}$	
		Not less than 90% (11-Sample Median)			98 ^[9]	100±0.52	
Acute Toxicity	% Survival	Not less than 70% (11-Sample 90th Percentile)			78 ^[9]	95±4.4	
Chronic Toxicity	TUc	No chronic toxicity in the discharge as discharged.		5.5 [10]	3.5±1.4 ^[10]		

Abbreviations:

mg/L = milligrams per liter

% = percent

mg/L as N = milligrams per liter as nitrogen

MPN/100mL = most probable number per 100 milliliters

 $\mu g/L$ = micrograms per liter

TUC = chronic toxicity units, equal to 100/NOEL, where NOEL = IC25, EC25, or NOEC

Footnotes:

^[1] One half of the detection limit was used for all values below the detection limit.

^[2] The Discharger did not violate the monthly or weekly average effluent limitation in this instance because the maximum reported concentration is a daily maximum.

- ^[3] Lowest monthly average.
- ^[4] The highest and lowest reported pH value.
- ^[5] Calculated from daily maximum and daily minimum values.
- ^[6] Applied as an instantaneous maximum.
- [7] Expressed as a 30-day geometric mean.
- ^[8] All detected congeners were estimated (i.e., DNQ) values; thus the calculated dioxin-TEQ results were zero. The highest estimated result was $3.7 \times 10^{-8} \mu g/L$.
- ^[9] Lowest percent survival. The lowest 11-sample median was 98 percent survival.
- ^[10] Based on bioassays of zeolite-filtered samples from January 2016 through January 2017. In January 2016, the Discharger exceeded the previous order's 3-sample median chronic toxicity trigger of 10 TUc and began a toxicity identification evaluation (TIE). The Discharger continued to exceed this trigger during monthly accelerated monitoring and TIE work through June 2016. The Discharger's TIE found that most of the chronic toxicity observed was caused by ammonia at concentrations lower than the previous order's ammonia effluent limitations. In addition, the Discharger found that using 3-(N-morpholino)propanesulfonic acid to control pH, as allowed by the previous order, did not control pH and was lethal to 100 percent of test organisms within 24 hours. The Discharger documented these findings in its August 2, 2016, report, *Request to Approve Effluent Ammonia Removal for Chronic Toxicity Testing*. Regional Water Board staff concurred with these findings and approved zeolite filtration of chronic toxicity samples to remove ammonia prior to testing (*Conditional Approval of Ammonia Removal before Chronic Toxicity Bioassays*, October 12, 2016). Subsequent chronic toxicity results were below the previous order's chronic toxicity triggers.

D. Compliance Summary

1. Treatment Plant. The Discharger violated its instantaneous maximum total residual chlorine effluent limitation of 0.0 mg/L three times during the previous order term, as shown below:

Date	Duration (minutes)	Volume (gallons)	Concentration (milligrams/liter)			
November 11, 2014	9	2,800	0.40			
December 15, 2016	5	93,300	0.24			
January 10, 2017	6	125,000	1.4			

All three violations occurred at Monitoring Location EFF-001 (Discharge Point No. 001).

The November 2014 violation was caused by an incorrectly calibrated sodium bisulfite meter, which had been recently installed. The Discharger recalibrated the meter and revised its standard operating procedures to ensure that new meters are correctly scaled and integrated into the plant's dosage control system prior to being put into service.

The December 2016 and January 2017 violations occurred while the plant was discharging blended effluent and were also related to controls issues. In December 2016, a sodium hypochlorite dosing pump was set to adjust to the wrong effluent flow meter; the Discharger corrected the control configuration and revised its standard operating procedures and training for sodium bisulfite and sodium hypochlorite dosing. In January 2017, a short occurred in a variable frequency drive controlling the Discharge Point No. 002 effluent pumps due to water exposure. The resulting control system outage shut down the Discharge Point No. 002 effluent pumps, which caused a flow surge to Discharge Point No. 001. The flow surge submerged the flow meter read zero and reduced the sodium bisulfite dose. The Discharger manually restarted the Discharge Point 002 pumps when it discovered they were off. Subsequently, the Discharge Point No. 002 electrical equipment enclosure before the next wet season.

2. Collection System. The table below shows the Discharger's sanitary sewer overflow (SSO) rates (total SSOs per 100 miles of collection system) for 2012 through 2015, the length and age of the collection system, and comparisons to other systems in the San Francisco Bay Region. SSOs that reach waters of the United States may violate Prohibition III.E of this Order.

	Length (miles)	Average Age (years)	2012	2013	2014	2015	2016
Vallejo Flood and Wastewater District	590	47	3.2	2.9	3.4	3.4	2.2
Solano County median (> 100 miles) (main and lower lateral lines)	426	37	6.5	6.1	8.9	6.1	3.7
San Francisco Bay Region median of all 133 systems	46	45	5.2	5.2	6.3	3.7	4.3

Table F-4. Collection System and SSO Rates (SSO/100 miles) (Values based on CIWOS data analysis completed in March 2017)^[1]

Footnote:

^[1] The State Water Board's *Enrollee's Guide to the SSO Database* defines "Total number of SSOs per 100 miles of Sewer" as "... the number of SSOs, for which the reporting Enrollee is responsible, for every 100 miles of pipe or sewer lines in an Enrollee's sanitary sewer system. Due to the large variation in facility specific characteristics, this metric should only be viewed as a rough comparison of the operation and maintenance performance of Enrollees and their sanitary sewer systems." The information in this table is complete through 2016.

The average age of the Discharger's collection system, 47 years, is older than those of other large-sized collection systems in Solano County and similar to the median age of collection systems throughout the Region.

III. APPLICABLE PLANS, POLICIES, AND REGULATIONS

A. Legal Authorities

This Order serves as WDRs pursuant to California Water Code article 4, chapter 4, division 7 (commencing with § 13260) for discharges to waters of the State. This Order is also issued pursuant to Clean Water Act (CWA) section 402 and implementing regulations adopted by U.S. EPA, and Water Code chapter 5.5, division 7 (commencing with § 13370). It shall serve as an NPDES permit authorizing the Discharger to discharge into waters of the United States at the discharge locations described in Table 2 subject to the WDRs in this Order.

B. California Environmental Quality Act

Under Water Code section 13389, this action to adopt an NPDES permit is exempt from the provisions of the California Environmental Quality Act, Public Resources Code division 13, chapter 3 (commencing with § 21100). Provisions and requirements in this Order implementing State law only are further exempt from CEQA pursuant to the categorical exemption for existing facilities (Cal. Code Regs., tit. 40, § 15301).

C. State and Federal Regulations, Policies, and Plans

1. Water Quality Control Plan. The Regional Water Board adopted the *Water Quality Control Plan for the San Francisco Bay Basin* (Basin Plan), which designates beneficial uses, establishes water quality objectives (WQOs), and contains implementation programs and policies to achieve those objectives for all waters addressed through the plan. Requirements in this Order implement the Basin Plan. In addition, this Order implements State Water Board Resolution No. 88-63, which establishes State policy that all waters, with certain exceptions, should be considered suitable or potentially suitable for municipal or domestic supply. Because of the marine influence on Carquinez Strait and Mare Island Strait, total dissolved solids exceed 3,000 mg/L; therefore, Carquinez Strait and Mare Island Strait meet an exception to State Water Board Resolution No. 88-63 and the MUN designation does not apply to the receiving waters. The table below lists beneficial uses applicable to Carquinez Strait and Mare Island Strait:

Discharge Point	Receiving Water	Beneficial Uses		
001	Carquinez Strait	Industrial Service Supply (IND) Commercial and Sport Fishing (COMM) Estuarine Habitat (EST) Fish Migration (MIGR) Preservation of Rare and Endangered Species (RARE) Fish Spawning (SPWN) Wildlife Habitat (WILD) Water Contact Recreation (REC1) Non-Contact Water Recreation (REC2) Navigation (NAV)		
002	Mare Island Strait	Commercial and Sport Fishing (COMM) Estuarine Habitat (EST) Fish Migration (MIGR) Preservation of Rare and Endangered Species (RARE) Wildlife Habitat (WILD) Water Contact Recreation (REC1) Non-Contact Water Recreation (REC2) Navigation (NAV)		

Table F-5. Basin Plan Beneficial Uses

- 2. Sediment Quality. The State Water Board adopted the Water Quality Control Plan for Enclosed Bays and Estuaries Part 1, Sediment Quality on September 16, 2008, and it became effective on August 25, 2009. This plan supersedes other narrative sediment quality objectives, and establishes new sediment quality objectives and related implementation provisions for specifically defined sediments in most bays and estuaries. This Order implements the sediment quality objectives of this plan.
- **3.** National Toxics Rule (NTR) and California Toxics Rule (CTR). U.S. EPA adopted the NTR on December 22, 1992, and amended it on May 4, 1995, and November 9, 1999. About 40 criteria in the NTR apply in California. On May 18, 2000, U.S. EPA adopted the CTR. The CTR promulgated new toxics criteria for California and incorporated the previously adopted NTR criteria that applied in the State. U.S. EPA amended the CTR on February 13, 2001. These rules contain water quality criteria for priority pollutants.
- 4. State Implementation Policy. On March 2, 2000, the State Water Board adopted the *Policy for Implementation of Toxics Standards for Inland Surface Waters, Enclosed Bays, and Estuaries of California* (State Implementation Policy or SIP). The SIP became effective on April 28, 2000, with respect to the priority pollutant criteria U.S. EPA promulgated for California through the NTR and the priority pollutant objectives the Regional Water Board established in the Basin Plan. The SIP became effective on May 18, 2000, with respect to the priority pollutant criteria U.S. EPA promulgated through the CTR. The State Water Board adopted amendments to the SIP on February 24, 2005, that became effective on July 13, 2005. The SIP establishes implementation provisions for priority pollutant criteria and objectives, and provisions for chronic toxicity control. Requirements of this Order implement the SIP.
- **5.** Antidegradation Policy. Federal regulations at 40 C.F.R. section 131.12 require that state water quality standards include an antidegradation policy consistent with the federal policy. The State Water Board established California's antidegradation policy through State Water

Board Resolution No. 68-16, *Statement of Policy with Respect to Maintaining High Quality of Waters in California*, which is deemed to incorporate the federal antidegradation policy where the federal policy applies under federal law. Resolution No. 68-16 requires that existing water quality be maintained unless degradation is justified based on specific findings. The Basin Plan implements, and incorporates by reference, both the State and federal antidegradation policies. Permitted discharges must be consistent with the antidegradation provisions of 40 C.F.R. section 131.12 and State Water Board Resolution No. 68-16. (See section IV.D.2 Antidegradation.)

- 6. Anti-Backsliding Requirements. CWA sections 402(o) and 303(d)(4) and 40 C.F.R. section 122.44(l) restrict backsliding in NPDES permits. These anti-backsliding provisions require that effluent limitations in a reissued permit be as stringent as those in the previous permit, with some exceptions in which limitations may be relaxed. (See section IV.D.1 Anti-Backsliding.)
- 7. Endangered Species Act Requirements. This Order does not authorize any act that results in the taking of a threatened or endangered species or any act that is now prohibited, or becomes prohibited in the future, under either the California Endangered Species Act (Fish and Game Code §§ 2050 to 2097) or the Federal Endangered Species Act (16 U.S.C.A. §§ 1531 to 1544). This Order requires compliance with effluent limits, receiving water limits, and other requirements to protect beneficial uses, including protecting rare, threatened, or endangered species. The Discharger is responsible for meeting any Endangered Species Act requirements that may apply.
- 8. Sludge and Biosolids. U.S. EPA administers 40 C.F.R. Part 503, Standards for the Use or Disposal of Sewage Sludge, which regulates the final use or disposal of sewage sludge generated during the treatment of domestic sewage in a municipal wastewater treatment facility. This Order does not authorize any act that violates those requirements. The Discharger is responsible for meeting all applicable requirements of 40 C.F.R. Part 503.

D. Impaired Waters on CWA 303(d) List

On July 30, 2015, U.S. EPA approved a revised list of impaired waters pursuant to CWA section 303(d), which requires identification of specific water bodies where it is expected that water quality standards will not be met after implementation of technology-based effluent limitations on point sources. Where it has not done so already, the Regional Water Board plans to adopt total maximum daily loads (TMDLs) for pollutants on the 303(d) list. TMDLs establish wasteload allocations for point sources and load allocations for non-point sources and are established to achieve water quality standards.

Mare Island Strait is not on the 303(d) list of impaired water bodies. Carquinez Strait is 303(d) listed as impaired due to chlordane, DDT, dieldrin, dioxin compounds (including 2,3,7,8-TCDD), furan compounds, invasive species, mercury, PCBs, dioxin-like PCBs, and selenium. The SIP requires effluent limitations for 303(d)-listed pollutants to be consistent with TMDLs and associated wasteload allocations.

The Regional Water Board adopted and U.S. EPA approved mercury and PCBs TMDLs for San Francisco Bay (including Carquinez Strait). The mercury and PCBs TMDLs apply to this

discharge, but are implemented through NPDES Permit No. CA0038849 (Order No. R2-2012-0096).

The Regional Water Board adopted and U.S. EPA approved a selenium TMDL for North San Francisco Bay (including Carquinez Strait and Mare Island Strait). The selenium TMDL applies to this discharge but does not require effluent limits because municipal wastewater dischargers have an insignificant impact on North Bay water quality.

The discharge is not a significant source of chlordane, DDT, or dieldrin because these pollutants have not been detected in the discharge. The discharge is also not a source of invasive species because it is disinfected. It is not a significant source of dioxins and furans because discharge concentrations are consistently below water quality objectives.

IV. RATIONALE FOR EFFLUENT LIMITATIONS AND DISCHARGE SPECIFICATIONS

The CWA requires point source dischargers to control the amount of conventional, nonconventional, and toxic pollutants discharged into waters of the United States. The control of pollutants discharged is established through effluent limitations and other requirements in NPDES permits. There are two principal bases for effluent limitations: 40 C.F.R. section 122.44(a) requires that permits include applicable technology-based limitations and standards; and 40 C.F.R. section 122.44(d) requires that permits include water quality-based effluent limitations to attain and maintain applicable numeric and narrative water quality criteria to protect the beneficial uses of receiving waters.

A. Discharge Prohibitions

- 1. Discharge Prohibition III.A (Discharge at location or in manner different than described in this Order is prohibited): This prohibition is based on 40 C.F.R. section 122.21(a) and Water Code section 13260, which require filing an application and Report of Waste Discharge before a discharge can occur. Discharges not described in the application and Report of Waste Discharge, and subsequently in this Order, are prohibited.
- 2. Discharge Prohibition III.B (Discharge when treated wastewater does not receive minimum initial dilution of 26:1 is prohibited): This Order is based on a dilution ratio of 26:1 for the calculation of one or more effluent limits. This provision is necessary to ensure that the assumptions used to derive the dilution credit remain appropriate and the resulting limits remain protective of water quality. The dilution ratio of 26:1 is the minimum instantaneous dilution based on the Discharger's 2014 dilution study (*Mixing Zone Study Report*) for the Mare Island Strait outfall (Discharge Point No. 002). According to a 2011 dilution study (*Mixing Zone Study Report*, Vallejo Sanitation and Flood Control District, Limnotech), more dilution occurs at Discharge Point No. 001; therefore, calculations based on the 26:1 ratio are protective (see Fact Sheet section IV.C.4.a).
- **3.** Discharge Prohibition III.C (Bypass to waters of the United States is prohibited): This prohibition is based on 40 C.F.R. section 122.41(m) (see Attachment D section I.G). It allows bypass of peak wet weather flows above 35 MGD around secondary treatment units that are then blended with secondary treatment flows prior to discharge at Discharge Point No. 001. Such bypasses meet the conditions of 40 C.F.R. section 122.41(m)(4)(i)(A)-(C) as explained below.

During significant storms, high flows can overwhelm certain parts of the wastewater treatment process and may cause damage or failure of the system. Operators of wastewater treatment plants must manage these high flows to both ensure the continued operation of the treatment process and to prevent backups and overflows of raw wastewater into basements or onto city streets. U.S. EPA recognizes that peak wet weather flow diversions around secondary treatment units may be necessary in some circumstances.

In December 2005, U.S. EPA invited public comment on its proposed peak wet weather policy (*National Pollutant Discharge Elimination System Permit Requirements for Peak Wet Weather Discharges from Publicly Owned Treatment Works Treatment Plants Serving Separate Sanitary Sewer Collection Systems*, Fed. Reg. Vol. 70, No. 245, pages 76013 - 76018, December 22, 2005). This draft policy provides interpretation of 40 C.F.R. 122.41(m) and guidance by which the Regional Water Board may approve wet weather bypasses. Based on this guidance, the Regional Water Board requires that discharges of blended effluent meet all the requirements of NPDES permits and encourages municipalities to make investments in ongoing maintenance and capital improvements to improve the long-term performance of their systems.

U.S. EPA's proposed peak wet weather policy states, "If the criteria of 40 C.F.R. section 122.41(m)(4)(i)(A)-(C) are met, NPDES authorities can approve peak wet weather diversions around secondary treatment units in a NPDES permit for discharges from a POTW treatment plants [sic] as an anticipated bypass under 40 CFR 122.41(m)(4)(i)." Based upon the following information, the Discharger's anticipated blending bypasses meet the criteria in 40 C.F.R. section 122.41(m)(4)(i)(A)-(C); therefore, this Order conditionally approves blending bypasses.

a. Bypass unavoidable to prevent loss of life, personal injury, or severe property

damage. The Discharger evaluated all feasible alternatives to bypasses and determined that, with peak wet weather flows above 35 MGD, bypasses are unavoidable to prevent backups and overflow of raw sewage into basements or onto city streets, which could result in severe property damage or personal injury. Thus, such bypasses meet 40 C.F.R. section 122.41(m)(4)(i)(A).

b. No feasible alternatives to bypass.

As part of the Discharger's Report of Waste Discharge, the Discharger submitted a *No Feasible Alternatives Analysis*, dated September 14, 2016. The Discharger evaluated the following alternatives to reduce or eliminate bypasses:

- increase treatment capacity,
- continue improving collection system to reduce inflow and infiltration (I/I),
- operate existing storage basins to reduce and eliminate blending,
- limit extension of collection system,
- continue upper lateral repair incentive program (Upper Lateral Program) and expand it to commercial users,
- adopt ordinance requiring private sewer lateral repair upon change of property ownership (private sewer lateral ordinance),
- develop 10-year Capital Improvement Plan to identify major collection system improvement projects,

- develop Asset Management Plan to support Capital Improvement Plan, and
- update Sewer System Management Plan (SSMP).

The Discharger found the following alternatives feasible:

- continue improving collection system,
- continue operating Ryder Street storage basin to reduce or eliminate blending,
- continue and expand Upper Lateral Program,
- complete the 10-Year Capital Improvement Plan,
- complete and implement Asset Management Plan, and
- update SSMP.

Separately from the No Feasible Alternatives Analysis, the Discharger also found updating its Storm Drain Master Plan feasible. (The Discharger believes ponded stormwater contributes to I/I into its collection system.)

The Discharger found increasing treatment capacity infeasible due to cost and space constraints and found operating additional existing storage basins to reduce blending infeasible because it conflicts with those basins' main purpose of preventing SSOs. The Discharger also found that limiting collection system extensions would not reduce blending because little population growth is expected. Finally, the Discharger found revising its existing private sewer lateral ordinance to expand its Upper Lateral Program more appropriate for its service area than a mandatory point-of-sale private sewer lateral ordinance because it provides financial incentive for homeowners to repair sewer laterals without a change in ownership and provides direct funding to its low-income and disadvantaged communities.

The Discharger's No Feasible Alternatives Analysis is consistent with the requirements of 40 C.F.R. section 122.41(m)(4)(i)(B). Provision VI.5.a of this Order requires all he actions the Discharger found feasible. It also requires the Discharger to pursue a private sewer lateral ordinance and update its Sanitary Sewer Overflow Elimination Plan to document current conditions (and update evaluations, findings, and recommendations for reducing I/I).

- **c.** Notice provided at least ten days before bypass. With its Report of Waste Discharge, the Discharger notified the Regional Water Board of its need to blend as required under 40 C.F.R. section 122.41(m)(4)(i)(C).
- 4. Discharge Prohibition III.D (Average dry weather influent flow in excess of 15.5 MGD is prohibited): This prohibition is based on the plant's design treatment capacity (i.e., the historic and tested reliability of the treatment plant). Exceeding the average dry weather flow design capacity of 15.5 MGD could lower the reliability of the plant.
- **5.** Discharge Prohibition III.E (Sanitary sewer overflows are prohibited): This prohibition is based on Basin Plan Table 4-1 (Discharge Prohibition 15) and the CWA, which prohibit the discharge of wastewater to surface waters, except as authorized under an NPDES permit. A POTW must achieve secondary treatment at a minimum and any more stringent limitations necessary to meet water quality standards (33 U.S.C. § 1311[b][1][B and C]). A sanitary

sewer overflow that results in the discharge of raw sewage or wastewater not meeting this Order's effluent limitations to surface waters is therefore prohibited under the CWA and the Basin Plan. (See Fact Sheet section VI.C.3.b.)

B. Technology-Based Effluent Limitations

1. Scope and Authority

CWA section 301(b) and 40 C.F.R. section 122.44 require that permits include conditions meeting technology-based requirements, at a minimum, and any more stringent effluent limitations necessary to meet water quality standards. The discharges authorized by this Order must meet minimum federal technology-based requirements based on the Secondary Treatment Standards at 40 C.F.R. part 133 as summarized below. The Basin Plan contains additional requirements for certain pollutants.

Parameter	Monthly Average	Weekly Average	
BOD ₅ ^{[1][2]}	30 mg/L	45 mg/L	
CBOD ₅ ^{[1][2]}	25 mg/L	40 mg/L	
TSS	30 mg/L	45 mg/L	
pH	6.0 – 9.0 standard units		

Table F-6. Secondary Treatment Requirements

Abbreviations:

 $CBOD_5$ = carbonaceous biochemical oxygen demand (5 days at 20°C)

TSS = total suspended solids

mg/L = milligrams per liter

Footnotes:

^[1] CBOD₅ effluent limitations may be substituted for BOD₅ limitations.

^[2] The monthly average percent removal, by concentration, is not to be less than 85 percent.

2. Effluent Limitations

- **a. CBOD**⁵ **and TSS.** The weekly and average monthly limitations, including 85 percent removal requirements, are based on the Secondary Treatment Standards and Basin Plan Table 4-2. The CBOD⁵ and TSS effluent limitations, including the 85 percent removal requirement, are unchanged from the previous permit.
- **b.** Oil and Grease. The oil and grease effluent limitations are based on Basin Plan Table 4-2.
- **c. pH.** The pH effluent limitations are based on Basin Plan Table 4-2 and are more stringent than the Secondary Treatment Standards.
- **d.** Total Residual Chlorine. The total residual chlorine effluent limitation is based on Basin Plan Table 4-2. The Monitoring and Reporting Program (MRP, Attachment E) provides an allowance for determining false positives when using continuous devices based on the fact that continuous instruments occasionally have anomalous spikes and it is chemically improbable to have free chlorine present in the presence of sodium bisulfite. The allowance for using only on-the-hour measurements for mandatory minimum penalty assessment purposes under Water Code section 13385.1 is based on a

2004 strategy developed between the Regional Water Board and the Bay Area Clean Water Agencies.

e. Enterococcus. The enterococcus effluent limitation is based on Basin Plan Table 4-2A, which require these limitations for discharges to receiving waters with the water contact recreation beneficial use.

C. Water Quality-Based Effluent Limitations (WQBELs)

1. Scope and Authority

CWA section 301(b) and 40 C.F.R. section 122.44(d) require that permits include limitations more stringent than federal technology-based requirements where necessary to achieve applicable water quality standards. According to 40 C.F.R. section 122.44(d)(1)(i), permits must include effluent limitations for all pollutants that are or may be discharged at levels that have a reasonable potential to cause or contribute to an exceedance of a water quality standard, including numeric and narrative objectives within a standard. Where reasonable potential has been established for a pollutant, but there is no numeric criterion or objective, WQBELs must be established using (1) U.S. EPA criteria guidance under CWA section 304(a), supplemented where necessary by other relevant information; (2) an indicator parameter for the pollutant of concern; or (3) a calculated numeric water quality criterion, such as a proposed state criterion or policy interpreting a narrative criterion, supplemented with relevant information (40 C.F.R. § 122.44[d][1][vi]). The process for determining reasonable potential and calculating WQBELs is intended to achieve applicable water quality objectives and criteria, and protect designated uses of receiving waters as specified in the Basin Plan.

2. Beneficial Uses and Water Quality Criteria and Objectives

Fact Sheet section III.C.1, above, identifies the beneficial uses of Carquinez Strait and Mare Island Strait. Water quality criteria and objectives to protect these beneficial uses are described below.

- **a. Basin Plan Objectives.** The Basin Plan specifies numerous water quality objectives, such as numeric objectives for 10 priority pollutants and un-ionized ammonia, and narrative water objectives for toxicity and bioaccumulation. The un-ionized ammonia water quality objective is translated into total ammonia and the narrative water quality objectives for dioxin-TEQ and chronic toxicity are translated into numeric objectives as described below:
 - i. Ammonia. Basin Plan section 3.3.20 contains water quality objectives for un-ionized ammonia of 0.025 mg/L as an annual median and 0.16 mg/L as a maximum for Central San Francisco Bay and upstream waters. For this Order, these un-ionized ammonia objectives were translated to equivalent total ammonia criteria since (1) sampling and laboratory methods are unavailable to analyze for un-ionized ammonia, and (2) the fraction of total ammonia that exists in the toxic un-ionized form depends on the pH, salinity, and temperature of the receiving water. Based on receiving water data collected by the Regional Monitoring Program (RMP) at the Napa River sampling station (BD50), the un-ionized fraction of total ammonia was calculated as follows:

For salinity > 10 ppt: Fraction of NH₃ = $\frac{1}{1+10^{(pK-pH)}}$ where: $pK = 9.245 + 0.116(I) + 0.0324 (298 - T) + \frac{0.0415(P)}{(T)}$ I = Molal ionic strength of saltwater = $\frac{19.9273(S)}{(1,000 - 1.005109(S))}$ S = Salinity (parts per thousand) T = Temperature (Kelvin) P = Pressure (one atmosphere) For salinity < 1 ppt: pK = 0.09018 + 2729.92/Twhere: T = Temperature (Kelvin)

The median and 90th percentile un-ionized ammonia fractions were then used to express the daily maximum and annual average un-ionized objectives as chronic and acute total ammonia criteria. This approach is consistent with U.S. EPA guidance on translating dissolved metal water quality objectives to total recoverable metal water quality objectives (U.S. EPA, 1996, *The Metals Translator: Guidance for Calculating a Total Recoverable Limit form a Dissolved Criterion*, EPA Publication 823-B96-007). The resulting total ammonia chronic and acute water quality objectives are 1.7 mg/L and 4.9 mg/L as nitrogen.

ii. Dioxin-TEQ. The Basin Plan narrative water quality objective for bioaccumulative substances states, "Many pollutants can accumulate on particulates, in sediments, or bioaccumulate in fish and other aquatic organisms. Controllable water quality factors shall not cause a detrimental increase in concentrations of toxic substances found in bottom sediments or aquatic life. Effects on aquatic organisms, wildlife, and human health will be considered." Because it is the consensus of the scientific community that dioxins and furans associate with particulates, accumulate in sediments, and bioaccumulate in the fatty tissue of fish and other organisms, the Basin Plan's narrative bioaccumulation water quality objective applies to these pollutants. Elevated levels of dioxins and furans in San Francisco Bay fish tissue demonstrate that the narrative bioaccumulation water quality objective is not being met. U.S. EPA has therefore placed San Pablo Bay on its 303(d)-list of receiving waters where water quality objectives are not being met after imposition of applicable technology-based requirements.

When the CTR was promulgated, U.S. EPA stated its support of the regulation of dioxin and dioxin-like compounds through the use of toxicity equivalencies (TEQs). U.S. EPA stated, "For California waters, if the discharge of dioxin or dioxin-like

compounds has reasonable potential to cause or contribute to a violation of a narrative criterion, numeric water quality-based effluent limits for dioxin or dioxin-like compounds should be included in NPDES permits and should be expressed using a TEQ scheme" (Fed. Reg. Vol. 65, No. 97, pages 31695-31696, May 18, 2000). This Order uses a TEQ scheme based on a set of toxicity equivalency factors (TEFs) the World Health Organization developed in 1998, and a set of bioaccumulation equivalency factors (BEFs) U.S. EPA developed for the Great Lakes region (40 C.F.R. § 132, Appendix F) to convert the concentration of any congener of dioxin or furan into an equivalent concentration of 2,3,7,8-tetrachlorinated dibenzo-p-dioxin (2,3,7,8-TCDD). Although the 1998 World Health Organization scheme includes TEFs for dioxin-like PCBs, they are not included in this Order's TEQ scheme. The CTR has established a specific water quality criterion for PCBs, and dioxin-like PCBs are included in the analysis of total PCBs.

The CTR establishes a numeric water quality objective for 2,3,7,8-TCDD of $1.4 \times 10^{-8} \,\mu$ g/L for the protection of human health when aquatic organisms are consumed. The CTR criterion is used as a criterion for dioxin-TEQ because dioxin-TEQ represents a toxicity weighted concentration equivalent to 2,3,7,8-TCDD, thus translating the narrative bioaccumulation objective into a numeric criterion.

iii. Chronic Toxicity. The narrative toxicity objective (Basin Plan § 3.3.18) states, "All waters shall be maintained free of toxic substances in concentrations that are lethal to or that produce other detrimental responses in aquatic organisms." It further states, "There shall be no chronic toxicity in ambient waters. Chronic toxicity is a detrimental biological effect on growth rate, reproduction, fertilization success, larval development, population abundance, community composition, or any other relevant measure of the health of an organism, population, or community."

For purposes of this Order, the narrative chronic toxicity water quality objective is translated into a numeric criterion of 1.0 TUc. Toxic units are an indicator of the pollutant of concern (i.e., toxicity). At 1.0 TUc, there is no observable detrimental effect when an indicator organism is exposed to 100 percent effluent; therefore, 1.0 TUc is a direct translation of the narrative objective into a number. Moreover, in *Technical Support Document for Water Quality-based Toxics Control* (Technical Support Document or TSD) (EPA/505/2-90-001 § 3.3.3, "Step 3: Decision Criteria for Permit Limit Development," page 60), U.S. EPA recommends that 1.0 TUc be used as a criterion continuous concentration, which generally implies a four-day average (TSD, Appendix D, page D-2).

b. CTR Criteria. The CTR specifies numeric aquatic life and human health criteria for numerous priority pollutants. These criteria apply to inland surface waters and enclosed bays and estuaries. Some human health criteria are for consumption of "water and organisms" and others are for consumption of "organisms only." The criteria applicable to "organisms only" apply to the receiving waters of this discharge because total dissolved solids levels exceed 3,000 mg/L and thereby meet an exception to State Water Board Resolution No. 88-63.

- c. NTR Criteria. The NTR establishes numeric aquatic life and human health criteria for a number of toxic pollutants for San Francisco Bay waters upstream to and including Suisun Bay and the Sacramento-San Joaquin Delta. This includes the receiving water for this Discharger.
- d. Sediment Quality Objectives. The Water Quality Control Plan for Enclosed Bays and Estuaries Part 1, Sediment Quality contains a narrative water quality objective:
 "Pollutants in sediments shall not be present in quantities that, alone or in combination, are toxic to benthic communities in bays and estuaries of California." This objective is to be implemented by integrating three lines of evidence: sediment toxicity, benthic community condition, and sediment chemistry. The policy requires that if the Regional Water Board determines that a discharge has reasonable potential to cause or contribute to an exceedance of this objective, it is to impose the objective as a receiving water limit.
- e. Receiving Water Salinity. Basin Plan section 4.6.2 (like the CTR and NTR) states that the salinity characteristics (i.e., freshwater vs. saltwater) of the receiving water are to be considered in determining the applicable water quality objectives. Freshwater criteria apply to discharges to waters with salinities equal to or less than one part per thousand (ppt) at least 95 percent of the time. Saltwater criteria apply to discharges to waters with salinities equal to or greater than 10 ppt at least 95 percent of the time in a normal water year. For discharges to water with salinities in between these two categories, or tidally-influenced freshwaters that support estuarine beneficial uses, the water quality objectives are the lower of the salt or freshwater criteria (the latter calculated based on ambient hardness) for each substance.

Salinity data generated through the RMP at the Napa River sampling station (BD50) between 1993 and 2001 indicate that the salinity was less than 1 ppt in 19 percent of the samples and greater than 10 ppt in 44 percent of the samples. Carquinez Strait and Mare Island Strait are therefore estuarine in the vicinity of the discharge, and the reasonable potential analysis and effluent limitations in this Order are based on the more stringent of the fresh and saltwater objectives.

- **f. Receiving Water Hardness**. The Discharger sampled receiving water near Discharge Point Nos. 001 and 002 from March 2003 through November 2005. The minimum hardness observed during this period was 470 mg/L as calcium carbonate (CaCO₃). These findings are consistent with hardness values collected by the RMP at the Napa River sampling station (BD50) from April 1999 through August 2001. To calculate water quality objectives for hardness dependent metals, a hardness of 400 mg/L as CaCO₃ was used, as this is the maximum hardness the CTR recommends.
- **g.** Site-Specific Metals Translators. Effluent limitations for metals must be expressed as total recoverable metal (40 C.F.R. § 122.45[c]). Since the water quality objectives for metals are typically expressed as dissolved metal, translators must be used to convert metals concentrations from dissolved to total recoverable and vice versa. The CTR contains default translators; however, site-specific conditions, such as water temperature, pH, total suspended solids, and organic carbon may affect the form of metal (dissolved, non-filterable, or otherwise) present and therefore available to cause toxicity. In general, dissolved metals are more available and more toxic to aquatic life than other forms.

Site-specific translators can account for site-specific conditions, thereby preventing overly stringent water quality objectives.

CTR default translators were used for all metals other than copper and nickel. Basin Plan Table 7.2.1-2 sets forth site-specific copper translators. The Clean Estuary Partnership's *North of Dumbarton Bridge Copper and Nickel Development and Selection of Final Translators* (March 2005) contains site-specific nickel translators. These translators are listed in the table below:

	Site Specific Translators		
Parameter	Acute	Chronic	
Copper	0.66	0.38	
Nickel	0.57	0.27	

Table F-7. Site-Specific Translators

3. Need for Water Quality-Based Effluent Limitations (Reasonable Potential Analysis)

Assessing whether a pollutant has reasonable potential to exceed a water quality objective is the fundamental step in determining whether a WQBEL is required.

a. Available Information. The reasonable potential analysis for this Order is based on effluent monitoring data the Discharger collected from April 2012 through October 2016, supplemented with RMP data collected at the Yerba Buena Island monitoring station (BC10) from 1993 through 2015, RMP data collected at the Napa River monitoring station (BD50) from 1993 through 2001, and Bay Area Clean Water Agencies (BACWA) data from *San Francisco Bay Ambient Water Monitoring Interim Report* (2003) and *Ambient Water Monitoring: Final CTR Sampling Update* (2004).

SIP section 1.4.3 requires background water quality data to be representative of the ambient receiving water that will mix with the discharge. For most pollutants, far-field monitoring station BC10, relative to other RMP stations, best fits SIP guidance for establishing background conditions at Discharge Point Nos. 001 and 002. For ammonia, nearby monitoring station BD50, relative to other RMP stations, best fits SIP guidance because the ammonia WQBELs are based on actual dilution at the edge of the initial mixing zone and data from monitoring station BD50 best represents water quality at the edge of the initial mixing zone.

In some cases, reasonable potential cannot be determined because effluent data are limited or ambient background concentrations are unavailable. Provision VI.C.2 of this Order requires the Discharger to continue monitoring for such constituents in its effluent using analytical methods that provide the best feasible detection limitations. When additional data become available, further analysis will be conducted to determine whether numeric effluent limitations are necessary.

This Order does not contain WQBELs for constituents that do not demonstrate reasonable potential; however, Provision VI.C.2 of this Order still requires monitoring for such pollutants. If concentrations are found to have increased significantly, Provision VI.C.2 of this Order requires the Discharger to investigate the sources of the increases and implement remedial measures if the increases pose a threat to receiving water quality.

b. Priority Pollutants, Dioxin-TEQ, and Ammonia

- i. Methodology. SIP section 1.3 sets forth the methodology used for this Order for assessing whether a priority pollutant has reasonable potential to exceed a water quality objective. SIP section 1.3 applies to priority pollutants and is used here for dioxin-TEQ and ammonia as guidance. The analysis begins with identifying the maximum effluent concentration (MEC) observed for each pollutant based on available effluent concentration data and the ambient background concentration (B). SIP section 1.4.3 states that ambient background concentrations are either the maximum ambient concentration observed or, for water quality objectives intended to protect human health, the arithmetic mean of observed concentrations. There are three triggers in determining reasonable potential:
 - (a) **Trigger 1** is activated if the maximum effluent concentration is greater than or equal to the lowest applicable water quality objective (MEC \geq water quality objective).
 - (b) Trigger 2 is activated if the ambient background concentration observed in the receiving water is greater than the lowest applicable water quality objective (B > water quality objective) *and* the pollutant is detected in any effluent sample.
 - (c) **Trigger 3** is activated if a review of other information indicates that a WQBEL is needed to protect beneficial uses.
- **ii. Analysis.** The maximum effluent concentrations, most stringent applicable water quality criteria and objectives, and ambient background concentrations used in the analysis are presented in the following table, along with the reasonable potential analysis results (yes, no, or unknown) for each pollutant. Reasonable potential was not determined for all pollutants because there are not water quality objectives for all pollutants, and monitoring data are unavailable for others. The pollutants that exhibit reasonable potential are copper, cyanide, dioxin-TEQ, and ammonia.

CTR No.	Pollutants	C or Governing Criterion or Objective (µg/L)	MEC or Minimum DL (μg/L) [1][2]	B or Minimum DL (μg/L) ^{[1][2]}	RPA Result ^[3]
1	Antimony	4,300	0.57	1.8	No
2	Arsenic	36	1.5	2.8	No
3	Beryllium	No Criteria	< 0.060	0.22	U
4	Cadmium	3.37	0.070	0.13	No
5a	Chromium (III)	644	2.9	4.4	No
5b	Chromium (VI)	11	2.9	4.4	No
6	Copper	14	12	2.5	Yes ^[4]
7	Lead	8.5	0.61	0.80	No
8	Mercury (303d listed)				[5]
9	Nickel	30	4.0	3.7	No
10	Selenium				[5]

Table F-8. Priority Pollutant Reasonable Potential Analysis

CTR No.	Pollutants	C or Governing Criterion or Objective (µg/L)	MEC or Minimum DL (μg/L) [1][2]	B or Minimum DL (μg/L) ^{[1][2]}	RPA Result ^[3]
11	Silver	2.2	0.070	0.052	No
12	Thallium	6.3	< 0.050	0.21	No
13	Zinc	86	29	5.1	No
14	Cyanide	2.9	3.2	<0.40	Yes ^[4]
15	Asbestos	No Criteria	Unavailable	Unavailable	U
16	2,3,7,8-TCDD	1.4E-08	<1.4E-07	2.7E-08	U
	Dioxin TEQ (303 d listed)	1.4E-08	3.7E-08	5.3E-08	Yes
17	Acrolein	780	<1.7	<0.50	No
18	Acrylonitrile	0.66	< 0.69	0.030	No
19	Benzene	71	< 0.18	< 0.050	No
20	Bromoform	360	< 0.15	<0.50	No
21	Carbon Tetrachloride	4.4	< 0.16	0.060	No
22	Chlorobenzene	21,000	< 0.18	<0.50	No
23	Chlorodibromomethane	34	< 0.17	< 0.050	No
24	Chloroethane	No Criteria	< 0.38	<0.50	U
25	2-Chloroethylvinyl ether	No Criteria	< 0.28	< 0.50	U
26	Chloroform	No Criteria	1.8	<0.50	U
27	Dichlorobromomethane	46	0.30	< 0.050	No
28	1,1-Dichloroethane	No Criteria	< 0.19	< 0.050	U
29	1,2-Dichloroethane	99	< 0.18	0.040	No
30	1,1-Dichloroethylene	3.2	< 0.21	< 0.50	No
31	1,2-Dichloropropane	39	< 0.18	< 0.050	No
32	1,3-Dichloropropylene	1,700	< 0.16	< 0.50	No
33	Ethylbenzene	29,000	<0.26	< 0.50	No
34	Methyl Bromide	4,000	< 0.17	< 0.50	No
35	Methyl Chloride	No Criteria	<0.23	< 0.50	U
36	Methylene Chloride	1,600	<0.20	22	No
37	1,1,2,2-Tetrachloroethane	11	< 0.10	< 0.050	No
38	Tetrachloroethylene	8.9	0.40	< 0.050	No
39	Toluene	200,000	2.4	< 0.30	No
40	1,2-Trans-Dichloroethylene	140,000	< 0.22	< 0.50	No
41	1,1,1-Trichloroethane	No Criteria	<0.19	< 0.50	U
42	1,1,2-Trichloroethane	42	<0.16	< 0.050	No
43	Trichloroethylene	81	<0.20	<0.50	No
44	Vinyl Chloride	525	<0.25	<0.50	No
45	2-Chlorophenol	400	<0.70	<1.2	No
46	2,4-Dichlorophenol	790	<0.90	<1.3	No
47	2,4-Dimethylphenol	2,300	<0.80	<1.3	No
48	2-Methyl- 4,6-Dinitrophenol	765	<0.60	<1.2	No
49	2,4-Dinitrophenol	14,000	<0.83	<0.70	No
50	2-Nitrophenol	No Criteria	<0.80	<1.3	U
51	4-Nitrophenol	No Criteria	<0.50	<1.6	U
52	3-Methyl 4-Chlorophenol	No Criteria	<0.80	<1.1	U
53	Pentachlorophenol	7.9	< 0.60	<1.0	No

CTR No.	Pollutants	C or Governing Criterion or Objective (µg/L)	MEC or Minimum DL (µg/L)	B or Minimum DL (μg/L) ^{[1][2]}	RPA Result ^[3]
54	Phenol	4,600,000	< 0.50	<1.3	No
55	2,4,6-Trichlorophenol	6.5	< 0.97	<1.3	No
56	Acenaphthene	2,700	< 0.010	0.0019	No
57	Acenaphthylene	No Criteria	< 0.020	0.0013	U
58	Anthracene	110,000	< 0.010	0.00059	No
59	Benzidine	0.00054	<5.0	< 0.0015	No
60	Benzo(a)Anthracene	0.049	< 0.020	0.0053	No
61	Benzo(a)Pyrene	0.049	< 0.010	0.0033	No
62	Benzo(b)Fluoranthene	0.049	< 0.010	0.0046	No
63	Benzo(ghi)Perylene	No Criteria	< 0.020	0.0045	U
64	Benzo(k)Fluoranthene	0.049	< 0.010	0.0018	No
65	Bis(2-Chloroethoxy)Methane	No Criteria	< 0.90	< 0.30	U
66	Bis(2-Chloroethyl)Ether	1.4	< 0.70	< 0.00015	No
67	Bis(2-Chloroisopropyl)Ether	170,000	< 0.60	Unavailable	U
68	Bis(2-Ethylhexyl)Phthalate	5.9	5.0	< 0.70	No
69	4-Bromophenyl Phenyl Ether	No Criteria	< 0.70	< 0.23	U
70	Butylbenzyl Phthalate	5,200	< 0.70	0.0056	No
71	2-Chloronaphthalene	4,300	< 0.90	< 0.30	No
72	4-Chlorophenyl Phenyl Ether	No Criteria	< 0.90	< 0.30	U
73	Chrysene	0.049	< 0.010	0.0028	No
74	Dibenzo(a,h)Anthracene	0.049	< 0.020	0.00064	No
75	1,2-Dichlorobenzene	17,000	< 0.27	< 0.30	No
76	1,3-Dichlorobenzene	2,600	< 0.18	< 0.30	No
77	1,4-Dichlorobenzene	2,600	< 0.18	< 0.30	No
78	3,3 Dichlorobenzidine	0.077	<5.0	< 0.0010	No
79	Diethyl Phthalate	120,000	< 0.70	<0.21	No
80	Dimethyl Phthalate	2,900,000	< 0.90	<0.21	No
81	Di-n-Butyl Phthalate	12,000	< 0.60	0.016	No
82	2,4-Dinitrotoluene	9.1	< 0.70	< 0.27	No
83	2,6-Dinitrotoluene	No Criteria	< 0.80	<0.29	U
84	Di-n-Octyl Phthalate	No Criteria	< 0.50	<0.38	U
85	1,2-Diphenyhydrazine	0.54	< 0.70	0.0037	No
86	Fluoranthene	370	< 0.030	0.011	No
87	Fluorene	14,000	< 0.010	0.0021	No
88	Hexachlorobenzene	0.00077	< 0.70	0.000022	No
89	Hexachlorobutadiene	50	< 0.60	< 0.30	No
90	Hexachlorocyclopentadiene	17,000	< 0.70	< 0.30	No
91	Hexachloroethane	8.9	< 0.60	< 0.20	No
92	Indeno(1,2,3-cd)Pyrene	0.049	< 0.020	0.0040	No
93	Isophorone	600	< 0.93	< 0.30	No
94	Naphthalene	No Criteria	< 0.020	0.013	U
95	Nitrobenzene	1,900	< 0.90	< 0.25	No
96	N-Nitrosodimethylamine	8.1	< 0.50	< 0.30	No
97	N-Nitrosodi-n-Propylamine	1.4	< 0.80	< 0.0010	No

CTR No.	Pollutants	C or Governing Criterion or Objective (µg/L)	MEC or Minimum DL (μg/L) [1][2]	B or Minimum DL (μg/L) ^{[1][2]}	RPA Result ^[3]
98	N-Nitrosodiphenylamine	16	< 0.50	< 0.0010	No
99	Phenanthrene	No Criteria	< 0.010	0.0095	U
100	Pyrene	11,000	< 0.020	0.019	No
101	1,2,4-Trichlorobenzene	No Criteria	< 0.19	< 0.30	U
102	Aldrin	0.00014	< 0.0040	0.0000028	No
103	Alpha-BHC	0.013	< 0.0050	0.00050	No
104	Beta-BHC	0.046	< 0.0040	0.00041	No
105	Gamma-BHC	0.063	< 0.0040	0.00070	No
106	Delta-BHC	No Criteria	< 0.0040	0.000053	U
107	Chlordane	0.00059	< 0.0050	0.00018	No
108	4,4'-DDT	0.00059	< 0.0040	0.00017	No
109	4,4'-DDE	0.00059	< 0.0030	0.00069	No
110	4,4'-DDD	0.00084	< 0.0040	0.00031	No
111	Dieldrin	0.00014	< 0.0040	0.00020	No
112	Alpha-Endosulfan	0.0087	< 0.0040	0.000031	No
113	beta-Endosulfan	0.0087	< 0.0050	0.000069	No
114	Endosulfan Sulfate	240	< 0.0050	0.000082	No
115	Endrin	0.0023	< 0.0050	0.000040	No
116	Endrin Aldehyde	0.81	< 0.0050	Unavailable	U
117	Heptachlor	0.00021	< 0.0050	0.000019	No
118	Heptachlor Epoxide	0.00011	< 0.0040	0.000094	No
119-125	PCBs sum (303d listed)				[5]
126	Toxaphene	0.00020	< 0.020	Unavailable	U
	Ammonia, Total as N (mg/L)	1.7	36	0.19	Yes

Abbreviations:

MEC = maximum effluent concentration

B = background concentration

C =water quality criterion or objective

DL = detection level

Footnotes:

^[1] The maximum effluent concentration and ambient background concentration are the actual detected concentrations unless preceded by a "<" sign, in which case the value shown is the minimum detection level (DL).

- ^[2] The maximum effluent concentration or ambient background concentration is "Unavailable" when there are no monitoring data for the constituent.
- ^[3] RPA Result = Yes, if MEC \geq WQC, B > WQC and MEC is detected, or Trigger 3
 - = No, if MEC and B are < WQC or all effluent data are undetected
 - = Unknown (U), if no criteria have been promulgated or data are insufficient.

^[4] Basin Plan sections 7.2.1.2 and 4.7.2.2 require copper and cyanide WQBELS.

- ^[5] SIP section 1.3 excludes from its reasonable potential analysis procedure priority pollutants for which a TMDL has been developed. TMDLs have been developed for mercury, PCBs, and selenium in San Francisco Bay. Mercury and PCBs from wastewater discharges are regulated by NPDES Permit No. CA0038849, which implements the San Francisco Bay Mercury and PCBs TMDLs. Selenium from wastewater discharges are regulated by Resolution No. R2 2015-0048, which implements the North San Francisco Bay Selenium TMDL.
 - **c.** Acute Toxicity. Basin Plan section 3.3.18 states, "There shall be no acute toxicity in ambient waters." Basin Plan section 4.5.5.3.1 requires acute toxicity monitoring and effluent limitations.

d. Chronic Toxicity. The TSD allows mixing zones and dilution credits to be considered when conducting a reasonable potential analysis. Basin Plan section 4.5.5.3.2 allows chronic toxicity dilution credits "comparable to those allowed for numeric chemical-specific objectives." This Order uses a dilution ratio of 10:1 (D=9), the same as that used for most non-bioaccumulative pollutants (see Fact Sheet section IV.C.4.a.ii).

This reasonable potential analysis considers bioassay results of zeolite-filtered effluent samples collected from January 2016 through January 2017. The Discharger conducted quarterly chronic toxicity tests during the previous order term using the Red Abalone (*Haliotis rufescens*); in January 2016, the Discharger exceeded the previous order's 3-sample median chronic toxicity trigger and began a TIE. The TIE determined that the chronic toxicity was primarily caused by ammonia. After reviewing the Discharger's August 2, 2016, report, *Request to Approve Effluent Ammonia Removal for Chronic Toxicity Testing*, Regional Water Board staff conditionally approved zeolite filtration to remove ammonia interference prior to testing. The results of the zeolite-filtered effluent samples best represent the nature of the discharge without ammonia interference.

The maximum single-sample chronic toxicity result was 5.5 TU_c in April 2016. Applying a dilution factor of D=9 (see Fact Sheet section IV.C.4.a), the maximum projected chronic toxicity concentration in the receiving water is calculated to be 0.61 TUc, below the translated water quality objective of 1.0 TUc (see Fact Sheet section IV.C.2.a.iii). Thus, there is no reasonable potential for the discharge to cause or contribute to an exceedance of the water quality objective.

e. Sediment Quality. Pollutants in some receiving water sediments may be present in quantities that alone or in combination are toxic to benthic communities. Efforts are underway to identify stressors causing such conditions. However, to date there is no evidence directly linking compromised sediment conditions to the discharges subject to this Order; therefore, the Regional Water Board cannot draw a conclusion about reasonable potential for these discharges to cause or contribute to exceedances of the sediment quality objectives. Nevertheless, the Discharger continues to participate in the RMP, which monitors San Francisco Bay sediment and seeks to identify stressors responsible for degraded sediment quality. Thus far, the monitoring has provided only limited information about potential stressors and sediment transport. The Regional Water Board is exploring options for obtaining additional information that may inform future analyses.

4. WQBEL Calculations

WQBELs were developed for the pollutants determined to have reasonable potential to cause or contribute to exceedances of water quality objectives. The WQBELs are based on the procedure specified in SIP section 1.4, which is required for priority pollutants. SIP section 1.4 is used as guidance for dioxin-TEQ and ammonia.

a. Dilution Credits. SIP section 1.4.2 allows dilution credits under certain circumstances. The Carquinez Strait and Mare Island Strait outfalls (Discharge Point Nos. 001 and 002) were originally designed to achieve an initial dilution of at least 10:1. On March 22, 2011, the Discharger submitted a dilution study (*Mixing Zone Study Report, Vallejo* Sanitation and Flood Control District, Limnotech) that estimated initial dilutions of 41:1 (41 parts total effluent mixed with receiving water to 1 part effluent) within approximately 56 feet of the outfall for discharges to Carquinez Strait and 26:1 within approximately 14 feet of the outfall for discharges to Mare Island Strait. On July 18, 2014, the Discharger submitted a new dilution study (*Mixing Zone Study Report for Mare Island Strait Diffuser, Vallejo Sanitation and Flood Control District*, Limnotech) for the new Mare Island Strait diffuser that estimated an initial dilution of 26:1 within 40 feet of the end of the diffuser, assuming a discharge of 35 MGD. The estimated initial dilutions assume slack tide conditions (i.e., little or no current) and are based on high wet weather flows and therefore are likely conservative. The actual initial dilution is likely greater at the maximum permitted dry weather flow of 15.5 MGD.

i. Bioaccumulative Pollutants. For certain bioaccumulative pollutants, dilution credit is significantly restricted or denied. Specifically, these pollutants include chlordane, DDT, dieldrin, and dioxin and furan compounds, which appear on the CWA section 303(d) list for Carquinez Strait because, based on available data on the concentrations of these pollutants in aquatic organisms, sediment, and the water column, they impair Carquinez Strait beneficial uses. The following factors suggest insufficient assimilative capacity in Carquinez Strait for these pollutants.

Tissue samples taken from San Francisco Bay fish show the presence of these pollutants at concentrations greater than screening levels (Contaminant Concentrations in Fish from San Francisco Bay, May 1997). The results of a 1994 San Francisco Bay pilot study, presented in Contaminated Levels in Fish Tissue from San Francisco Bay (Regional Water Board, 1994) also show elevated levels of chemical contaminants in fish tissues. The Office of Environmental Health and Hazard Assessment completed a preliminary review of the data in the 1994 report and in December 1994 issued an interim consumption advisory covering certain fish species in San Francisco Bay due to the levels of some of these pollutants. The Office of Environmental Health and Hazard Assessment updated this advisory in a May 2011 report, Health Advisory and Safe Eating Guidelines for San Francisco Bay Fish and Shellfish, which still suggests insufficient assimilative capacity in San Francisco Bay for 303(d)-listed pollutants. Therefore, dilution credits are denied for bioaccumulative pollutants on the 303(d) list for which data are lacking on sources and significant uncertainty exists about how different sources contribute to bioaccumulation.

- **ii.** Non-Bioaccumulative Pollutants (except ammonia). For non-bioaccumulative pollutants (except ammonia), a conservative dilution credit of 10:1 (D=9) has been assigned. The 10:1 dilution credit is based, in part, on Basin Plan Prohibition 1 (Table 4-1), which prohibits discharges with less than 10:1 dilution. SIP section 1.4.2 allows for limiting the dilution credit. The dilution credit is limited for the following reasons:
 - (a) San Francisco Bay is a complex estuarine system with highly variable and seasonal upstream freshwater inflows and diurnal tidal saltwater inputs. SIP section 1.4.3 allows background conditions to be determined on a discharge-bydischarge or water body-by-water body basis. A water body-by-water body approach is taken here due to inherent uncertainties in characterizing ambient

background conditions in a complex estuarine system on a discharge-by-discharge basis.

- (b) Because of the complex hydrology of San Francisco Bay, there are uncertainties in accurately determining an appropriate mixing zone. The models used to predict dilution do not consider the three dimensional nature of San Francisco Bay currents resulting from the interaction of tidal flushes and seasonal fresh water outflows. Being heavier and colder than fresh water, ocean salt water enters San Francisco Bay on a twice-daily tidal cycle, generally beneath the warmer fresh water that flows seaward. When these waters mix and interact, complex circulation patterns occur due to the varying densities of the fresh and ocean waters. The complex patterns occur throughout San Francisco Bay, but are most prevalent in San Pablo Bay, Carquinez Strait, and Suisun Bay. The locations of this mixing and interaction change depending on the strength of each tide. Additionally, sediment loads from the Central Valley change on a long-term basis, affecting the depth of different parts of San Francisco Bay, resulting in alteration of flow patterns, mixing, and dilution at the outfall.
- iii. Ammonia. For ammonia, a conservative estimate of actual initial dilution was used to calculate the effluent limitations. This is justified because ammonia, a non-persistent pollutant, quickly disperses and degrades to a non-toxic state, and cumulative toxicity is unlikely. The 2014 dilution study found the dilution ratio at Discharge Point No. 002 to be 26:1 (D=25) at the peak flow rate of 35 MGD. Therefore, this Order establishes a 26:1 dilution ratio.
- **b.** Calculations. For those pollutants with reasonable potential, average monthly effluent limitations (AMELs) and maximum daily effluent limitations (MDELs) were calculated as shown in the table below:

POLLUTANTS	Cyanide	Copper	Dioxin-TEQ	Ammonia (Acute)	Ammonia (Chronic)
Units	μg/L	μg/L	μg/L	mg/L as N	mg/L as N
Basis and Criteria type	CTR HH	Basin Plan Site Specific Objective	CTR HH	Basin Plan Aquatic Life	Basin Plan Aquatic Life
Criteria -Acute				4.9	
Criteria -Chronic					1.7
Site Specific Objective Criteria -Acute	9.4	9.4			
Site Specific Objective Criteria -Chronic	2.9	6.0			
Water Effects Ratio (WER)	1	1	1	1	1
Lowest WQO	2.9	6.0	1.4E-08	4.9	1.7
Site Specific Translator - MDEL		0.66			
Site Specific Translator - AMEL		0.38			
Dilution Factor (D) (if applicable)	9	9	0	25	25
No. of samples per month	4	4	4	4	30
Aquatic life criteria analysis required? (Y/N)	Y	Y	N	Y	Y
HH criteria analysis required? (Y/N)	Y	N	Y	Ν	Ν

 Table F-9. WQBEL Calculations

POLLUTANTS	Cyanide	Copper	Dioxin-TEQ	Ammonia (Acute)	Ammonia (Chronic)
Applicable Acute WQO	9.4	14		4.9	
Applicable Chronic WQO	2.9	16			1.7
HH criteria	2.2E+05		1.4E-08		
Background (Maximum Conc for Aquatic Life calc)	0.40	2.5	5.3E-08	0.19	0.11
Background (Average Conc for Human Health calc)	0.40		2.0E-08		
Is the pollutant on the 303d list and/or bioaccumulative (Y/N)?	N	N	Y	Ν	N
ECA acute	90	119		123	
ECA chronic	25	135			41
ECA HH	2.2E+06		1.4E-08		
No. of data points <10 or at least 80% of data reported non detect? (Y/N)	N	N	Y	N	N
Avg of effluent data points	1.4	7.3	N/A	18	18
Std Dev of effluent data points	0.71	1.9	N/A	7.1	7.1
CV calculated	0.52	0.26		0.39	0.39
CV (Selected) - Final	0.52	0.26	0.60	0.39	0.39
ECA acute mult99	0.36	0.57		0.45	
ECA chronic mult99	0.57	0.75			0.95
LTA acute	33	68		55	
LTA chronic	14	101			40
minimum of LTAs	14	68		55	40
AMEL mult95	1.5	1.2	1.6	1.3	1.1
MDEL mult99	2.8	1.8	3.1	2.2	2.2
AMEL (aq life)	21	84		74	44
MDEL (aq life)	40	119		123	89
MDEL/AMEL Multiplier	1.9	1.4	2.0	1.7	2.0
AMEL (human hlth)	2.2.E+06		1.4.E-08		
MDEL (human hlth)	4.1.E+06		2.8.E-08		
minimum of AMEL for Aq. life vs HH	21	84	1.4E-08	74	44
minimum of MDEL for Aq. Life vs HH	40	119	2.8E-08	123	89
			00		
Previous order limit - AMEL	19	89	1.4.E-08	44	44
Previous order limit - MDEL	40	119	2.8.E-08	86	86
Final limit - AMEL	19	84	1.4E-08	44	44
Final limit - MDEL	40	120	2.8E-08	86	86

c. Acute Toxicity. This Order's acute toxicity effluent limitations are based on Basin Plan Table 4-3. Based on Basin Plan section 3.3.20, if the Discharger can demonstrate that ammonia causes acute toxicity in excess of this Order's acute toxicity limitations, and that the ammonia in the discharge complies with this Order's total ammonia effluent limitations, then such toxicity does not constitute a violation of the this Order's acute toxicity effluent limitations.

D. Discharge Requirement Considerations

- **1.** Anti-backsliding. This Order complies with the anti-backsliding provisions of CWA sections 402(o) and 303(d)(4), and 40 C.F.R. section 122.44(l) because this Order's effluent limitations are at least as stringent as those in the previous order.
- 2. Antidegradation. This Order complies with the antidegradation provisions of 40 C.F.R. section 131.12 and State Water Board Resolution No. 68-16. It continues the status quo with respect to the level of discharge authorized in the previous order (i.e., authorizes the same flow and imposes limits that are at least as stringent as those in the previous order), which was adopted in accordance with the antidegradation policies and thus serves as the baseline by which to measure whether degradation will occur.

Prior to being allowed to use Discharge Point No. 002 year round, the Discharger submitted an antidegradation analysis (*Antidegradation Analysis – Use of Mare Island Strait Outfall under Year-Round Conditions*, RMC Water and Environment, December 31, 2012) that analyzed the existing applicable water quality standards for the receiving waters; ambient conditions in the receiving waters in comparison to applicable water quality standards; incremental changes in constituent loadings resulting from the proposed change in discharge; and compared the proposed increase in loadings relative to other sources. The Regional Water Board found the Discharger's antidegradation analysis consistent with State Water Resources Control Board Administrative Procedures Update 90-004 (*Antidegradation Policy Implementation for NPDES Permitting*, July 1990), and, based on that analysis, found yearround use of Discharge Point No. 002 consistent with State and federal antidegradation policy.

3. Stringency of Requirements for Individual Pollutants. This Order contains both technology-based and WQBELs for individual pollutants. The technology-based requirements implement minimum, applicable federal technology-based requirements. In addition, this Order contains more stringent effluent limitations as necessary to meet water quality standards. Collectively, this Order's restrictions on individual pollutants are no more stringent than required to implement CWA requirements.

This Order's WQBELs have been derived to implement water quality objectives that protect beneficial uses. The beneficial uses and water quality objectives have been approved pursuant to federal law and are the applicable federal water quality standards. To the extent that WQBELs were derived from the CTR, the CTR is the applicable standard pursuant to 40 C.F.R. section 131.38. The procedures for calculating these WQBELs are based on the CTR, as implemented in accordance with the SIP, which U.S. EPA approved on May 18, 2000. U.S. EPA approved most Basin Plan beneficial uses and water quality objectives prior to May 30, 2000. Beneficial uses and water quality objectives submitted to U.S. EPA prior to

May 30, 2000, but not approved by U.S. EPA before that date, are nonetheless "applicable water quality standards for purposes of the CWA" pursuant to 40 C.F.R. section 131.21(c)(1). U.S. EPA approved the remaining beneficial uses and water quality objectives so they are applicable water quality standards pursuant to 40 C.F.R. section 131.21(c)(2).

V. RATIONALE FOR RECEIVING WATER LIMITATIONS

The receiving water limitations in sections V.A and V.B of this Order are based on Basin Plan narrative and numeric water quality objectives. The receiving water limitation in section V.C of this Order requires compliance with federal and State water quality standards in accordance with the CWA and regulations adopted thereunder.

VI. RATIONALE FOR PROVISIONS

A. Standard Provisions

Attachment D contains standard provisions that apply to all NPDES permits in accordance with 40 C.F.R. section 122.41 and additional conditions applicable to specific categories of permits in accordance with 40 C.F.R. section 122.42. The Discharger must comply with these provisions. The conditions set forth in 40 C.F.R. sections 122.41(a)(1) and (b) through (n) apply to all state-issued NPDES permits and must be incorporated into permits either expressly or by reference.

In accordance with 40 C.F.R. section 123.25(a)(12), states may omit or modify conditions to impose more stringent requirements. Attachment G contains standard provisions that supplement the federal standard provisions in Attachment D. This Order omits the federal conditions that address enforcement authority specified in 40 C.F.R. sections 122.41(j)(5) and (k)(2) because the State's enforcement authority under the Water Code is more stringent. In lieu of these conditions, this Order incorporates Water Code section 13387(e) by reference.

B. Monitoring and Reporting

CWA section 308 and 40 C.F.R. sections 122.41(h), 122.41(j)-(l), 122.44(i), and 122.48 require that NPDES permits specify monitoring and reporting requirements. Water Code sections 13267 and 13383 also authorize the Regional Water Board to establish monitoring, inspection, entry, reporting, and recordkeeping requirements. The MRP establishes monitoring, reporting, and recordkeeping requirements that implement federal and State requirements. For more background regarding these requirements, see Fact Sheet section VII. Regional Water Board Order No. R2-2016-0008 allows the Discharger to opt into certain alternative monitoring requirements.

C. Special Provisions

1. Reopener Provisions

These provisions are based on 40 C.F.R. sections 122.62 and 122.63 and allow modification of this Order and its effluent limitations as necessary in response to updated water quality objectives, regulations, or other new and relevant information that may become available in the future, and other circumstances as allowed by law.

2. Effluent Characterization Study and Report

This Order does not include effluent limitations for priority pollutants that do not demonstrate reasonable potential, but this provision requires the Discharger to continue monitoring for these pollutants as described in the MRP and Attachment G. Monitoring data are necessary to verify that the "no" and "unknown" reasonable potential analysis conclusions of this Order remain valid. This requirement is authorized pursuant to Water Code section 13267, and is necessary to inform the next permit reissuance and to ensure that the Discharger takes timely steps in response to any unanticipated change in effluent quality during the term of this Order.

3. Pollutant Minimization Program

This provision is based on Basin Plan section 4.13.2 and SIP section 2.4.5.

4. Special Provisions for Publicly-Owned Treatment Works (POTWs)

- **a. Pretreatment Program**. This provision is based on 40 C.F.R. part 403. The Discharger implements a pretreatment program due to the nature and volume of industrial influent to the treatment plant. This provision lists the Discharger's responsibilities regarding its pretreatment program and requires compliance with the provisions in Attachment H, "Pretreatment Requirements."
- **b. Sludge and Biosolids Management.** This provision is based on Basin Plan section 4.17. "Sludge" refers to the solid, semisolid, and liquid residue removed during primary, secondary, and advanced wastewater treatment processes. "Biosolids" refers to sludge that has been treated and may be beneficially reused.
- c. Collection System Management. The Discharger's collection system is part of the Facility regulated through this Order. This provision requires compliance with State Water Board Order No. 2006-0003-DWQ, Statewide General Waste Discharge Requirements for Sanitary Sewer Systems, as amended by State Water Board Order No. WQ 2013-0058-EXEC and any subsequent order updating these requirements. These State Water Board WDRs require public agencies that own or operate sanitary sewer systems with one or more miles of sewer lines to enroll for coverage and comply with requirements to develop sanitary sewer management plans and report sanitary sewer overflows, among other provisions and prohibitions. The State Water Board WDRs contain requirements for operation and maintenance of collection systems and for reporting and mitigating sanitary sewer overflows that are more extensive and, therefore, more stringent than the standard provisions in Attachments D and G. Compliance with the State Water Board WDRs will satisfy the corresponding requirements in Attachments D and G.

5. Other Special Provisions

a. Specific Tasks to Reduce Blending. This provision is based on 40 C.F.R. section 122.41(m) and U.S. EPA's proposed peak wet weather policy (*National Pollutant Discharge Elimination System Permit Requirements for Peak Wet Weather Discharges from Publicly Owned Treatment Works Treatment Plants Serving Separate Sanitary*

Sewer Collection Systems, Fed. Reg. Vol. 70, No. 245, pages 76013-76018, December 22, 2005). It relates to peak wet weather flow bypasses around secondary treatment units. These provisions require the Discharger to implement specific tasks to minimize wet weather diversions and reduce the occurrence of blending based on the Discharger's No Feasible Alternatives Analysis, dated September 14, 2016. This Order requires the Discharger to submit a new No Feasible Alternatives Analysis with its Report of Waste Discharge if it desires to continue blending and seeks Regional Water Board approval. The analysis must address the criteria for approval as set forth in 40 C.F.R. section 122.41(m)(4)(i)(A)-(C). The Regional Water Board will use the No Feasible Alternatives Analysis to determine whether all feasible alternatives to blending bypasses have been or will be implemented. If so, the Regional Water Board may approve the anticipated bypasses pursuant to 40 C.F.R. section 122.41(m)(4)(i).

- b. Copper Action Plan. This provision is based on Basin Plan section 7.2.1.2 and is necessary to ensure that use of copper site-specific objectives is consistent with antidegradation policies. This provision requires the Discharger to implement source control and pollution prevention for identified copper sources. The Discharger submitted an inventory of potential copper sources on May 14, 2009. This Order requires the Discharger to implement source control and pollution prevention for identified sources. Additional actions may be necessary depending on the three-year rolling mean copper concentration in San Pablo Bay. Data the San Francisco Estuary Institute compiled for 2011-2015 indicate no degradation of San Francisco Bay water quality with respect to copper (http://www.sfei.org/pages/copper-site-specific-objective-3-year-rolling-averages-0).
- c. Cyanide Action Plan. This provision is based on Basin Plan section 4.7.2.2 and is necessary to ensure that use of cyanide site-specific objectives is consistent with antidegradation policies. The threshold of 7.8 μ g/L for influent cyanide concentrations indicating a "significant cyanide discharge" in the Discharger's service area is twice the maximum cyanide concentration of 3.9 μ g/L found in the treatment plant influent during the previous order term. Because the Discharger has observed no influent cyanide concentrations greater than 3.9 μ g/L, influent concentrations twice this level could indicate a significant cyanide source.
- **d.** Anaerobically-Digestible Material. Standard Operating Procedures are required for dischargers that accept hauled waste food, fats, oil, and grease for injection into anaerobic digesters. The development and implementation of Standard Operating Procedures for management of these materials is intended to allow the California Department of Resources Recycling and Recovery to exempt operations from separate and redundant permitting programs. If the Discharger does not accept fats, oil, and grease for resource recovery purposes, it is not required to develop and implement Standard Operating Procedures.

Some POTWs choose to accept organic material, such as waste food, fats, oils, and grease, into their anaerobic digesters to increase production of methane and other biogases for energy production and to prevent such materials from being discharged into the collection system and potentially causing sanitary sewer overflows. The California Department of Resources Recycling and Recovery has proposed to exclude POTWs from

Process Facility/Transfer Station permit requirements when the same activities are regulated under WDRs or NPDES permits. The proposed exclusion is restricted to anaerobically-digestible materials that have been prescreened, slurried, processed, and conveyed in a closed system for co-digestion with regular sewage sludge. The exclusion assumes that the facility has developed Standard Operating Procedures for proper handling, processing, tracking, and management.

VII. RATIONALE FOR MONITORING AND REPORTING PROGRAM (MRP)

Attachment E contains the MRP for this Order. It specifies sampling stations, pollutants to be monitored (including all parameters for which effluent limitations are specified), monitoring frequencies, and reporting requirements. The following provides the rationale for these requirements:

A. MRP Requirements Rationale

- 1. Influent Monitoring. Influent monitoring at Monitoring Location INF-001 is necessary to understand Facility operations. Influent CBOD₅ and TSS monitoring is necessary to evaluate compliance with this Order's 85 percent removal requirements. Basin Plan section 4.7.2.2 requires cyanide monitoring because this Order is based on site-specific cyanide water quality objectives.
- 2. Effluent Monitoring. Effluent monitoring at Monitoring Locations EFF-001 and EFF-002 is necessary to evaluate compliance with this Order's effluent limitations, conduct future reasonable potential analyses, and evaluate compliance with Prohibition III.D, which prohibits average dry weather influent flow greater than 15.5 MGD. Effluent monitoring at Monitoring Location EFF-001b is necessary to evaluate compliance during wet weather blending events and to differentiate these data from those collected when no bypass is taking place.

Historical data indicates dissolved oxygen levels at Discharge Point Nos. 001 and 002 are consistently in compliance with Receiving Water Limitation V.B.1. Therefore, this Order does not retain dissolved oxygen monitoring requirements from the previous Order.

- **3.** Toxicity Testing. Acute and chronic toxicity tests are necessary to evaluate compliance with the acute toxicity effluent limitations and to conduct future reasonable potential analyses. Chronic toxicity tests are also necessary to evaluate whether chronic toxicity triggers the need for a chronic Toxicity Reduction Evaluation. Consistent with Basin Plan section 4.5.5.3.4, the Discharger must conduct a chronic toxicity screening phase study, as described in MRP Appendix E-1, prior to permit reissuance. The Discharger's 2010 chronic toxicity screening phase study (*Vallejo Sanitation and Flood Control District Wastewater Treatment Facility Effluent Chronic Toxicity Screening Study*, AQUA-Science) found that of the species screened only abalone (*Haliotis rufescens*) was sensitive to the Discharger's effluent. Bioassays using abalone continue to detect low levels of chronic toxicity in the Discharger's effluent after it has been filtered with zeolite, showing that abalone remains sensitive to this discharge.
- **4. Receiving Water Monitoring.** The Discharger is required to continue participating in the RMP, which involves collecting data on pollutants and toxicity in San Francisco Bay water,

sediment, and biota. This monitoring is necessary to characterize the receiving water and the effects of the discharges this Order authorizes.

5. Pretreatment and Biosolids, and Land Monitoring Requirements

a. Pretreatment and Biosolids Monitoring. The pretreatment and biosolids monitoring requirements for influent, effluent, and biosolids are necessary to evaluate compliance with the Discharger's pretreatment program. Biosolids monitoring is also required pursuant to 40 C.F.R. part 503.

Composites made up of discrete grabs for these parameters are necessary because of the potential loss of the constituents during automatic compositing. Hexavalent chromium is chemically unstable. It, cyanide, and BNAs are also somewhat volatile.

- **b.** Land Observations. Observations of odor and weather conditions at the periphery of the Discharger's facility are necessary to ensure the treatment plant is being properly operated and maintained. This monitoring is required by the Regional Standard Provisions, Attachment G, section III.C.5.
- 6. Other Monitoring Requirements. Pursuant to CWA section 308, U.S. EPA requires dischargers to participate in a Discharge Monitoring Report-Quality Assurance (DMR-QA) Study Program. The program annually evaluates the analytical abilities of laboratories that perform or support NPDES permit-required monitoring. The program applies to discharger laboratories and contract laboratories. There are two options to comply: (1) dischargers can obtain and analyze DMR-QA samples, or (2) pursuant to a waiver U.S. EPA issued to the State Water Board, dischargers can submit results from the most recent Water Pollution Performance Evaluation Study. Dischargers must submit results annually to the State Water Board, which then forwards the results to U.S. EPA.
- **B.** Monitoring Requirements Summary. The table below summarizes routine monitoring requirements. This table is for informational purposes only. The actual requirements are specified in the MRP and elsewhere in this Order.

			tequii emento bui		
Parameter	Influent INF-001	Effluent EFF-001 and EFF-002 ^[1]	Effluent EFF-001b	Sludge and Biosolids	Receiving Water
Flow	Continuous/D	Continuous/D	1/Day		Support RMP
Volume of Partially-Treated Wastewater Discharged			1/Blending Event		
Blending Duration			1/Blending Event		
CBOD ₅	2/Week	2/Week	1/Year ^[2]		
TSS	2/Week	2/Week	1/Day		
Oil and Grease		1/Quarter			
pН		Continuous/D	1/ Year ^[2]		Support RMP

Table F-10. Monitoring Requirements Summary

Parameter	Influent INF-001	Effluent EFF-001 and EFF-002 ^[1]	Effluent EFF-001b	Sludge and Biosolids	Receiving Water
Chlorine, Total Residual		Continuous/D	Continuous/D		
Enterococcus		2/Week	1/Day		Support RMP
Acute Toxicity		1/Month			Support RMP
Chronic Toxicity		1/Quarter			Support RMP
Temperature		1/Month	1/Year ^[2]		Support RMP
Ammonia, Total		1/Month	1/Year ^[2]		Support RMP
Copper, Total Recoverable		1/Month	1/Year ^[2]		Support RMP
Cyanide, Total	1/Month	1/Month	1/Year ^[2]	Once	Support RMP
Dioxin-TEQ		2/Year			Support RMP
Remaining Priority Pollutants		1/Year			Support RMP
VOCs	2/Year	2/Year		Once	
BNAs	2/Year	2/Year		Once	
Hexavalent Chromium	1/Month	1/Month		Once	
Metals	1/Month	1/Month		Once	
Mercury	1/Month	1/Month		Once	

Sampling Frequencies:

Continuous/D = measured continuously, and recorded and reported daily

1/Day = once per day

1/Blending Event= once per blending event2/Week= twice per week

1/Month	= once per month
1/Quarter	= once per quarter
2/Year	= twice per year

1/Year = once per year

Footnotes:

^[1] When discharging from Discharge Point No. 001 only, all parameters shall be monitored at Monitoring Location EFF-001; when discharging from Discharge Point No. 002 only, all parameters shall be monitored at Monitoring Location EFF-002. When discharging from Discharge Point Nos. 001 and 002, flow, total residual chlorine, enterococcus bacteria, and pH shall be monitored at both Monitoring Locations EFF-001 and EFF-002; all other parameters shall be monitored at Monitoring Location EFF-001 or EFF-002.

^[2] If a TSS sample collected during a blending event exceeds 45 mg/L, the frequency is to be once per day.

VIII. PUBLIC PARTICIPATION

The Regional Water Board considered the issuance of WDRs that will serve as an NPDES permit for the Facility. As a step in the WDR adoption process, Regional Water Board staff developed tentative WDRs and encouraged public participation in the WDR adoption process.

A. Notification of Interested Parties. The Regional Water Board notified the Discharger and interested agencies and persons of its intent to prescribe WDRs for the discharge and provided an opportunity to submit written comments and recommendations. Notification was provided through the *Vallejo Times-Herald* in Vallejo. The public had access to the agenda and any changes in dates and locations through the Regional Water Board's website at http://www.waterboards.ca.gov/sanfranciscobay.

B. Written Comments. Interested persons were invited to submit written comments concerning the tentative WDRs as explained through the notification process. Comments were to be submitted either in person or by mail to the Executive Officer at the Regional Water Board at 1515 Clay Street, Suite 1400, Oakland, California 94612, to the attention of John Madigan.

For full staff response and Regional Water Board consideration, the written comments were due at the Regional Water Board office by 5:00 p.m. on August 21, 2017.

C. Public Hearing. The Regional Water Board held a public hearing on the tentative WDRs during its regular meeting at the following date and time, and at the following location:

Date:	September 13, 2017
Time:	9:00 a.m.
Location:	Elihu Harris State Office Building
	1515 Clay Street, 1 st Floor Auditorium
	Oakland, CA 94612

Contact: John Madigan, (510) 622-2405, John.Madigan@waterboards.ca.gov

Interested persons were invited to attend. At the public hearing, the Regional Water Board heard testimony pertinent to the discharge, WDRs, and permit. For accuracy of the record, important testimony was requested to be in writing.

Dates and venues change. The Regional Water Board web address is <u>http://www.waterboards.ca.gov/sanfranciscobay</u>, where one could access the current agenda for changes in dates and locations.

D. Reconsideration of Waste Discharge Requirements. Any aggrieved person may petition the State Water Board to review the Regional Water Board decision regarding the final WDRs. The State Water Board must receive the petition at the following address within 30 calendar days of the Regional Water Board action:

State Water Resources Control Board Office of Chief Counsel P.O. Box 100, 1001 I Street Sacramento, CA 95812-0100

For instructions on how to file a petition for review, see http://www.waterboards.ca.gov/public_notices/petitions/water_quality/wqpetition_instr.shtml.

- **E.** Information and Copying. The Report of Waste Discharge, related supporting documents, and comments received are on file and may be inspected at the address above at any time between 8:00 a.m. and 5:00 p.m. (except noon to 1:00 p.m.), Monday through Friday. Copying of documents may be arranged by calling (510) 622-2300.
- **F. Register of Interested Persons.** Any person interested in being placed on the mailing list for information regarding the WDRs and NPDES permit should contact the Regional Water Board, reference the Facility, and provide a name, address, and phone number.

G. Additional Information. Requests for additional information or questions regarding this Order should be directed to John Madigan, at (510) 622-2405 or John.Madigan@waterboards.ca.gov.

CALIFORNIA REGIONAL WATER QUALITY CONTROL BOARD SAN FRANCISCO BAY REGION

ATTACHMENT G REGIONAL STANDARD PROVISIONS, AND MONITORING AND REPORTING REQUIREMENTS (SUPPLEMENT TO ATTACHMENT D)

For

NPDES WASTEWATER DISCHARGE PERMITS

March 2010

Contents

I.	ST	ANDARD PROVISIONS - PERMIT COMPLIANCE	G-1
	Α.	Duty to Comply	G-1
	В.	Need to Halt or Reduce Activity Not a Defense	G-1
	C.	Duty to Mitigate	G-1
		1. Contingency Plan	
		2. Spill Prevention Plan	
	D.	Proper Operation & Maintenance	
		1. Operation and Maintenance (O&M) Manual	
		 Wastewater Facilities Status Report	
		3. Proper Supervision and Operation of Publicly Owned Treatment Works (POTWs)	
	E.	Property Rights	
	F.	Inspection and Entry	
	G.	Bypass	
		Upset	
	I.	Other	
	I. J.	Storm water	
	Ј.	1. Storm water Pollution Prevention Plan (SWPP Plan)	
		 Storm water Fonution Frevention Fran (SWFF Fran)	
		 Source identification	
	17	4. Annual Verification of SWPP Plan	
TT	K.	Biosolids Management	G-6
		ANDARD PROVISIONS – PERMIT ACTION	
III		ANDARD PROVISIONS – MONITORING	
	А.	Sampling and Analyses	
		1. Use of Certified Laboratories	
		2. Use of Appropriate Minimum Levels	
		3. Frequency of Monitoring	
	В.	Biosolids Monitoring	
		1. Biosolids Monitoring Frequency	
		2. Biosolids Pollutants to Monitor	
	C.	Standard Observations	
		1. Receiving Water Observations	
		2. Wastewater Effluent Observations	
		3. Beach and Shoreline Observations	G-11
		4. Land Retention or Disposal Area Observations	G-11
		5. Periphery of Waste Treatment and/or Disposal Facilities Observations	G-12
IV	. ST	ANDARD PROVISIONS – RECORDS	
	А.	Records to be Maintained	G-12
	В.	Records of monitoring information	G-12
		1. Analytical Information	G-12
		2. Flow Monitoring Data	G-12
		3. Wastewater Treatment Process Solids	
		4. Disinfection Process	
		5. Treatment Process Bypasses	
		 6. Treatment Facility Overflows 	
	С	Claims of Confidentiality	
v		ANDARD PROVISIONS – REPORTING	
А .	51	Duty to Provide Information G-14	

B.	Signatory and Certification Requirements	G-14
C.	Monitoring Reports	G-14
	1. Self Monitoring Reports	G-14
D.	Compliance Schedules	G-18
E.	Twenty-Four Hour Reporting	G-18
	1. Spill of Oil or Other Hazardous Material Reports	G-18
	2. Unauthorized Discharges from Municipal Wastewater Treatment Plants	G-19
F.	Planned Changes	G-22
G.	Anticipated Noncompliance	G-22
H.	Other Noncompliance	G-22
	Other Information	
VI. STANDARD PROVISION - ENFORCEMENT		G-22
VII. ADDITIONAL PROVISIONS - NOTIFICATION LEVELS		G-22
VIII. DEFINITIONS		G-22

CALIFORNIA REGIONAL WATER QUALITY CONTROL BOARD SAN FRANCISCO BAY REGION

REGIONAL STANDARD PROVISIONS, AND MONITORING AND REPORTING REQUIREMENTS (SUPPLEMENT TO ATTACHMENT D)

FOR

NPDES WASTEWATER DISCHARGE PERMITS

APPLICABILITY

This document applies to dischargers covered by a National Pollutant Discharge Elimination System (NPDES) permit. This document does not apply to Municipal Separate Storm Sewer System (MS4) NPDES permits.

The purpose of this document is to supplement the requirements of Attachment D, Standard Provisions. The requirements in this supplemental document are designed to ensure permit compliance through preventative planning, monitoring, recordkeeping, and reporting. In addition, this document requires proper characterization of issues as they arise, and timely and full responses to problems encountered. To provide clarity on which sections of Attachment D this document supplements, this document is arranged in the same format as Attachment D.

I. STANDARD PROVISIONS - PERMIT COMPLIANCE

- A. Duty to Comply Not Supplemented
- B. Need to Halt or Reduce Activity Not a Defense Not Supplemented
- C. Duty to Mitigate This supplements I.C. of Standard Provisions (Attachment D)
 - 1. Contingency Plan The Discharger shall maintain a Contingency Plan as originally required by Regional Water Board Resolution 74-10 and as prudent in accordance with current municipal facility emergency planning. The Contingency Plan shall describe procedures to ensure that existing facilities remain in, or are rapidly returned to, operation in the event of a process failure or emergency incident, such as employee strike, strike by suppliers of chemicals or maintenance services, power outage, vandalism, earthquake, or fire. The Discharger may combine the Contingency Plan and Spill Prevention Plan into one document. Discharge in violation of the permit where the Discharger has failed to develop and implement a Contingency Plan as described below will be the basis for considering the discharge a willful and negligent violation of the permit pursuant to California Water Code Section 13387. The Contingency Plan shall, at a minimum, contain the provisions of a. through g. below.
 - a. Provision of personnel for continued operation and maintenance of sewerage facilities during employee strikes or strikes against contractors providing services.

- b. Maintenance of adequate chemicals or other supplies and spare parts necessary for continued operations of sewerage facilities.
- c. Provisions of emergency standby power.
- d. Protection against vandalism.
- e. Expeditious action to repair failures of, or damage to, equipment and sewer lines.
- f. Report of spills and discharges of untreated or inadequately treated wastes, including measures taken to clean up the effects of such discharges.
- g. Programs for maintenance, replacement, and surveillance of physical condition of equipment, facilities, and sewer lines.
- 2. Spill Prevention Plan The Discharger shall maintain a Spill Prevention Plan to prevent accidental discharges and minimize the effects of such events. The Spill Prevention Plan shall:
 - a. Identify the possible sources of accidental discharge, untreated or partially treated waste bypass, and polluted drainage;
 - b. Evaluate the effectiveness of present facilities and procedures, and state when they became operational; and
 - **a.** Predict the effectiveness of the proposed facilities and procedures, and provide an implementation schedule containing interim and final dates when they will be constructed, implemented, or operational.

This Regional Water Board, after review of the Contingency and Spill Prevention Plans or their updated revisions, may establish conditions it deems necessary to control accidental discharges and to minimize the effects of such events. Such conditions may be incorporated as part of the permit upon notice to the Discharger.

D. Proper Operation & Maintenance – This supplements I.D of Standard Provisions (Attachment D)

- 1. Operation and Maintenance (O&M) Manual The Discharger shall maintain an O&M Manual to provide the plant and regulatory personnel with a source of information describing all equipment, recommended operational strategies, process control monitoring, and maintenance activities. To remain a useful and relevant document, the O&M Manual shall be kept updated to reflect significant changes in treatment facility equipment and operational practices. The O&M Manual shall be maintained in usable condition and be available for reference and use by all relevant personnel and Regional Water Board staff.
- 2. Wastewater Facilities Status Report The Discharger shall regularly review, revise, or update, as necessary, its Wastewater Facilities Status Report. This report shall document how the Discharger operates and maintains its wastewater collection, treatment, and disposal facilities to ensure that all facilities are adequately staffed, supervised, financed, operated, maintained, repaired, and upgraded as necessary to provide adequate and reliable transport, treatment, and disposal of all wastewater from both existing and planned future wastewater sources under the Discharger's service responsibilities.

- **3.** Proper Supervision and Operation of Publicly Owned Treatment Works (POTWs) POTWs shall be supervised and operated by persons possessing certificates of appropriate grade pursuant to Division 4, Chapter 14, Title 23 of the California Code of Regulations.
- E. Property Rights Not Supplemented
- F. Inspection and Entry Not Supplemented
- G. Bypass Not Supplemented

H. Upset – Not Supplemented

- I. Other This section is an addition to Standard Provisions (Attachment D)
 - 1. Neither the treatment nor the discharge of pollutants shall create pollution, contamination, or nuisance as defined by California Water Code Section 13050.
 - 2. Collection, treatment, storage, and disposal systems shall be operated in a manner that precludes public contact with wastewater, except in cases where excluding the public is infeasible, such as private property. If public contact with wastewater could reasonably occur on public property, warning signs shall be posted.
 - **3.** If the Discharger submits a timely and complete Report of Waste Discharge for permit reissuance, this permit continues in force and effect until a new permit is issued or the Regional Water Board rescinds the permit.
- J. Storm Water This section is an addition to Standard Provisions (Attachment D)

These provisions apply to facilities that do not direct all storm water flows from the facility to the wastewater treatment plant headworks.

1. Storm Water Pollution Prevention Plan (SWPP Plan)

The SWPP Plan shall be designed in accordance with good engineering practices and shall address the following objectives:

- a. To identify pollutant sources that may affect the quality of storm water discharges; and
- b. To identify, assign, and implement control measures and management practices to reduce pollutants in storm water discharges.

The SWPP Plan may be combined with the existing Spill Prevention Plan as required in accordance with Section C.2. The SWPP Plan shall be retained on-site and made available upon request of a representative of the Regional Water Board.

2. Source Identification

The SWPP Plan shall provide a description of potential sources that may be expected to add significant quantities of pollutants to storm water discharges, or may result in non-storm water discharges from the facility. The SWPP Plan shall include, at a minimum, the following items:

- a. A topographical map (or other acceptable map if a topographical map is unavailable), extending one-quarter mile beyond the property boundaries of the facility, showing the wastewater treatment facility process areas, surface water bodies (including springs and wells), and discharge point(s) where the facility's storm water discharges to a municipal storm drain system or other points of discharge to waters of the State. The requirements of this paragraph may be included in the site map required under the following paragraph if appropriate.
- b. A site map showing the following:
 - 1) Storm water conveyance, drainage, and discharge structures;
 - 2) An outline of the storm water drainage areas for each storm water discharge point;
 - 3) Paved areas and buildings;
 - 4) Areas of actual or potential pollutant contact with storm water or release to storm water, including but not limited to outdoor storage and process areas; material loading, unloading, and access areas; and waste treatment, storage, and disposal areas;
 - 5) Location of existing storm water structural control measures (i.e., berms, coverings, etc.);
 - 6) Surface water locations, including springs and wetlands; and
 - 7) Vehicle service areas.
- c. A narrative description of the following:
 - 1) Wastewater treatment process activity areas;
 - 2) Materials, equipment, and vehicle management practices employed to minimize contact of significant materials of concern with storm water discharges;
 - 3) Material storage, loading, unloading, and access areas;
 - 4) Existing structural and non-structural control measures (if any) to reduce pollutants in storm water discharges; and
 - 5) Methods of on-site storage and disposal of significant materials.
- d. A list of pollutants that have a reasonable potential to be present in storm water discharges in significant quantities.

3. Storm Water Management Controls

The SWPP Plan shall describe the storm water management controls appropriate for the facility and a time schedule for fully implementing such controls. The appropriateness and priorities of controls in the SWPP Plan shall reflect identified potential sources of pollutants. The description of storm water management controls to be implemented shall include, as appropriate:

a. Storm water pollution prevention personnel

Identify specific individuals (and job titles) that are responsible for developing, implementing, and reviewing the SWPP Plan.

b. Good housekeeping

Good housekeeping requires the maintenance of clean, orderly facility areas that discharge storm water. Material handling areas shall be inspected and cleaned to reduce the potential for pollutants to enter the storm drain conveyance system.

c. Spill prevention and response

Identify areas where significant materials can spill into or otherwise enter storm water conveyance systems and their accompanying drainage points. Specific material handling procedures, storage requirements, and cleanup equipment and procedures shall be identified, as appropriate. The necessary equipment to implement a cleanup shall be available, and personnel shall be trained in proper response, containment, and cleanup of spills. Internal reporting procedures for spills of significant materials shall be established.

d. Source control

Source controls include, for example, elimination or reduction of the use of toxic pollutants, covering of pollutant source areas, sweeping of paved areas, containment of potential pollutants, labeling of all storm drain inlets with "No Dumping" signs, isolation or separation of industrial and non-industrial pollutant sources so that runoff from these areas does not mix, etc.

e. Storm water management practices

Storm water management practices are practices other than those that control the sources of pollutants. Such practices include treatment or conveyance structures, such as drop inlets, channels, retention and detention basins, treatment vaults, infiltration galleries, filters, oil/water separators, etc. Based on assessment of the potential of various sources to contribute pollutants to storm water discharges in significant quantities, additional storm water management practices to remove pollutants from storm water discharges shall be implemented and design criteria shall be described.

f. Sediment and erosion control

Measures to minimize erosion around the storm water drainage and discharge points, such as riprap, revegetation, slope stabilization, etc., shall be described.

g. Employee training

Employee training programs shall inform all personnel responsible for implementing the SWPP Plan. Training shall address spill response, good housekeeping, and material management practices. New employee and refresher training schedules shall be identified.

h. Inspections

All inspections shall be done by trained personnel. Material handling areas shall be inspected for evidence of, or the potential for, pollutants entering storm water discharges. A tracking or follow up procedure shall be used to ensure appropriate response has been taken in response to an inspection. Inspections and maintenance activities shall be documented and recorded. Inspection records shall be retained for five years.

i. Records

A tracking and follow-up procedure shall be described to ensure that adequate response and corrective actions have been taken in response to inspections.

4. Annual Verification of SWPP Plan

An annual facility inspection shall be conducted to verify that all elements of the SWPP Plan are accurate and up-to-date. The results of this review shall be reported in the Annual Report to the Regional Water Board described in Section V.C.f.

K. Biosolids Management – This section is an addition to Standard Provisions (Attachment D)

Biosolids must meet the following requirements prior to land application. The Discharger must either demonstrate compliance or, if it sends the biosolids to another party for further treatment or distribution, must give the recipient the information necessary to ensure compliance.

- 1. Exceptional quality biosolids meet the pollutant concentration limits in Table III of 40 CFR Part 503.13, Class A pathogen limits, and one of the vector attraction reduction requirements in 503.33(b)(1)-(b)(8). Such biosolids do not have to be tracked further for compliance with general requirements (503.12) and management practices (503.14).
- 2. Biosolids used for agricultural land, forest, or reclamation shall meet the pollutant limits in Table I (ceiling concentrations) and Table II or Table III (cumulative loadings or pollutant concentration limits) of 503.13. They shall also meet the general requirements (503.12) and management practices (503.14) (if not exceptional quality biosolids) for Class A or Class B pathogen levels with associated access restrictions (503.32) and one of the 10 vector attraction reduction requirements in 503.33(b)(1)-(b)(10).
- 3. Biosolids used for lawn or home gardens must meet exceptional quality biosolids limits.
- **3.** Biosolids sold or given away in a bag or other container must meet the pollutant limits in either Table III or Table IV (pollutant concentration limits or annual pollutant loading rate limits) of 503.13. If Table IV is used, a label or information sheet must be attached to the biosolids packing that explains Table IV (see 503.14). The biosolids must also meet the Class A pathogen limits and one of the vector attraction reduction requirements in 503.33(b)(1)-(b)(8).

II. STANDARD PROVISIONS - PERMIT ACTION - Not Supplemented

III.STANDARD PROVISIONS – MONITORING

- A. Sampling and Analyses This section is a supplement to III.A and III.B of Standard Provisions (Attachment D)
 - 1. Use of Certified Laboratories

Water and waste analyses shall be performed by a laboratory certified for these analyses in accordance with California Water Code Section 13176.

2. Use of Appropriate Minimum Levels

Table C lists the suggested analytical methods for the 126 priority pollutants and other toxic pollutants that should be used, unless a particular method or minimum level (ML) is required in the MRP.

For priority pollutant monitoring, when there is more than one ML value for a given substance, the Discharger may select any one of the analytical methods cited in Table C for compliance determination, or any other method described in 40 CFR part 136 or approved by U.S. EPA (such as the 1600 series) if authorized by the Regional Water Board. However, the ML must be below the effluent limitation and water quality objective. If no ML value is below the effluent limitation and water quality objective, then the method must achieve an ML no greater than the lowest ML value indicated in Table C. All monitoring instruments and equipment shall be properly calibrated and maintained to ensure accuracy of measurements.

3. Frequency of Monitoring

The minimum schedule of sampling analysis is specified in the MRP portion of the permit.

- a. Timing of Sample Collection
 - 1) The Discharger shall collect samples of influent on varying days selected at random and shall not include any plant recirculation or other sidestream wastes, unless otherwise stipulated by the MRP.
 - 2) The Discharger shall collect samples of effluent on days coincident with influent sampling unless otherwise stipulated by the MRP or the Executive Officer. The Executive Officer may approve an alternative sampling plan if it is demonstrated to be representative of plant discharge flow and in compliance with all other permit requirements.
 - 3) The Discharger shall collect grab samples of effluent during periods of day-time maximum peak effluent flows (or peak flows through secondary treatment units for facilities that recycle effluent flows).
 - 4) Effluent sampling for conventional pollutants shall occur on at least one day of any multipleday bioassay test the MRP requires. During the course of the test, on at least one day, the Discharger shall collect and retain samples of the discharge. In the event a bioassay test does

not comply with permit limits, the Discharger shall analyze these retained samples for pollutants that could be toxic to aquatic life and for which it has effluent limits.

- i. The Discharger shall perform bioassay tests on final effluent samples; when chlorine is used for disinfection, bioassay tests shall be performed on effluent after chlorination-dechlorination; and
- ii. The Discharger shall analyze for total ammonia nitrogen and calculate the amount of un-ionized ammonia whenever test results fail to meet the percent survival specified in the permit.
- b. Conditions Triggering Accelerated Monitoring
 - 1) If the results from two consecutive samples of a constituent monitored in a 30-day period exceed the monthly average limit for any parameter (or if the required sampling frequency is once per month and the monthly sample exceeds the monthly average limit), the Discharger shall, within 24 hours after the results are received, increase its sampling frequency to daily until the results from the additional sampling show that the parameter is in compliance with the monthly average limit.
 - 2) If any maximum daily limit is exceeded, the Discharger shall increase its sampling frequency to daily within 24 hours after the results are received that indicate the exceedance of the maximum daily limit until two samples collected on consecutive days show compliance with the maximum daily limit.
 - 3) If final or intermediate results of an acute bioassay test indicate a violation or threatened violation (e.g., the percentage of surviving test organisms of any single acute bioassay test is less than 70 percent), the Discharger shall initiate a new test as soon as practical, and the Discharger shall investigate the cause of the mortalities and report its findings in the next self monitoring report (SMR).
 - 4) The Discharger shall calibrate chlorine residual analyzers against grab samples as frequently as necessary to maintain accurate control and reliable operation. If an effluent violation is detected, the Discharger shall collect grab samples at least every 30 minutes until compliance with the limit is achieved, unless the Discharger monitors chlorine residual continuously. In such cases, the Discharger shall continue to conduct continuous monitoring as required by its permit.
 - 5) When a bypass occurs (except one subject to provision III.A.3.b.6 below), the Discharger shall monitor flows and collect samples on a daily basis for all constituents at affected discharge points that have effluent limits for the duration of the bypass (including acute toxicity using static renewals), except chronic toxicity, unless otherwise stipulated by the MRP.
 - 6) Unless otherwise stipulated by the MRP, when a bypass approved pursuant to Attachment D, Standard Provisions, Sections I.G.2 or I.G.4, occurs, the Discharger shall monitor flows and, using appropriate procedures as specified in the MRP, collect and retain samples for affected discharge points on a daily basis for the duration of the bypass. The Discharger shall analyze for total suspended solids (TSS) using 24-hour composites (or more frequent increments) and for bacteria indicators with effluent limits using grab samples. If TSS exceeds 45 mg/L in any composite sample, the Discharger shall also analyze the retained samples for that discharge for all other constituents that have effluent limits, except oil and grease, mercury, dioxin-

TEQ, and acute and chronic toxicity. Additionally, at least once each year, the Discharger shall analyze the retained samples for one approved bypass discharge event for all other constituents that have effluent limits, except oil and grease, mercury, dioxin-TEQ, and acute and chronic toxicity. This monitoring shall be in addition to the minimum monitoring specified in the MRP.

c. Storm Water Monitoring

The requirements of this section only apply to facilities that are not covered by an NPDES permit for storm water discharges and where not all site storm drainage from process areas (i.e., areas of the treatment facility where chemicals or wastewater could come in contact with storm water) is directed to the headworks. For storm water not directed to the headworks during the wet season (October 1 to April 30), the Discharger shall:

- 1) Conduct visual observations of the storm water discharge locations during daylight hours at least once per month during a storm event that produces significant storm water discharge to observe the presence of floating and suspended materials, oil and grease, discoloration, turbidity, and odor, etc.
- 2) Measure (or estimate) the total volume of storm water discharge, collect grab samples of storm water discharge from at least two storm events that produce significant storm water discharge, and analyze the samples for oil and grease, pH, TSS, and specific conductance.

The grab samples shall be taken during the first 30 minutes of the discharge. If collection of the grab samples during the first 30 minutes is impracticable, grab samples may be taken during the first hour of the discharge, and the Discharger shall explain in the Annual Report why the grab sample(s) could not be taken in the first 30 minutes.

- 3) Testing for the presence of non-storm water discharges shall be conducted no less than twice during the dry season (May 1 to September 30) at all storm water discharge locations. Tests may include visual observations of flows, stains, sludges, odors, and other abnormal conditions; dye tests; TV line surveys; or analysis and validation of accurate piping schematics. Records shall be maintained describing the method used, date of testing, locations observed, and test results.
- 4) Samples shall be collected from all locations where storm water is discharged. Samples shall represent the quality and quantity of storm water discharged from the facility. If a facility discharges storm water at multiple locations, the Discharger may sample a reduced number of locations if it establishes and documents through the monitoring program that storm water discharges from different locations are substantially identical.
- 5) Records of all storm water monitoring information and copies of all reports required by the permit shall be retained for a period of at least three years from the date of sample, observation, or report.
- d. Receiving Water Monitoring

The requirements of this section only apply when the MRP requires receiving water sampling.

- 1) Receiving water samples shall be collected on days coincident with effluent sampling for conventional pollutants.
- 2) Receiving water samples shall be collected at each station on each sampling day during the period within one hour following low slack water. Where sampling during lower slack water is impractical, sampling shall be performed during higher slack water. Samples shall be collected within the discharge plume and down current of the discharge point so as to be representative, unless otherwise stipulated in the MRP.
- 3) Samples shall be collected within one foot of the surface of the receiving water, unless otherwise stipulated in the MRP.
- **B.** Biosolids Monitoring This section supplements III.B of Standard Provisions (Attachment D)

When biosolids are sent to a landfill, sent to a surface disposal site, or applied to land as a soil amendment, they must be monitored as follows:

1. Biosolids Monitoring Frequency

Biosolids disposal must be monitored at the following frequency:

<u>Metric tons biosolids/365 days</u> 0-290 290-1500 1500-15,000 Over 15,000 (Metric tons are on a dry weight basis) Frequency Once per year Quarterly Six times per year Once per month

2. Biosolids Pollutants to Monitor

Biosolids shall be monitored for the following constituents:

- Land Application: Arsenic, cadmium, copper, mercury, molybdenum, nickel, lead, selenium, and zinc
- Municipal Landfill: Paint filter test (pursuant to 40 CFR 258)
- Biosolids-only Landfill or Surface Disposal Site (if no liner and leachate system): arsenic, chromium, and nickel
- **C. Standard Observations** This section is an addition to III of Standard Provisions (Attachment D)
 - 1. Receiving Water Observations

The requirements of this section only apply when the MRP requires standard observations of the receiving water. Standard observations shall include the following:

- a. *Floating and suspended materials* (e.g., oil, grease, algae, and other macroscopic particulate matter): presence or absence, source, and size of affected area.
- b. *Discoloration and turbidity*: description of color, source, and size of affected area.
- c. Odor: presence or absence, characterization, source, distance of travel, and wind direction.
- d. *Beneficial water use*: presence of water-associated waterfowl or wildlife, fisherpeople, and other recreational activities in the vicinity of each sampling station.
- e. *Hydrographic condition*: time and height of corrected high and low tides (corrected to nearest National Oceanic and Atmospheric Administration location for the sampling date and time of sample collection).
- f. Weather conditions:
 - 1) Air temperature; and
 - 2) Total precipitation during the five days prior to observation.
- 2. Wastewater Effluent Observations

The requirements of this section only apply when the MRP requires wastewater effluent standard observations. Standard observations shall include the following:

- a. *Floating and suspended material of wastewater origin* (e.g., oil, grease, algae, and other macroscopic particulate matter): presence or absence.
- b. Odor: presence or absence, characterization, source, distance of travel, and wind direction.
- 3. Beach and Shoreline Observations

The requirements of this section only apply when the MRP requires beach and shoreline standard observations. Standard observations shall include the following:

- a. *Material of wastewater origin*: presence or absence, description of material, estimated size of affected area, and source.
- b. *Beneficial use*: estimate number of people participating in recreational water contact, non-water contact, or fishing activities.
- 4. Land Retention or Disposal Area Observations

The requirements of this section only apply to facilities with on-site surface impoundments or disposal areas that are in use. This section applies to both liquid and solid wastes, whether confined or unconfined. The Discharger shall conduct the following for each impoundment:

- a. Determine the amount of freeboard at the lowest point of dikes confining liquid wastes.
- b. Report evidence of leaching liquid from area of confinement and estimated size of affected area. Show affected area on a sketch and volume of flow (e.g., gallons per minute [gpm]).

- c. Regarding odor, describe presence or absence, characterization, source, distance of travel, and wind direction.
- d. Estimate number of waterfowl and other water-associated birds in the disposal area and vicinity.
- 5. Periphery of Waste Treatment and/or Disposal Facilities Observations

The requirements of this section only apply when the MRP specifies periphery standard observations. Standard observations shall include the following:

- a. *Odor*: presence or absence, characterization, source, and distance of travel.
- b. *Weather conditions*: wind direction and estimated velocity.

IV. STANDARD PROVISIONS – RECORDS

A. Records to be Maintained – This supplements IV.A of Standard Provisions (Attachment D)

The Discharger shall maintain records in a manner and at a location (e.g., wastewater treatment plant or Discharger offices) such that the records are accessible to Regional Water Board staff. The minimum period of retention specified in Section IV, Records, of the Federal Standard Provisions shall be extended during the course of any unresolved litigation regarding the subject discharge, or when requested by the Regional Water Board or Regional Administrator of U.S. EPA, Region IX.

A copy of the permit shall be maintained at the discharge facility and be available at all times to operating personnel.

- **B.** Records of monitoring information shall include This supplements IV.B of Standard Provision (Attachment D)
 - **1.** Analytical Information

Records shall include analytical method detection limits, minimum levels, reporting levels, and related quantification parameters.

2. Flow Monitoring Data

For all required flow monitoring (e.g., influent and effluent flows), the additional records shall include the following, unless otherwise stipulated by the MRP:

- a. Total volume for each day; and
- b. Maximum, minimum, and average daily flows for each calendar month.

- **3.** Wastewater Treatment Process Solids
 - a. For each treatment unit process that involves solids removal from the wastewater stream, records shall include the following:
 - 1) Total volume or mass of solids removed from each collection unit (e.g., grit, skimmings, undigested biosolids, or combination) for each calendar month or other time period as appropriate, but not to exceed annually; and
 - 2) Final disposition of such solids (e.g., landfill, other subsequent treatment unit).
 - b. For final dewatered biosolids from the treatment plant as a whole, records shall include the following:
 - 1) Total volume or mass of dewatered biosolids for each calendar month;
 - 2) Solids content of the dewatered biosolids; and
 - 3) Final disposition of dewatered biosolids (disposal location and disposal method).
- **4.** Disinfection Process

For the disinfection process, these additional records shall be maintained documenting process operation and performance:

- a. For bacteriological analyses:
 - 1) Wastewater flow rate at the time of sample collection; and
 - 2) Required statistical parameters for cumulative bacterial values (e.g., moving median or geometric mean for the number of samples or sampling period identified in this Order).
- b. For the chlorination process, when chlorine is used for disinfection, at least daily average values for the following:
 - 1) Chlorine residual of treated wastewater as it enters the contact basin (mg/L);
 - 2) Chlorine dosage (kg/day); and
 - 3) Dechlorination chemical dosage (kg/day).
- 5. Treatment Process Bypasses

A chronological log of all treatment process bypasses, including wet weather blending, shall include the following:

- a. Identification of the treatment process bypassed;
- b. Dates and times of bypass beginning and end;
- c. Total bypass duration;

- d. Estimated total bypass volume; and
- e. Description of, or reference to other reports describing, the bypass event, the cause, the corrective actions taken (except for wet weather blending that is in compliance with permit conditions), and any additional monitoring conducted.
- 6. Treatment Facility Overflows

This section applies to records for overflows at the treatment facility. This includes the headworks and all units and appurtenances downstream. The Discharger shall retain a chronological log of overflows at the treatment facility and records supporting the information provided in section V.E.2.

C. Claims of Confidentiality – Not Supplemented

V. STANDARD PROVISIONS - REPORTING

- A. Duty to Provide Information Not Supplemented
- B. Signatory and Certification Requirements Not Supplemented
- **C.** Monitoring Reports This section supplements V.C of Standard Provisions (Attachment D)
 - 1. Self Monitoring Reports

For each reporting period established in the MRP, the Discharger shall submit an SMR to the Regional Water Board in accordance with the requirements listed in this document and at the frequency the MRP specifies. The purpose of the SMR is to document treatment performance, effluent quality, and compliance with the waste discharge requirements of this Order.

a. Transmittal letter

Each SMR shall be submitted with a transmittal letter. This letter shall include the following:

- 1) Identification of all violations of effluent limits or other waste discharge requirements found during the reporting period;
- 2) Details regarding violations: parameters, magnitude, test results, frequency, and dates;
- 3) Causes of violations;
- 4) Discussion of corrective actions taken or planned to resolve violations and prevent recurrences, and dates or time schedule of action implementation (if previous reports have been submitted that address corrective actions, reference to the earlier reports is satisfactory);
- 5) Data invalidation (Data should not be submitted in an SMR if it does not meet quality assurance/quality control standards. However, if the Discharger wishes to invalidate any measurement after it was submitted in an SMR, a letter shall identify the measurement suspected to be invalid and state the Discharger's intent to submit, within 60 days, a formal request to invalidate the measurement. This request shall include the original measurement in question, the reason for invalidating the measurement, all relevant documentation that

supports invalidation [e.g., laboratory sheet, log entry, test results, etc.], and discussion of the corrective actions taken or planned [with a time schedule for completion] to prevent recurrence of the sampling or measurement problem.);

- 6) If the Discharger blends, the letter shall describe the duration of blending events and certify whether blended effluent was in compliance with the conditions for blending; and
- 7) Signature (The transmittal letter shall be signed according to Section V.B of this Order, Attachment D Standard Provisions.).
- b. Compliance evaluation summary

Each report shall include a compliance evaluation summary. This summary shall include each parameter for which the permit specifies effluent limits, the number of samples taken during the monitoring period, and the number of samples that exceed applicable effluent limits.

- c. Results of analyses and observations
 - 1) Tabulations of all required analyses and observations, including parameter, date, time, sample station, type of sample, test result, method detection limit, method minimum level, and method reporting level, if applicable, signed by the laboratory director or other responsible official.
 - 2) When determining compliance with an average monthly effluent limitation and more than one sample result is available in a month, the Discharger shall compute the arithmetic mean unless the data set contains one or more reported determinations of detected but not quantified (DNQ) or nondetect (ND). In those cases, the Discharger shall compute the median in place of the arithmetic mean in accordance with the following procedure:
 - i. The data set shall be ranked from low to high, reported ND determinations lowest, DNQ determinations next, followed by quantified values (if any). The order of the individual ND or DNQ determinations is unimportant.
 - ii. The median value of the data set shall be determined. If the data set has an odd number of data points, then the median is the middle value. If the data set has an even number of data points, then the median is the average of the two values around the middle unless one or both of the points are ND or DNQ, in which case the median value shall be the lower of the two data points where DNQ is lower than a value and ND is lower than DNQ.

If a sample result, or the arithmetic mean or median of multiple sample results, is below the reporting limit, and there is evidence that the priority pollutant is present in the effluent above an effluent limitation and the Discharger conducts a Pollutant Minimization Program, the Discharger shall not be deemed out of compliance.

3) Dioxin-TEQ Reporting: The Discharger shall report for each dioxin and furan congener the analytical results of effluent monitoring, including the quantifiable limit (reporting level), the method detection limit, and the measured concentration. The Discharger shall report all measured values of individual congeners, including data qualifiers. When calculating dioxin-TEQ, the Discharger shall set congener concentrations below the minimum levels (ML) to zero. The Discharger shall calculate and report dioxin-TEQs using the following formula, where the MLs, toxicity equivalency factors (TEFs), and bioaccumulation equivalency factors (BEFs) are as provided in Table A:

 $Dioxin-TEQ = \Sigma (C_x \times TEF_x \times BEF_x)$

where: C_x = measured or estimated concentration of congener *x* TEF_x = toxicity equivalency factor for congener x BEFx = bioaccumulation equivalency factor for congener *x*

Table A

Minimum Levels, Toxicity Equivalency Factors, and Bioaccumulation Equivalency Factors

Dioxin or Furan Congener	Minimum Level (pg/L)	1998 Toxicity Equivalency Factor (TEF)	Bioaccumulation Equivalency Factor (BEF)
2,3,7,8-TCDD	10	1.0	1.0
1,2,3,7,8-PeCDD	50	1.0	0.9
1,2,3,4,7,8-HxCDD	50	0.1	0.3
1,2,3,6,7,8-HxCDD	50	0.1	0.1
1,2,3,7,8,9-HxCDD	50	0.1	0.1
1,2,3,4,6,7,8-HpCDD	50	0.01	0.05
OCDD	100	0.0001	0.01
2,3,7,8-TCDF	10	0.1	0.8
1,2,3,7,8-PeCDF	50	0.05	0.2
2,3,4,7,8-PeCDF	50	0.5	1.6
1,2,3,4,7,8-HxCDF	50	0.1	0.08
1,2,3,6,7,8-HxCDF	50	0.1	0.2
1,2,3,7,8,9-HxCDF	50	0.1	0.6
2,3,4,6,7,8-HxCDF	50	0.1	0.7
1,2,3,4,6,7,8-HpCDF	50	0.01	0.01
1,2,3,4,7,8,9-HpCDF	50	0.01	0.4
OCDF	100	0.0001	0.02

d. Data reporting for results not yet available

The Discharger shall make all reasonable efforts to obtain analytical data for required parameter sampling in a timely manner. Certain analyses require additional time to complete analytical processes and report results. For cases where required monitoring parameters require additional time to complete analytical processes and reports, and results are not available in time to be included in the SMR for the subject monitoring period, the Discharger shall describe such circumstances in the SMR and include the data for these parameters and relevant discussions of any observed exceedances in the next SMR due after the results are available.

e. Flow data

The Discharger shall provide flow data tabulation pursuant to Section IV.B.2.

f. Annual self monitoring report requirements

By the date specified in the MRP, the Discharger shall submit an annual report to the Regional Water Board covering the previous calendar year. The report shall contain the following:

- 1) Annual compliance summary table of treatment plant performance, including documentation of any blending events;
- 2) Comprehensive discussion of treatment plant performance and compliance with the permit (This discussion shall include any corrective actions taken or planned, such as changes to facility equipment or operation practices that may be needed to achieve compliance, and any other actions taken or planned that are intended to improve performance and reliability of the Discharger's wastewater collection, treatment, or disposal practices.);
- 3) Both tabular and graphical summaries of the monitoring data for the previous year if parameters are monitored at a frequency of monthly or greater;
- 4) List of approved analyses, including the following:
 - (i) List of analyses for which the Discharger is certified;
 - (ii) List of analyses performed for the Discharger by a separate certified laboratory (copies of reports signed by the laboratory director of that laboratory shall not be submitted but be retained onsite); and
 - (iii) List of "waived" analyses, as approved;
- 5) Plan view drawing or map showing the Discharger's facility, flow routing, and sampling and observation station locations;
- 6) Results of annual facility inspection to verify that all elements of the SWPP Plan are accurate and up to date (only required if the Discharger does not route all storm water to the headworks of its wastewater treatment plant); and
- 7) Results of facility report reviews (The Discharger shall regularly review, revise, and update, as necessary, the O&M Manual, the Contingency Plan, the Spill Prevention Plan, and Wastewater Facilities Status Report so that these documents remain useful and relevant to current practices. At a minimum, reviews shall be conducted annually. The Discharger shall include, in each Annual Report, a description or summary of review and evaluation procedures, recommended or planned actions, and an estimated time schedule for implementing these actions. The Discharger shall complete changes to these documents to ensure they are up-to-date.).
- g. Report submittal

The Discharger shall submit SMRs to:

California Regional Water Quality Control Board

San Francisco Bay Region 1515 Clay Street, Suite 1400 Oakland, CA 94612 Attn: NPDES Wastewater Division

h. Reporting data in electronic format

The Discharger has the option to submit all monitoring results in an electronic reporting format approved by the Executive Officer. If the Discharger chooses to submit SMRs electronically, the following shall apply:

- 1) *Reporting Method*: The Discharger shall submit SMRs electronically via a process approved by the Executive Officer (see, for example, the letter dated December 17, 1999, "Official Implementation of Electronic Reporting System [ERS]" and the progress report letter dated December 17, 2000).
- 2) Monthly or Quarterly Reporting Requirements: For each reporting period (monthly or quarterly as specified in the MRP), the Discharger shall submit an electronic SMR to the Regional Water Board in accordance with the provisions of Section V.C.1.a-e, except for requirements under Section V.C.1.c(1) where ERS does not have fields for dischargers to input certain information (e.g., sample time). However, until U.S. EPA approves the electronic signature or other signature technologies, Dischargers that use ERS shall submit a hard copy of the original transmittal letter, an ERS printout of the data sheet, and a violation report (a receipt of the electronic transmittal shall be retained by the Discharger). This electronic SMR submittal suffices for the signed tabulations specified under Section V.C.1.c(1).
- 3) *Annual Reporting Requirements*: Dischargers who have submitted data using the ERS for at least one calendar year are exempt from submitting the portion of the annual report required under Section V.C.1.f(1) and (3).
- D. Compliance Schedules Not supplemented
- E. Twenty-Four Hour Reporting This section supplements V.E of Standard Provision (Attachment D)
 - 1. Spill of Oil or Other Hazardous Material Reports
 - a. Within 24 hours of becoming aware of a spill of oil or other hazardous material that is not contained onsite and completely cleaned up, the Discharger shall report by telephone to the Regional Water Board at (510) 622-2369.
 - b. The Discharger shall also report such spills to the State Office of Emergency Services [telephone (800) 852-7550] only when the spills are in accordance with applicable reporting quantities for hazardous materials.
 - c. The Discharger shall submit a written report to the Regional Water Board within five working days following telephone notification unless directed otherwise by Regional Water Board staff. A report submitted electronically is acceptable. The written report shall include the following:
 - 1) Date and time of spill, and duration if known;

- 2) Location of spill (street address or description of location);
- 3) Nature of material spilled;
- 4) Quantity of material involved;
- 5) Receiving water body affected, if any;
- 6) Cause of spill;
- 7) Estimated size of affected area;
- 8) Observed impacts to receiving waters (e.g., oil sheen, fish kill, water discoloration);
- 9) Corrective actions taken to contain, minimize, or clean up the spill;
- 10) Future corrective actions planned to be taken to prevent recurrence, and schedule of implementation; and
- 11) Persons or agencies notified.
- 2. Unauthorized Discharges from Municipal Wastewater Treatment Plants¹

The following requirements apply to municipal wastewater treatment plants that experience an unauthorized discharge at their treatment facilities and are consistent with and supercede requirements imposed on the Discharger by the Executive Officer by letter of May 1, 2008, issued pursuant to California Water Code Section 13383.

a. Two (2)-Hour Notification

For any unauthorized discharges that result in a discharge to a drainage channel or a surface water, the Discharger shall, as soon as possible, but not later than two (2) hours after becoming aware of the discharge, notify the State Office of Emergency Services (telephone 800-852-7550), the local health officers or directors of environmental health with jurisdiction over the affected water bodies, and the Regional Water Board. The notification to the Regional Water Board shall be via the Regional Water Board's online reporting system at <u>www.wbers.net</u>, and shall include the following:

- 1) Incident description and cause;
- 2) Location of threatened or involved waterway(s) or storm drains;
- 3) Date and time the unauthorized discharge started;
- 4) Estimated quantity and duration of the unauthorized discharge (to the extent known), and the estimated amount recovered;

¹ California Code of Regulations, Title 23, Section 2250(b), defines an unauthorized discharge to be a discharge, not regulated by waste discharge requirements, of treated, partially treated, or untreated wastewater resulting from the intentional or unintentional diversion of wastewater from a collection, treatment or disposal system.

- 5) Level of treatment prior to discharge (e.g., raw wastewater, primary treated, undisinfected secondary treated, and so on); and
- 6) Identity of the person reporting the unauthorized discharge.
- b. 24-hour Certification

Within 24 hours, the Discharger shall certify to the Regional Water Board, at www.wbers.net, that the State Office of Emergency Services and the local health officers or directors of environmental health with jurisdiction over the affected water bodies have been notified of the unauthorized discharge.

c. 5-Day Written Report

Within five business days, the Discharger shall submit a written report, via the Regional Water Board's online reporting system at <u>www.wbers.net</u>, that includes, in addition to the information required above, the following:

- 1) Methods used to delineate the geographical extent of the unauthorized discharge within receiving waters;
- 2) Efforts implemented to minimize public exposure to the unauthorized discharge;
- 3) Visual observations of the impacts (if any) noted in the receiving waters (e.g., fish kill, discoloration of water) and the extent of sampling if conducted;
- 4) Corrective measures taken to minimize the impact of the unauthorized discharge;
- 5) Measures to be taken to minimize the chances of a similar unauthorized discharge occurring in the future;
- 6) Summary of Spill Prevention Plan or O&M Manual modifications to be made, if necessary, to minimize the chances of future unauthorized discharges; and
- 7) Quantity and duration of the unauthorized discharge, and the amount recovered.
- d. Communication Protocol

To clarify the multiple levels of notification, certification, and reporting, the current communication requirements for unauthorized discharges from municipal wastewater treatment plants are summarized in Table B that follows.

Table B Summary of Communication Requirements for Unauthorized Discharges¹ from Municipal Wastewater Treatment Plants

Discharger is required to:	Agency Receiving Information	Time frame	Method for Contact
	California Emergency Management Agency (Cal EMA)	As soon as possible, but not later than 2 hours after becoming aware of the unauthorized discharge.	Telephone – (800) 852-7550 (obtain a control number from Cal EMA)
1. Notify	Local health department	As soon as possible, but not later than 2 hours after becoming aware of the unauthorized discharge.	Depends on local health department
	Regional Water Board	As soon as possible, but not later than 2 hours after becoming aware of the unauthorized discharge.	Electronic ² www.wbers.net
2. Certify	Regional Water Board	As soon as possible, but not later than 24 hours after becoming aware of the unauthorized discharge.	Electronic ³ www.wbers.net
3. Report	Regional Water Board	Within 5 business days of becoming aware of the unauthorized discharge.	Electronic ⁴ www.wbers.net

¹ California Code of Regulations, Title 23, Section 2250(b), defines an unauthorized discharge to be a discharge, not regulated by waste discharge requirements, of treated, partially treated, or untreated wastewater resulting from the intentional or unintentional diversion of wastewater from a collection, treatment or disposal system.

² In the event that the Discharger is unable to provide online notification within 2 hours of becoming aware of an unauthorized discharge, it shall phone the Regional Water Board's spill hotline at (510) 622-2369 and convey the same information contained in the notification form. In addition, within 3 business days of becoming aware of the unauthorized discharge, the Discharger shall enter the notification information into the Regional Water Board's online system in electronic format.

³ In most instances, the 2-hour notification will also satisfy 24-hour certification requirements. This is because the notification form includes fields for documenting that OES and the local health department have been contacted. In other words, if the Discharger is able to complete all the fields in the notification form within 2 hours, certification requirements are also satisfied. In the event that the Discharger is unable to provide online certification within 24 hours of becoming aware of an unauthorized discharge, it shall phone the Regional Water Board's spill hotline at (510) 622-2369 and convey the same information contained in the certification form. In addition, within 3 business days of becoming aware of the unauthorized discharge, the Discharger shall enter the certification information into the Regional Water Board's online system in electronic format.

⁴ If the Discharger cannot satisfy the 5-day reporting requirements via the Regional Water Board's online reporting system, it shall submit a written report (preferably electronically in pdf) to the appropriate Regional Water Board case manager. In cases where the Discharger cannot satisfy the 5-day reporting requirements via the online reporting system, it must still complete the Regional Water Board's online reporting requirements within 15 calendar days of becoming aware of the unauthorized discharge.

- **F. Planned Changes** Not supplemented
- G. Anticipated Noncompliance Not supplemented
- H. Other Noncompliance Not supplemented
- I. Other Information Not supplemented

VI. STANDARD PROVISION – ENFORCEMENT – Not Supplemented

VII. ADDITIONAL PROVISIONS - NOTIFICATION LEVELS - Not Supplemented

VIII. DEFINITIONS – This section is an addition to Standard Provisions (Attachment D)

More definitions can be found in Attachment A of this NPDES Permit.

- 1. Arithmetic Calculations
 - a. <u>Geometric mean</u> is the antilog of the log mean or the back-transformed mean of the logarithmically transformed variables, which is equivalent to the multiplication of the antilogarithms. The geometric mean can be calculated with either of the following equations:

Geometric Mean =
$$Anti \log \left(\frac{1}{N} \sum_{i=1}^{N} Log(C_i)\right)$$

or

Geometric Mean $= (C_1 * C_2 * ... * C_N)^{1/N}$

Where "N" is the number of data points for the period analyzed and "C" is the concentration for each of the "N" data points.

b. <u>Mass emission rate</u> is obtained from the following calculation for any calendar day:

Mass emission rate (lb/day) =
$$\frac{8.345}{N} \sum_{i=1}^{N} Q_i C_i$$

Mass emission rate (kg/day) =
$$\frac{3.785}{N} \sum_{i=1}^{N} Q_i C_i$$

In which "N" is the number of samples analyzed in any calendar day and " Q_i " and " C_i " are the flow rate (MGD) and the constituent concentration (mg/L) associated with each of the "N" grab samples that may be taken in any calendar day. If a composite sample is taken, " C_i " is the concentration measured in the composite sample and " Q_i " is the average flow rate occurring during the period over which the samples are composited. The daily concentration of a constituent measured over any calendar day shall be determined from the flow-weighted average of the same constituent in the combined waste streams as follows:

Cd = Average daily concentration =
$$\frac{1}{Q_i} \sum_{i=1}^{N} Q_i C_i$$

In which "N" is the number of component waste streams and "Q" and "C" are the flow rate (MGD) and the constituent concentration (mg/L) associated with each of the "N" waste streams. " Q_t " is the total flow rate of the combined waste streams.

- c. <u>Maximum allowable mass emission rate</u>, whether for a 24-hour, weekly 7-day, monthly 30-day, or 6-month period, is a limitation expressed as a daily rate determined with the formulas in the paragraph above, using the effluent concentration limit specified in the permit for the period and the specified allowable flow.
- d. <u>POTW removal efficiency</u> is the ratio of pollutants removed by the treatment facilities to pollutants entering the treatment facilities (expressed as a percentage). The Discharger shall determine removal efficiencies using monthly averages (by calendar month unless otherwise specified) of pollutant concentration of influent and effluent samples collected at about the same time and using the following equation (or its equivalent):

Removal Efficiency (%) = $100 \times [1-(Effluent Concentration/Influent Concentration)]$

- 2. <u>Biosolids</u> means the solids, semi-liquid suspensions of solids, residues, screenings, grit, scum, and precipitates separated from or created in wastewater by the unit processes of a treatment system. It also includes, but is not limited to, all supernatant, filtrate, centrate, decantate, and thickener overflow and underflow in the solids handling parts of the wastewater treatment system.
- 3. <u>Blending</u> is the practice of recombining wastewater that has been biologically treated with wastewater that has bypassed around biological treatment units.
- 4. <u>Bottom sediment sample</u> is (1) a separate grab sample taken at each sampling station for the determination of selected physical-chemical parameters, or (2) four grab samples collected from different locations in the immediate vicinity of a sampling station while the boat is anchored and analyzed separately for macroinvertebrates.
- 5. <u>Composite sample</u> is a sample composed of individual grab samples collected manually or by an automatic sampling device on the basis of time or flow as specified in the MRP. For flow-based composites, the proportion of each grab sample included in the composite sample shall be within plus or minus five percent (+/-5%) of the representative flow rate of the waste stream being measured at the time of grab sample collection. Alternatively, equal volume grab samples may be individually analyzed with the flow-weighted average calculated by averaging flow-weighted ratios of each grab sample analytical result. Grab samples comprising time-based composite sample shall be collected at intervals not greater than those specified in the MRP. The quantity of each grab sample comprising a time-based composite sample shall be a set of flow proportional volumes as specified in the MRP. If a particular time-based or flow-based composite sampling protocol is not specified in the MRP, the Discharger shall determine and implement the most representative sampling protocol for the given parameter subject to Executive Officer approval.
- 6. <u>Depth-integrated sample</u> is defined as a water or waste sample collected by allowing a sampling device to fill during a vertical traverse in the waste or receiving water body being sampled. The Discharger shall collect depth-integrated samples in such a manner that the collected sample will be representative of the waste or water body at that sampling point.

- 7. <u>Flow sample</u> is an accurate measurement of the average daily flow volume using a properly calibrated and maintained flow measuring device.
- 8. <u>Grab sample</u> is an individual sample collected in a short period of time not exceeding 15 minutes. Grab samples represent only the condition that exists at the time the wastewater is collected.
- 9. <u>Initial dilution</u> is the process that results in the rapid and irreversible turbulent mixing of wastewater with receiving water around the point of discharge.
- 10. <u>Overflow</u> is the intentional or unintentional spilling or forcing out of untreated or partially treated wastes from a transport system (e.g., through manholes, at pump stations, and at collection points) upstream from the treatment plant headworks or from any part of a treatment plant facility.
- 11. <u>Priority pollutants</u> are those constituents referred to in 40 CFR Part 122 as promulgated in the Federal Register, Vol. 65, No. 97, Thursday, May 18, 2000, also known as the California Toxics Rule, the presence or discharge of which could reasonably be expected to interfere with maintaining designated uses.
- 12. <u>Storm water</u> means storm water runoff, snow melt runoff, and surface runoff and drainage. It excludes infiltration and runoff from agricultural land.
- 13. <u>Toxic pollutant</u> means any pollutant listed as toxic under federal Clean Water Act section 307(a)(1) or under 40 CFR 401.15.
- 14. <u>Untreated waste</u> is raw wastewater.
- 15. <u>Waste, waste discharge, discharge of waste, and discharge</u> are used interchangeably in the permit. The requirements of the permit apply to the entire volume of water, and the material therein, that is disposed of to surface and ground waters of the State of California.

			Minimum Levels ⁶											
CTR No.	Pollutant/Parameter	Analytical Method ⁵	GC	GCMS	LC	Color	FAA	GFAA	(µg/l) ICP	ICP MS	SPGFAA	HYD RIDE	CVAA	DCP
	Antimony	204.2	GC	GCMS	LC	Color	Г АА 10	GFAA 5	50	0.5	SPGFAA 5	0.5	CVAA	1000
1.	5					20	10	2		2	2			
2.	Arsenic	206.3				20	20		10			1		1000
3.	Beryllium						20	0.5	2	0.5	1			1000
4.	Cadmium	200 or 213					10	0.5	10	0.25	0.5			1000
5a.	Chromium (III)	SM 3500												
5b.	Chromium (VI)	SM 3500				10	5							1000
	Chromium (total) ⁷	SM 3500					50	2	10	0.5	1			1000
6.	Copper	200.9					25	5	10	0.5	2			1000
7.	Lead	200.9					20	5	5	0.5	2			10,000
8.	Mercury	1631 (note) ⁸												
9.	Nickel	249.2					50	5	20	1	5			1000
10.	Selenium	200.8 or SM 3114B or C						5	10	2	5	1		1000
11.	Silver	272.2					10	1	10	0.25	2			1000
12.	Thallium	279.2					10	2	10	1	5			1000
13.	Zinc	200 or 289					20		20	1	10			
14.	Cyanide	SM 4500 CN ⁻ C or I				5								
15.	Asbestos (only required for dischargers to MUN waters) ⁹	0100.2 10												
16.	2,3,7,8-TCDD and 17 congeners (Dioxin)	1613												
17.	Acrolein	603	2.0	5										
18.	Acrylonitrile	603	2.0	2										
19.	Benzene	602	0.5	2										
33.	Ethylbenzene	602	0.5	2										
39.	Toluene	602	0.5	2										
20.	Bromoform	601	0.5	2										
21.	Carbon Tetrachloride	601	0.5	2										
22.	Chlorobenzene	601	0.5	2										

 Table C

 List of Monitoring Parameters and Analytical Methods

⁵ The suggested method is the U.S. EPA Method unless otherwise specified (SM = Standard Methods). The Discharger may use another U.S. EPA-approved or recognized method if that method has a level of quantification below the applicable water quality objective. Where no method is suggested, the Discharger has the discretion to use any standard method.

⁶ Minimum levels are from the *State Implementation Policy*. They are the concentration of the lowest calibration standard for that technique based on a survey of contract laboratories. Laboratory techniques are defined as follows: GC = Gas Chromatography; GCMS = Gas Chromatography/Mass Spectrometry; LC = High Pressure Liquid Chromatography; Color = Colorimetric; FAA = Flame Atomic Absorption; GFAA = Graphite Furnace Atomic Absorption; ICP = Inductively Coupled Plasma; ICPMS = Inductively Coupled Plasma/Mass Spectrometry; SPGFAA = Stabilized Platform Graphite Furnace Atomic Absorption (i.e., U.S. EPA 200.9); Hydride = Gaseous Hydride Atomic Absorption; CVAA = Cold Vapor Atomic Absorption; DCP = Direct Current Plasma.

⁷ Analysis for total chromium may be substituted for analysis of chromium (III) and chromium (VI) if the concentration measured is below the lowest hexavalent chromium criterion (11 ug/l).

⁸ The Discharger shall use ultra-clean sampling (U.S. EPA Method 1669) and ultra-clean analytical methods (U.S. EPA Method 1631) for mercury monitoring. The minimum level for mercury is 2 ng/l (or 0.002 ug/l).

⁹ MUN = Municipal and Domestic Supply. This designation, if applicable, is in the Findings of the permit.

¹⁰ Determination of Asbestos Structures over 10 [micrometers] in Length in Drinking Water Using MCE Filters, U.S. EPA 600/R-94-134, June 1994.

Vallejo Flood and Wastewater District VFWD Wastewater Treatment Plant

			Minimum Levels ⁶ (µg/l)											
CTR No.	Pollutant/Parameter	Analytical Method ⁵	GC	GCMS	LC	Color	FAA	GFAA	ICP	ICP MS	SPGFAA	HYD RIDE	CVAA	DCP
23.	Chlorodibromomethane	601	0.5	2										
24.	Chloroethane	601	0.5	2										
25.	2-Chloroethylvinyl Ether	601	1	1										
26.	Chloroform	601	0.5	2										
75.	1,2-Dichlorobenzene	601	0.5	2										
76.	1,3-Dichlorobenzene	601	0.5	2										
77.	1,4-Dichlorobenzene	601	0.5	2										
27.	Dichlorobromomethane	601	0.5	2										
28.	1,1-Dichloroethane	601	0.5	1										
29.	1,2-Dichloroethane	601	0.5	2										
30.	1,1-Dichloroethylene or 1,1-Dichloroethene	601	0.5	2										
31.	1,2-Dichloropropane	601	0.5	1										
32.	1,3-Dichloropropylene or 1,3-Dichloropropene	601	0.5	2										
34.	Methyl Bromide or Bromomethane	601	1.0	2										
35.	Methyl Chloride or Chloromethane	601	0.5	2										
36.	Methylene Chloride or Dichlorormethane	601	0.5	2										
37.	1,1,2,2-Tetrachloroethane	601	0.5	1										
38.	Tetrachloroethylene	601	0.5	2										
40.	1,2-Trans-Dichloroethylene	601	0.5	1										
41.	1,1,1-Trichloroethane	601	0.5	2										
42.	1,1,2-Trichloroethane	601	0.5	2										
43.	Trichloroethene	601	0.5	2										
44.	Vinyl Chloride	601	0.5	2										
45.	2-Chlorophenol	604	2	5										
46.	2,4-Dichlorophenol	604	1	5										
47.	2,4-Dimethylphenol	604	1	2										
48.	2-Methyl-4,6-Dinitrophenol or Dinitro-2-methylphenol	604	10	5										
49.	2,4-Dinitrophenol	604	5	5										
50.	2-Nitrophenol	604	-	10										
51.	4-Nitrophenol	604	5	10										
52.	3-Methyl-4-Chlorophenol	604	5	1										
53.	Pentachlorophenol	604	1	5										
54.	Phenol	604	1	1		50					1			
55.	2,4,6-Trichlorophenol	604	10	10		20								
56.	Acenaphthene	610 HPLC	10	10	0.5									
57.	Acenaphthylene	610 HPLC	1	10	0.2									
57.	Anthracene	610 HPLC		10	2									
58. 60.	Benzo(a)Anthracene or 1,2	610 HPLC	10	5	2									
61.	Benzanthracene Benzo(a)Pyrene	610 HPLC		10	2									
62.	Benzo(b)Fluoranthene or 3,4 Benzofluoranthene	610 HPLC		10	10									
63.	Benzo(ghi)Perylene	610 HPLC		5	0.1									
64.	Benzo(k)Fluoranthene	610 HPLC		10	2									
74.	Dibenzo(a,h)Anthracene	610 HPLC		10	0.1									
86.	Fluoranthene	610 HPLC	10	1	0.05						l			
87.	Fluorene	610 HPLC		10	0.1						1			
		-												

Vallejo Flood and Wastewater District VFWD Wastewater Treatment Plant

			Minimum Levels ⁶ (µg/l)											
CTR No.	Pollutant/Parameter	Analytical Method ⁵	GC	GCMS	LC	Color	FAA	GFAA	ICP	ICP MS	SPGFAA	HYD RIDE	CVAA	DCP
92.	Indeno(1,2,3-cd) Pyrene	610 HPLC		10	0.05									
100.	Pyrene	610 HPLC		10	0.05									
68.	Bis(2-Ethylhexyl)Phthalate	606 or 625	10	5										
70.	Butylbenzyl Phthalate	606 or 625	10	10										
79.	Diethyl Phthalate	606 or 625	10	2										
80.	Dimethyl Phthalate	606 or 625	10	2										
81.	Di-n-Butyl Phthalate	606 or 625		10										
84.	Di-n-Octyl Phthalate	606 or 625		10										
59.	Benzidine	625		5										
65.	Bis(2-Chloroethoxy)Methane	625		5										
66.	Bis(2-Chloroethyl)Ether	625	10	1										
67.	Bis(2-Chloroisopropyl)Ether	625	10	2										
69.	4-Bromophenyl Phenyl Ether	625	10	5										
71.	2-Chloronaphthalene	625		10										
72.	4-Chlorophenyl Phenyl Ether	625		5										
73.	Chrysene	625		10	5									
78.	3,3'-Dichlorobenzidine	625		5										
82.	2,4-Dinitrotoluene	625	10	5										
83.	2,6-Dinitrotoluene	625		5										
85.	1,2-Diphenylhydrazine (note) ¹¹	625		1										
88.	Hexachlorobenzene	625	5	1										
89.	Hexachlorobutadiene	625	5	1										
90.	Hexachlorocyclopentadiene	625	5	5										
91.	Hexachloroethane	625	5	1										
93.	Isophorone	625	10	1										
94.	Naphthalene	625	10	1	0.2									
95.	Nitrobenzene	625	10	1										
96.	N-Nitrosodimethylamine	625	10	5										
97.	N-Nitrosodi-n-Propylamine	625	10	5										
98.	N-Nitrosodiphenylamine	625	10	1										
99.	Phenanthrene	625		5	0.05									
101.	1,2,4-Trichlorobenzene	625	1	5										
102.	Aldrin	608	0.005											
103.	α-BHC	608	0.01											
104.	β-ВНС	608	0.005											
105.	γ-BHC (Lindane)	608	0.02											
106.	δ-ВНС	608	0.005							1				
107.	Chlordane	608	0.1											
108.	4,4'-DDT	608	0.01							1				
109.	4,4'-DDE	608	0.05											
110.	4,4'-DDD	608	0.05											
111.	Dieldrin	608	0.01											
112.	Endosulfan (alpha)	608	0.02											
113.	Endosulfan (beta)	608	0.01											
114.	Endosulfan Sulfate	608	0.05											
115.	Endrin	608	0.01											
								1		1				L

¹¹ Measurement for 1,2-Diphenylhydrazine may use azobenzene as a screen: if azobenzene is measured at >1 ug/l, then the Discharger shall analyze for 1,2-Diphenylhydrazine.

Vallejo Flood and Wastewater District VFWD Wastewater Treatment Plant

				Minimum Levels ⁶ (µg/l)										
CTR No.	Pollutant/Parameter	Analytical Method ⁵	GC	GCMS	LC	Color	FAA	GFAA	ІСР	ICP MS	SPGFAA	HYD RIDE	CVAA	DCP
116.	Endrin Aldehyde	608	0.01											
117.	Heptachlor	608	0.01											
118.	Heptachlor Epoxide	608	0.01											
119- 125	PCBs: Aroclors 1016, 1221, 1232, 1242, 1248, 1254, 1260	608	0.5											
126.	Toxaphene	608	0.5											

ATTACHMENT H – PRETREATMENT REQUIREMENTS

CALIFORNIA REGIONAL WATER QUALITY CONTROL BOARD SAN FRANCISCO BAY REGION

ATTACHMENT H PRETREATMENT PROGRAM PROVISIONS

For NPDES POTW WASTEWATER DISCHARGE PERMITS

> March 2011 (Corrected May 2011)

TABLE OF CONTENTS

Page

I.	Pret	reatment Program Provisions	-3
II.		PENDIX H-1H	-5
	REC	QUIREMENTS FOR PRETREATMENT ANNUAL REPORTS	
	A.	Cover Sheet H	-5
	B.	Introduction H	-5
	C.	Definitions H	
	D.	Discussion of Upset, Interference and Pass Through H	-6
	E.	Influent, Effluent and Biosolids Monitoring Results H	-6
	F.	Inspection, Sampling and Enforcement Programs H	-6
	G.	Updated List of Regulated SIUs	
	H.	SIU (categorical and non-categorical) Compliance Activities H	-8
	I.	Baseline Monitoring Report Update H	-9
	J.	Pretreatment Program ChangesH	-10
	K.	Pretreatment Program BudgetH	-10
	L.	Public Participation Summary	
	M.	Biosolids Storage and Disposal Practice	
	N.	Other Pollutant Reduction ActivitiesH	-11
	О.	Other SubjectsH	-11
	Р.	Permit Compliance System (PCS) Data Entry Form	-11
III		PENDIX H-2	
	REC	QUIREMENTS FOR JANUARY-JUNE PRETREATMENT SEMIANNUAL REPOR	RΤ
	А.	Influent, Effluent and Biosolids Monitoring H	-12
	B.	Industrial User Compliance Status H	-12
	C.	Discharger's Compliance with Pretreatment Program Requirements	-13
IV	. APF	PENDIX H-3H	-14
		NATURE REQUIREMENTS FOR PRETREATMENT ANNUAL AND SEMIANN	UAL
	KEP	PORTS	
V.	APF	PENDIX H-4H	-15
	REC	QUIREMENTS FOR INFLUENT, EFFLUENT AND BIOSOLIDS MONITORING	
	A.		-15
	B.	Influent and Effluent Monitoring	
	C.	Biosolids Monitoring	

Attachment H: Pretreatment Program Provisions

A. The Discharger shall be responsible and liable for the performance of all Control Authority pretreatment requirements contained in 40 CFR 403, including any regulatory revisions to Part 403. Where a Part 403 revision is promulgated after the effective date of the Discharger's permit and places mandatory actions upon the Discharger as Control Authority but does not specify a timetable for completion of the actions, the Discharger shall complete the required actions within six months from the issuance date of this permit or six months from the effective date of the Part 403 revisions, whichever comes later.

(If the Discharger cannot complete the required actions within the above six-month period due to the need to process local adoption of sewer use ordinance modifications or other substantial pretreatment program modifications, the Discharger shall notify the Executive Officer in writing at least 60 days prior to the six-month deadline. The written notification shall include a summary of completed required actions, an explanation for why the six month deadline cannot be met, and a proposed timeframe to complete the rest of the required actions as soon as practical but not later than within twelve months of the issuance date of this permit or twelve months of the effective date of the Part 403 revisions, whichever comes later. The Executive Officer will notify the Discharger in writing within 30 days of receiving the request if the extension is not approved.)

The United States Environmental Protection Agency (U.S. EPA), the State and/or other appropriate parties may initiate enforcement action against a nondomestic user for noncompliance with applicable standards and requirements as provided in the Clean Water Act (Act).

- **B.** The Discharger shall enforce the requirements promulgated under Sections 307(b), 307(c), 307(d) and 402(b) of the Act with timely, appropriate and effective enforcement actions. The Discharger shall cause nondomestic users subject to Federal Categorical Standards to achieve compliance no later than the date specified in those requirements or, in the case of a new nondomestic user, upon commencement of the discharge.
- **C.** The Discharger shall perform the pretreatment functions as required in 40 CFR 403 and amendments or modifications thereto including, but not limited to:
 - **1.** Implement the necessary legal authorities to fully implement the pretreatment regulations as provided in 40 CFR 403.8(f)(1);
 - 2. Implement the programmatic functions as provided in 40 CFR 403.8(f)(2);
 - **3.** Publish an annual list of nondomestic users in significant noncompliance as provided per 40 CFR 403.8(f)(2)(viii);
 - **4.** Provide for the requisite funding and personnel to implement the pretreatment program as provided in 40 CFR 403.8(f)(3); and
 - **5.** Enforce the national pretreatment standards for prohibited discharges and categorical standards as provided in 40 CFR 403.5 and 403.6, respectively.

- D. The Discharger shall submit annually a report to U.S. EPA Region 9, the State Water Board and the Regional Water Board describing its pretreatment program activities over the previous calendar year. In the event that the Discharger is not in compliance with any conditions or requirements of the Pretreatment Program, the Discharger shall also include the reasons for noncompliance and a plan and schedule for achieving compliance. The report shall contain, but is not limited to, the information specified in Appendix H-1 entitled, "Requirements for Pretreatment Annual Reports." The annual report is due each year on February 28.
- E. The Discharger shall submit a pretreatment semiannual report to U.S. EPA Region 9, the State Water Board and the Regional Water Board describing the status of its significant industrial users (SIUs). The report shall contain, but is not limited to, information specified in Appendix H-2 entitled, "Requirements for Pretreatment Semiannual Reports." The semiannual report is due July 31 for the period January through June. The information for the period July through December of each year shall be included in the Annual Report identified in Appendix H-1. The Executive Officer may exempt the Discharger from the semiannual reporting requirements on a case by case basis subject to State Water Board and U.S. EPA's comment and approval.
- F. The Discharger shall conduct the monitoring of its treatment plant's influent, effluent, and sludge (biosolids) as described in Appendix H-4 entitled, "Requirements for Influent, Effluent and Sludge (Biosolids) Monitoring." (The term "biosolids," as used in this Attachment, shall have the same meaning as wastewater treatment plant "sludge" and will be used from this point forward.) The Discharger shall evaluate the results of the sampling and analysis during the preparation of the semiannual and annual reports to identify any trends. Signing the certification statement used to transmit the reports shall be deemed to certify the Discharger has completed this data evaluation. A tabulation of the data shall be included in the pretreatment annual report as specified in Appendix H-4. The Executive Officer may require more or less frequent monitoring on a case by case basis.

APPENDIX H-1

REQUIREMENTS FOR PRETREATMENT ANNUAL REPORTS

The Pretreatment Annual Report is due each year on February 28 and shall contain activities conducted during the previous calendar year. The purpose of the Annual Report is to:

- Describe the status of the Discharger's pretreatment program; and
- Report on the effectiveness of the program, as determined by comparing the results of the preceding year's program implementation.

The report shall contain, at a minimum, the following information:

A. Cover Sheet

The cover sheet shall include:

- **1.** The name(s) and National Pollutant Discharge Elimination Discharge System (NPDES) permit number(s) of the Discharger(s) that is part of the Pretreatment Program;
- 2. The name, address and telephone number of a pretreatment contact person;
- **3.** The period covered in the report;
- 4. A statement of truthfulness; and
- **5.** The dated signature of a principal executive officer, ranking elected official, or other duly authorized employee who is responsible for overall operation of the Publicly Owned Treatment Works (POTW) (40 CFR 403.12(m)).

B. Introduction

This section shall include:

- **1.** Any pertinent background information related to the Discharger and/or the nondomestic user base of the area;
- 2. List of applicable interagency agreements used to implement the Discharger's pretreatment program (e.g., Memoranda of Understanding (MOU) with satellite sanitary sewer collection systems); and
- **3.** A status summary of the tasks required by a Pretreatment Compliance Inspection (PCI), Pretreatment Compliance Audit (PCA), Cleanup and Abatement Order (CAO), or other pretreatment-related enforcement actions required by the Regional Water Board or the U.S. EPA. A more detailed discussion can be referenced and included in the section entitled, "Program Changes," if needed.

C. Definitions

This section shall include a list of key terms and their definitions that the Discharger uses to describe or characterize elements of its pretreatment program, or the Discharger may provide a reference to its website if the applicable definitions are available on-line.

D. Discussion of Upset, Interference and Pass Through

This section shall include a discussion of Upset, Interference or Pass Through incidents, if any, at the Discharger's treatment plant(s) that the Discharger knows of or suspects were caused by nondomestic user discharges. Each incident shall be described, at a minimum, consisting of the following information:

- **1.** A description of what occurred;
- 2. A description of what was done to identify the source;
- 3. The name and address of the nondomestic user responsible;
- **4.** The reason(s) why the incident occurred;
- 5. A description of the corrective actions taken; and
- 6. An examination of the local and federal discharge limits and requirements for the purposes of determining whether any additional limits or changes to existing requirements may be necessary to prevent other Upset, Interference or Pass Through incidents.

E. Influent, Effluent and Biosolids Monitoring Results

The Discharger shall evaluate the influent, effluent and biosolids monitoring results as specified in Appendix H-4 in preparation of this report. The Discharger shall retain the analytical laboratory reports with the Quality Assurance and Quality Control (QA/QC) data validation and make these reports available upon request.

This section shall include:

- **1.** Description of the sampling procedures and an analysis of the results (see Appendix H-4 for specific requirements);
- **2.** Tabular summary of the compounds detected (compounds measured above the detection limit for the analytical method used) for the monitoring data generated during the reporting year as specified in Appendix H-4;
- **3.** Discussion of the investigation findings into any contributing sources of the compounds that exceed NPDES limits; and
- **4.** Graphical representation of the influent and effluent metal monitoring data for the past five years with a discussion of any trends.

F. Inspection, Sampling and Enforcement Programs

This section shall include at a minimum the following information:

- **1.** Inspections: Summary of the inspection program (e.g., criteria for determining the frequency of inspections and inspection procedures);
- 2. Sampling Events: Summary of the sampling program (e.g., criteria for determining the frequency of sampling and chain of custody procedures); and
- **3.** Enforcement: Summary of Enforcement Response Plan (ERP) implementation including dates for adoption, last revision and submission to the Regional Water Board.

G. Updated List of Regulated SIUs

This section shall contain a list of all of the federal categories that apply to SIUs regulated by the Discharger. The specific categories shall be listed including the applicable 40 CFR subpart and section, and pretreatment standards (both maximum and average limits). Local limits developed by the Discharger shall be presented in a table including the applicability of the local limits to SIUs. If local limits do not apply uniformly to SIUs, specify the applicability in the tables listing the categorical industrial users (CIUs) and non-categorical SIUs. Tables developed in Sections 7A and 7B can be used to present or reference this information.

- **1.** CIUs Include a table that alphabetically lists the CIUs regulated by the Discharger as of the end of the reporting period. This list shall include:
 - a. Name;
 - b. Address;
 - c. Applicable federal category(ies);
 - d. Reference to the location where the applicable Federal Categorical Standards are presented in the report;
 - e. Identify all deletions and additions keyed to the list submitted in the previous annual report. All deletions shall be briefly explained (e.g., closure, name change, ownership change, reclassification, declassification); and
 - f. Information, calculations and data used to determine the limits for those CIUs for which a combined waste stream formula is applied.
- 2. Non-categorical SIUs Include a table that alphabetically lists the SIUs not subject to any federal categorical standards that were regulated by the Discharger as of the end of the reporting period. This list shall include:
 - a. Name;

- b. Address;
- c. A brief description of the type of business;
- d. Identify all deletions and additions keyed to the list submitted in the previous annual report. All deletions shall be briefly explained (e.g., closure, name change, ownership change, reclassification, declassification); and
- e. Indicate the applicable discharge limits (e.g., different from local limits) to which the SIUs are subject and reference to the location where the applicable limits (e.g., local discharge limits) are presented in the report.

H. SIU (categorical and non-categorical) Compliance Activities

The information required in this section may be combined in the table developed in Section 7 above.

- 1. Inspection and Sampling Summary: This section shall contain a summary of all the SIU inspections and sampling activities conducted by the Discharger and sampling activities conducted by the SIU over the reporting year to gather information and data regarding SIU compliance. The summary shall include:
 - a. The number of inspections and sampling events conducted for each SIU by the Discharger;
 - b. The number of sampling events conducted by the SIU. Identify SIUs that are operating under an approved Total Toxic Organic Management Plan;
 - c. The quarters in which the above activities were conducted; and
 - d. The compliance status of each SIU, delineated by quarter, and characterized using all applicable descriptions as given below:
 - (1) Consistent compliance;
 - (2) Inconsistent compliance;
 - (3) Significant noncompliance;
 - (4) On a compliance schedule to achieve compliance (include the date final compliance is required);
 - (5) Not in compliance and not on a compliance schedule; and
 - (6) Compliance status unknown, and why not.
- 2. Enforcement Summary: This section shall contain a summary of SIU compliance and enforcement activities during the reporting year. The summary may be included in the summary table developed in section 8A and shall include the names and addresses of all SIUs affected by

the actions identified below. For each notice specified in enforcement action "i" through "iv," indicate whether it was for an infraction of a federal or local standard/limit or requirement.

- a. Warning letters or notices of violations regarding SIUs' apparent noncompliance with or violation of any federal pretreatment categorical standards and/or requirements, or local limits and/or requirements;
- b. Administrative Orders regarding the SIUs' apparent noncompliance with or violation of any federal pretreatment categorical standards and/or requirements, or local limits and/or requirements;
- c. Civil actions regarding the SIUs' apparent noncompliance with or violation of any federal pretreatment categorical standards and/or requirements, or local limits and/or requirements;
- d. Criminal actions regarding the SIUs' apparent noncompliance with or violation of any federal pretreatment categorical standards and/or requirements, or local limits and/or requirements;
- e. Assessment of monetary penalties. Identify the amount of penalty in each case and reason for assessing the penalty;
- f. Order to restrict/suspend discharge to the Discharger; and
- g. Order to disconnect the discharge from entering the Discharger.
- **3.** July-December Semiannual Data: For SIU violations/noncompliance during the semiannual reporting period from July 1 through December 31, provide the following information:
 - a. Name and facility address of the SIU;
 - b. Indicate if the SIU is subject to Federal Categorical Standards; if so, specify the category including the subpart that applies;
 - c. For SIUs subject to Federal Categorical Standards, indicate if the violation is of a categorical or local standard;
 - d. Indicate the compliance status of the SIU for the two quarters of the reporting period; and
 - e. For violations/noncompliance identified in the reporting period, provide:
 - (1) The date(s) of violation(s);
 - (2) The parameters and corresponding concentrations exceeding the limits and the discharge limits for these parameters; and
 - (3) A brief summary of the noncompliant event(s) and the steps that are being taken to achieve compliance.

I. Baseline Monitoring Report Update

This section shall provide a list of CIUs added to the pretreatment program since the last annual report. This list of new CIUs shall summarize the status of the respective Baseline Monitoring Reports (BMR). The BMR must contain the information specified in 40 CFR 403.12(b). For each new CIU, the summary shall indicate when the BMR was due; when the CIU was notified by the Discharger of this requirement; when the CIU submitted the report; and/or when the report is due.

J. Pretreatment Program Changes

This section shall contain a description of any significant changes in the Pretreatment Program during the past year including, but not limited to:

- 1. Legal authority;
- 2. Local limits;
- 3. Monitoring/ inspection program and frequency;
- 4. Enforcement protocol;
- 5. Program's administrative structure;
- 6. Staffing level;
- 7. Resource requirements;
- 8. Funding mechanism;
- 9. If the manager of the Discharger's pretreatment program changed, a revised organizational chart shall be included; and
- 10. If any element(s) of the program is in the process of being modified, this intention shall also be indicated.

K. Pretreatment Program Budget

This section shall present the budget spent on the Pretreatment Program. The budget, either by the calendar or fiscal year, shall show the total expenses required to implement the pretreatment program. A brief discussion of the source(s) of funding shall be provided. In addition, the Discharger shall make available upon request specific details on its pretreatment program expense amounts such as for personnel, equipment, and chemical analyses.

L. Public Participation Summary

This section shall include a copy of the public notice as required in 40 CFR 403.8(f)(2)(viii). If a notice was not published, the reason shall be stated.

M. Biosolids Storage and Disposal Practice

This section shall describe how treated biosolids are stored and ultimately disposed. If a biosolids storage area is used, it shall be described in detail including its location, containment features and biosolids handling procedures.

N. Other Pollutant Reduction Activities

This section shall include a brief description of any programs the Discharger implements to reduce pollutants from nondomestic users that are not classified as SIUs. If the Discharger submits any of this program information in an Annual Pollution Prevention Report, reference to this other report shall satisfy this reporting requirement.

O. Other Subjects

Other information related to the Pretreatment Program that does not fit into any of the above categories should be included in this section.

P. Permit Compliance System (PCS) Data Entry Form

The annual report shall include the PCS Data Entry Form. This form shall summarize the enforcement actions taken against SIUs in the past year. This form shall include the following information:

- 1. Discharger's name,
- 2. NPDES Permit number,
- 3. Period covered by the report,
- 4. Number of SIUs in significant noncompliance (SNC) that are on a pretreatment compliance schedule,
- 5. Number of notices of violation and administrative Orders issued against SIUs,
- 6. Number of civil and criminal judicial actions against SIUs,
- 7. Number of SIUs that have been published as a result of being in SNC, and
- 8. Number of SIUs from which penalties have been collected.

APPENDIX H-2

REQUIREMENTS FOR JANUARY-JUNE PRETREATMENT SEMIANNUAL REPORT

The pretreatment semiannual report is due on July 31 for pretreatment program activities conducted from January through June unless an exception has been granted by the Regional Water Board's Executive Officer (e.g., pretreatment programs without any SIUs may qualify for an exception to the pretreatment semiannual report). Pretreatment activities conducted from July through December of each year shall be included in the Pretreatment Annual Report as specified in Appendix H-1. The pretreatment semiannual report shall contain, at a minimum the following information:

A. Influent, Effluent and Biosolids Monitoring

The influent, effluent and biosolids monitoring results shall be evaluated in preparation of this report. The Discharger shall retain analytical laboratory reports with the QA/QC data validation and make these reports available upon request. The Discharger shall also make available upon request a description of its influent, effluent and biosolids sampling procedures. Violations of any parameter that exceed NPDES limits shall be identified and reported. The contributing source(s) of the parameters that exceed NPDES limits shall be investigated and discussed.

B. Significant Industrial User Compliance Status

This section shall contain a list of all SIUs that were not in consistent compliance with all pretreatment standards/limits or requirements for the reporting period. For the reported SIUs, the compliance status for the previous semiannual reporting period shall be included. Once the SIU has determined to be out of compliance, the SIU shall be included in subsequent reports until consistent compliance has been achieved. A brief description detailing the actions that the SIU undertook to come back into compliance shall be provided.

For each SIU on the list, the following information shall be provided:

- 1. Name and facility address of the SIU;
- 2. Indicate if the SIU is subject to Federal Categorical Standards; if so, specify the category including the subpart that applies;
- 3. For SIUs subject to Federal Categorical Standards, indicate if the violation is of a categorical or local standard;
- 4. Indicate the compliance status of the SIU for the two quarters of the reporting period; and
- 5. For violations/noncompliance identified in the reporting period, provide:
 - a. The date(s) of violation(s);
 - b. The parameters and corresponding concentrations exceeding the limits and the discharge limits for these parameters; and

Attachment H

c. A brief summary of the noncompliant event(s) and the steps that are being taken to achieve compliance.

C. Discharger's Compliance with Pretreatment Program Requirements

This section shall contain a discussion of the Discharger's compliance status with the Pretreatment Program Requirements as indicated in the latest Pretreatment Compliance Audit (PCA) Report or Pretreatment Compliance Inspection (PCI) Report. It shall contain a summary of the following information:

- 1. Date of latest PCA or PCI report;
- 2. Date of the Discharger's response;
- 3. List of unresolved issues; and
- 4. Plan(s) and schedule for resolving the remaining issues.

APPENDIX H-3

SIGNATURE REQUIREMENTS FOR PRETREATMENT ANNUAL AND SEMIANNUAL REPORTS

The pretreatment annual and semiannual reports shall be signed by a principal executive officer, ranking elected official, or other duly authorized employee who is responsible for the overall operation of the Discharger (POTW - 40 CFR 403.12 [m]). Signed copies of the reports shall be submitted to the State Water Board and the Regional Water Board through the electronic self-monitoring report (eSMR) module of the California Integrated Water Quality System (CIWQS). Signed copies of the reports shall also be submitted electronically to U.S. EPA at R9Pretreatment@epa.gov or as instructed otherwise.

Pretreatment Program Reports Clean Water Act Compliance Office (WTR-7) Water Division Pacific Southwest Region U.S. Environmental Protection Agency 75 Hawthorne Street San Francisco, CA 94105-3901

Submit electronic copies only to State and Regional Water Boards: Pretreatment Program Manager Regulatory Unit State Water Resources Control Board Division of Water Quality-15th Floor 1001 I Street Sacramento, CA 95814 DMR@waterboards.ca.gov NPDES_Wastewater@waterboards.ca.gov

Pretreatment Coordinator NPDES Wastewater Division SF Bay Regional Water Quality Control Board 1515 Clay Street, Suite 1400 Oakland, CA 94612 (Submit the report as a single Portable Document Format (PDF) file to the Pretreatment Coordinator's folder in the Regional Water Board's File Transfer Protocol (FTP) site. The instructions for using the FTP site can be found at the following internet address: http://www.waterboards.ca.gov/sanfranciscobay/publications_forms/documents/FTP_Discharger _Guide-12-2010.pdf.)

APPENDIX H-4

REQUIREMENTS FOR INFLUENT, EFFLUENT AND BIOSOLIDS MONITORING

The Discharger shall conduct sampling of its treatment plant's influent, effluent and biosolids at the frequency shown in **the pretreatment requirements table** of the Monitoring and Reporting Program (MRP, Attachment E). When sampling periods coincide, one set of test results, reported separately, may be used for those parameters that are required to be monitored by both the influent and effluent monitoring requirements of the MRP and the Pretreatment Program. The Pretreatment Program monitoring reports as required in Appendices H-1 and H-2 shall be transmitted to the Pretreatment Program Coordinator.

A. Reduction of Monitoring Frequency

The minimum frequency of Pretreatment Program influent, effluent, and biosolids monitoring shall be dependent on the number of SIUs identified in the Discharger's Pretreatment Program as indicated in Table H-1.

Table H-1: Minimum Frequency of Pretreatment Program Monitoring							
Number of SIUs	Minimum Frequency						
< 5	Once every five years						
> 5 and < 50	Once every year						
> 50	Twice per year						

If the Discharger's required monitoring frequency is greater than the minimum specified in Table H-1, the Discharger may request a reduced monitoring frequency for that constituent(s) as part of its application for permit reissuance if it meets the following criteria:

The monitoring data for the constituent(s) consistently show non-detect (ND) levels for the effluent monitoring and very low (i.e., near ND) levels for influent and biosolids monitoring for a minimum of eight previous years' worth of data.

The Discharger's request shall include tabular summaries of the data and a description of the trends in the industrial, commercial, and residential customers in the Discharger's service area that demonstrate control over the sources of the constituent(s). The Regional Water Board may grant a reduced monitoring frequency in the reissued permit after considering the information provided by the Discharger and any other relevant information.

B. Influent and Effluent Monitoring

The Discharger shall monitor for the parameters using the required sampling and test methods listed in **the pretreatment table** of the MRP. Any test method substitutions must have received prior written Executive Officer approval. Influent and effluent sampling locations shall be the same as those sites specified in the MRP.

The influent and effluent samples should be taken at staggered times to account for treatment plant detention time. Appropriately staggered sampling is considered consistent with the requirement for

collection of effluent samples coincident with influent samples in Section III.A.3.a(2) of Attachment G. All samples must be representative of daily operations. Sampling and analysis shall be performed in accordance with the techniques prescribed in 40 CFR 136 and amendments thereto. For effluent monitoring, the reporting limits for the individual parameters shall be at or below the minimum levels (MLs) as stated in the Policy for Implementation of Toxics Standards for Inland Surface Waters, Enclosed Bays, and Estuaries of California (2000) [also known as the State Implementation Policy (SIP)]; any revisions to the MLs shall be adhered to. If a parameter does not have a stated ML, then the Discharger shall conduct the analysis using the lowest commercially available and reasonably achievable detection levels.

The following report elements should be used to submit the influent and effluent monitoring results. A similarly structured format may be used but will be subject to Regional Water Board approval. The monitoring reports shall be submitted with the Pretreatment Annual Report identified in Appendix H-1.

- 1. Sampling Procedures, Sample Dechlorination, Sample Compositing, and Data Validation (applicable quality assurance/quality control) shall be performed in accordance with the techniques prescribed in 40 CFR 136 and amendments thereto. The Discharger shall make available upon request its sampling procedures including methods of dechlorination, compositing, and data validation.
- 2. A tabulation of the test results for the detected parameters shall be provided.
- 3. Discussion of Results The report shall include a complete discussion of the test results for the detected parameters. If any pollutants are detected in sufficient concentration to upset, interfere or pass through plant operations, the type of pollutant(s) and potential source(s) shall be noted, along with a plan of action to control, eliminate, and/or monitor the pollutant(s). Any apparent generation and/or destruction of pollutants attributable to chlorination/dechlorination sampling and analysis practices shall be noted.

C. Biosolids Monitoring

Biosolids should be sampled in a manner that will be representative of the biosolids generated from the influent and effluent monitoring events except as noted in (3. below. The same parameters required for influent and effluent analysis shall be included in the biosolids analysis. The biosolids analyzed shall be a composite sample of the biosolids for final disposal consisting of:

- 1. Biosolids lagoons 20 grab samples collected at representative equidistant intervals (grid pattern) and composited as a single grab, or
- 2. Dried stockpile 20 grab samples collected at various representative locations and depths and composited as a single grab, or
- 3. Dewatered biosolids daily composite of 4 representative grab samples each day for 5 days taken at equal intervals during the daily operating shift taken from a) the dewatering units or b) each truckload, and shall be combined into a single 5- day composite.

The U.S. EPA manual, POTW Sludge Sampling and Analysis Guidance Document, August 1989, containing detailed sampling protocols specific to biosolids is recommended as a guidance for sampling procedures. The U.S. EPA manual Analytical Methods of the National Sewage Sludge Survey, September 1990, containing detailed analytical protocols specific to biosolids, is recommended as a guidance for analytical methods.

In determining if the biosolids are a hazardous waste, the Discharger shall adhere to Article 2, "Criteria for Identifying the Characteristics of Hazardous Waste," and Article 3, "Characteristics of Hazardous Waste," of Title 22, California Code of Regulations, sections 66261.10 to 66261.24 and all amendments thereto.

The following report elements should be used to submit the biosolids monitoring results. A similarly structured form may be used but will be subject to Regional Water Board approval. The results shall be submitted with the Pretreatment Annual Report identified in Appendix H-1.

- Sampling Procedures and Data Validation (applicable quality assurance/quality control) shall be performed in accordance with the techniques prescribed in 40 CFR 136 and amendments thereto. The Discharger shall make available upon request its biosolids sampling procedures and data validation methods.
- Test Results Tabulate the test results for the detected parameters and include the percent solids.
- Discussion of Results Include a complete discussion of test results for the detected parameters. If the detected pollutant(s) is reasonably deemed to have an adverse effect on biosolids disposal, a plan of action to control, eliminate, and/or monitor the pollutant(s) and the known or potential source(s) shall be included. Any apparent generation and/or destruction of pollutants attributable to chlorination/dechlorination sampling and analysis practices shall be noted.

The Discharger shall also provide a summary table presenting any influent, effluent or biosolids monitoring data for non-priority pollutants that the Discharger believes may be causing or contributing to interference, pass through or adversely impacting biosolids quality.

APPENDIX B

Comments



(707) 644-8949 (Admin) (707) 644-8976 (Billing) www.VallejoWastewater.org 450 Ryder Street Vallejo, CA 94590

August 21, 2017

Board of Trustees Bob Sampayan Pippin Dew-Costa Erin Hannigan Jess Malgapo Robert McConnell Katy Miessner Hermie Sunga Rozzana Verder-Aliga

District Manager Melissa Morton John Madigan San Francisco Bay Regional Water Quality Control Board 1515 Clay Street, Suite 1400 Oakland, CA 94612

Sent via email to <u>John.Madigan @waterboards.ca.gov</u> Cc: <u>Robert.Schlipf@waterboards.ca.gov</u>; <u>Bill.Johnson@waterboards.ca.gov</u>

SUBJECT: Comments on Tentative Order for Vallejo Flood & Wastewater District

Dear Mr. Madigan:

Thank you for the opportunity to comment on the Tentative Order for reissuance of the NPDES Permit for the Vallejo Flood & Wastewater District, formerly known as Vallejo Sanitation & Flood Control District. Earlier this year, the District selected a new name that more clearly describes what we are and what we do. The previous name, which included the word "sanitation," led many to believe we provide garbage service. This letter serves as official notice of our name change.

We appreciate the diligence and care you have taken in preparing this permit. Our detailed comments are shown in the attached document. We are particularly interested in continuing to implement our ratepayer-funded Upper Lateral Program -- which reimburses property owners for much of the cost of replacing defective sewer laterals -- in lieu of implementing a mandatory sewer lateral replacement program.

Please contact me at (707) 644-8949 or mmorton@vsfcd.com if you have questions or need additional information.

Respectfully submitted,

y peton

Melissa Morton, P.E. District Manager

Enclosure

Vallejo Flood & Wastewater District Wastewater Treatment Plant

Comments Regarding Tentative Order for Reissuance of NPDES Permit No. CA0037699

August 21, 2017

Vallejo Flood & Wastewater District (District) appreciates the opportunity to submit the following comments on the Tentative Order reissuing NPDES Permit (Permit) No. CA0037699 for the discharge of treated wastewater from the District's Wastewater Treatment Plant and its collection system (collectively, the Facility) to the Carquinez Strait and Mare Island Strait, a tributary to Carquinez Strait. The sections being commented on are shown in roughly the same order as they appear in the Tentative Order. To assist Regional Water Board staff, Tentative Order page numbers are provided prior to any markup of permit language consistent with the comment being presented. Proposed language revisions are shown with <u>blue underline</u> text for additions and <u>strikethrough</u> text for deletions.

1. The District requests that the re-issued Permit reference the updated District name.

The District's full name is listed in the document header, as well as the locations noted below and in Table F-4 (see comment # 5).

(Page 1)

Table 1. Discharger Information

Discharger	Vallejo Flood & Wastewater District (formerly Vallejo Sanitation and Flood Control District)
Facility Name	Vallejo <u>Flood & Wastewater Sanitation and Flood Control</u> District Wastewater Treatment Plant and its collection system
:	

(Page 3)

FACILITY INFORMATION

Information describing Vallejo <u>Flood & Wastewater Sanitation and Flood Control</u> District Wastewater Treatment Plant and its collection system (collectively, the Facility) is summarized in Table 1 and Fact Sheet (Attachment F) sections I and II.

1	Dh	<u> </u>	Е	21	
L	г а	ge		- 21	

	C
WDID	2 482012001
CIWQS Place ID	270006
Discharger	Vallejo Flood & Wastewater District (formerly Vallejo Sanitation and Flood Control District)
Facility Name	Vallejo Flood & Wastewater Sanitation and Flood Control District Wastewater Treatment Plant and its collection system
:	· · · · · · · · · · · · · · · · · · ·

- A. The <u>Vallejo Flood & Wastewater District (formerly the Vallejo Sanitation and Flood Control District)</u> (Discharger) owns and operates the Vallejo <u>Flood & Wastewater Sanitation and Flood Control</u> District Wastewater Treatment Plant and its wastewater collection system (collectively, the Facility). The Facility provides secondary treatment of wastewater collected from its service area and discharges to Carquinez Strait (Discharge Point No. 001) and Mare Island Strait (Discharge Point No. 002), a tributary to Carquinez Strait
- 2. The District requests the ability to continue the successful Upper Lateral Program, which provides District funding for replacement of private sewer laterals. The District therefore requests modification of the requirement to develop a new private sewer lateral ordinance (Task 6, Table 5) by combining it with the requirement to continue and expand the Upper Lateral Program (Task 8, Table 5).

The District runs an innovative program to aid homeowners in repairing and replacing defective laterals on private property. The Upper Lateral Program, originally established in 1993 with the specific purpose of controlling inflow & filtration ("I/I"), reimburses property owners for about 80-90% of the cost of lateral repair, excluding surface restoration. The Upper Lateral Program is described in Title Chapter 5.08 of District Code, *Upper Sewer Lateral Evaluation and Repair Program*. The ordinance establishes procedures for prioritizing and funding upper lateral inspections and repairs. The Upper Lateral Program is funded from charges to all customers at \$1.38 per month, similar to an insurance policy. From the program inception in 1993 through July 2017, the District has reimbursed the replacement of 4,247 upper laterals at a total cost of \$8.5 million. As of June 30, 2016 the District had 38,155 connections, 34,361 of which were single family accounts.

The Tentative Order erroneously implies that the District does <u>not</u> have a private sewer lateral ordinance – when, in fact, the Upper Lateral Program is just one type of private sewer lateral ordinance. As implied in the description of Task 8, a mandatory sewer lateral replacement ordinance would be incompatible with the District's existing Upper Lateral Program. The District is proud of the program, and prefers to build on its success rather than mandating sewer lateral replacements at the time of property transfer.

The District recognizes that a recent trend in the San Francisco Bay Area is for private sewer lateral ordinances to require inspection and repair of laterals at the time of property title transfer ("point-of-sale") or major remodeling. By contrast, the District's Upper Lateral Program incentivizes property owners to inspect and repair their sewer laterals even if there is no change in ownership. The program also empowers the District to identify areas vulnerable to I/I due to age, pipe materials, and other factors, and identify the need to replace private sewer laterals for groups of property owners (e.g., entire streets). Then, working with these property owners, the District can target and fund I/I reduction in specific areas.

Similarly, the Upper Lateral Program allows the District to increase the effectiveness of sewer rehabilitation projects by adding lateral replacements to the scope of these projects. For example, the District has recently replaced 70 upper laterals for a total cost of \$113,315 with the completion of the construction projects listed below:

- o 2012 Denny's/Motel 6 Project 2 Upper Laterals, \$17,750
- 2014 Upper Lateral Lower Lateral Main Comprehensive Replacement Project 41 Upper Laterals, \$26,280
- 2016 US Army Reserve Center Sanitary Sewer Main Replacement Project 2 Upper Laterals, \$2,400
- o 2016 Gary Circle Phase II Sanitary Sewer Improvement Project 25 Upper Laterals \$66,885

The District when constructing a project also reaches out to the property owners, letting them know this is a good time to replace their Upper Laterals through the Upper Lateral Program. This was the case with the Bonita Court Sanitary Sewer Replacement Project in 2016, where four residents took advantage of our contractor working on our project and replaced their Upper Laterals at the same time. The District has also recently helped property owners facing financial hardship to participate in the Upper Lateral Program by directly paying contractors, rather than requiring property owners to first finance the repairs and then later seek reimbursement.

The District is one of the few sanitary districts in the region to provide a financial incentive (grant or loan) to assist property owners with the cost of repairs, and the reimbursement provided to homeowners under the current program makes it one of the more generous programs in the region. This reimbursement is particularly welcome in the District's service area, where the real estate market continues to include high rates of foreclosures and sales involving third-party buyers/receivership. In 2016 alone, 2,032 properties changed ownership. As a result, a mandatory sewer replacement ordinance would be particularly complex for the District to administer.

The District's approach allows for funding sewer lateral replacement for low-income customers, and is in the spirit of the State Water Resources Control Board's approach of targeting funding for water and wastewater projects to disadvantaged communities. Much of the District's service area is classified as a disadvantaged community per maps made available by the Department of Water Resources¹.

While many upper lateral replacements are precipitated by overflows and backups, the District took advantage of the wet weather this year to set up metering in the Meadows area. The District expects the study will help pinpoint where capital infrastructure monies – including Upper Lateral Program funds -- can be most effective in ameliorating the large I/I experienced during wet weather events. The District will continue to assess other areas of the community where sewer flows increase significantly during wet weather events, and to target these areas for upper lateral replacement, thereby reducing the need for blending. The unique structure of the District's Upper Lateral Program – in contrast to a point-of-sale program – is crucial to this targeted approach.

The requested revision is shown below:

¹Source: Disadvantaged Communities Mapping Tool, https://gis.water.ca.gov/app/dacs/

(Pages 12 - 14)

Table 5. Specific Tasks to Reduce Blending

Task	Compliance Date
1. Report Annually on Implementation of 10-Year Sanitary Sewer Capital Improvement Plan (CIP) Report progress implementing projects with the potential to reduce peak wet weather flows to the plant as identified in the 10-year CIP adopted in June 2017, including progress identifying project funding and an updated implementation schedule.	With annual SMR due February 1, 2018, and annually thereafter
2. Update Storm Drain Master Plan (SDMP) Prepare a new volume for the SDMP, first prepared circa 2002, that documents current conditions and facilities, and updates evaluations, findings, and recommendations for reducing inflow and infiltration (I/I). The updated SDMP shall include a schedule for its implementation.	January 1, 2019
3. Continue Collection System Rehabilitation and Replacement Complete collection system rehabilitation and replacement costing at least \$1.25 million per year, including but not limited to collection system improvements listed in the 10-year CIP. Report project descriptions and expenditures.	With annual SMR due February 1, 2019, and annually thereafter
 4. Implement Asset Management Program a. Complete and implement an Asset Management Program for critical plant, pump station, and collection system assets based on U.S. EPA's Asset Management Framework. The Asset Management Program shall identify sanitary sewer segments with the highest potential to reduce I/I. It shall also include an assessment of collection system condition and an implementation plan to reduce inflow from areas identified in the SDMP as large sources due to flooding. b. Report status of Asset Management Program, providing updates on plant, pump station, and collection system asset conditions. 	Complete by July 1, 2019 Report with annual SMR due February 1, 2020, and annually thereafter
5. Update 10-Year CIP Update the 10-Year CIP adopted in June 2017 based on the Asset Management Program required by Task 4. The revised CIP shall update the projects selected to reduce peak wet weather flows to the plant based on the Asset Management Program's identification of sanitary sewer segments with the highest potential to reduce I/I. The revised CIP shall also update the implementation schedule for those projects.	July 1, 2021
6. Develop Private Sewer Lateral Ordinance Review the ordinances of Bay Area communities that have successfully adopted measures requiring inspection of private sewer laterals (e.g., upon ownership change). Develop a lateral inspection ordinance appropriate for the service area and present it to the Discharger's governing board for consideration. Notify the Regional Water Board at least 30 days prior to presenting the proposal. Report the status of the proposed lateral inspection ordinance. If not adopted, explain why adoption was infeasible (the Regional Water Board may only approve bypasses if the Discharger has implemented all feasible alternatives to avoid them).	With annual SMR due February 1 each year

Task	Compliance Date
 7. Implement and Revise Ryder Street Storage Basin Standard Operating Procedures (SOPs) Continue to implement and revise as necessary SOPs for the Ryder Street Storage Basin to reduce blended effluent discharges to the greatest extent permitted in light of the basin's primary purpose of preventing sanitary sewer overflows. Report the implementation status of the revised SOPs, the blended effluent discharges reduced and eliminated, and the manner in which the basin was managed to reduce the duration and magnitude of blended discharges. 	With annual SMR due February 1 each year
 8. Continue and Expand Upper Lateral Program a. Make at least \$450,000 per year available for direct reimbursements to property owners for repair or replacement of upper laterals, and promote program to commercial and residential customers, both directly and via community groups and/or local media. b. Report estimated number of upper laterals needing repair or replacement, number of upper laterals repaired or replaced, amount property owners were reimbursed, and public outreach efforts to promote program. Task 8 is no longer required if the residents of the Discharger's service area become subject to a private sewer lateral ordinance developed pursuant to Task 6. c. Review sections of District Code governing the Upper Lateral Program and consider modifications that would be likely to increase the number of laterals replaced annually under the program. Report on the results of the review to the District's Board of Directors. 	Report with annual SMR due February 1 each year
9. Update Sanitary Sewer Overflow Elimination Plan (SSOEP) Prepare a new volume for the District's 2000-2010 SSOEP that documents current conditions and facilities, and updates evaluations, findings, and recommendations for reducing I/I. Recommendations may include work already in the Sanitary Sewer 10-year CIP (Task 1).	Submit with application for permit reissuance 270 days prior to Order expiration date
 10. No Feasible Alternatives Analysis If seeking to continue to bypassing peak wet weather flows around the secondary treatment units based on 40 C.F.R. 122.41(m)(4)(i)(A)-(C), complete a utility analysis that contains all elements described in part 1 of the No Feasible Alternatives Analysis Process in U.S. EPA's proposed peak wet weather policy (<i>National Pollutant Discharge Elimination System Permit Requirements for Peak Wet Weather Discharges from Publicly Owned Treatment Works Treatment Plants Serving Separate Sanitary Sewer Collection Systems</i>, Fed. Reg. Vol. 70, No. 245, pages 76013-76018, December 22, 2005), and demonstrate that the Discharger has met the requirements for Regional Water Board approval listed in Attachment D section I.G.3. 	Submit with application for permit reissuance 270 days prior to Order expiration date

(Page F-13)

The Discharger found increasing treatment capacity infeasible due to cost and space constraints, and found operating additional existing storage basins to reduce blending infeasible because it conflicts with those basins' main purpose of preventing SSOs. The Discharger also found that limiting collection system extensions would not reduce blending because little population growth is expected. Finally, the Discharger found an expanded Upper Lateral Program to be the preferred type of preferable to private sewer lateral ordinance because it the former provides financial incentive for homeowners to repair sewer laterals without a change in ownership; however, it did not find the latter infeasible.

The Discharger's No Feasible Alternatives Analysis is consistent with the requirements of 40 C.F.R. section 122.41(m)(4)(i)(B). Provision VI.5.a of this Order requires all he actions the Discharger found feasible. It also requires the Discharger to pursue a private sewer lateral ordinance and update its Sanitary Sewer Overflow Elimination Plan to document current conditions (and update evaluations, findings, and recommendations for reducing I/I).

3. The District requests the consolidation of effluent monitoring requirements during periods when secondary-treated effluent is conveyed to both the Carquinez Strait outfall (Discharge Point No. 001) and Mare Island Strait outfall (Discharge Point No. 002).

During wet weather conditions, particularly immediately before or after a wet weather blending event, the District typically discharges secondary-treated effluent to both outfalls for a period of several days to weeks. During these conditions, the effluent sent to the two outfalls receives identical biological treatment through the primary and secondary treatment train. This is followed by two independent chlorine dosing systems, chlorine contact basins, and dechlorination systems – one for each outfall.

Concentrations of most water quality constituents that reflect secondary treatment (e.g., suspended solids, oil & grease) or toxic pollutants would not be expected to differ between the two outfalls. Only concentrations of those constituents directly related to chlorination and dechlorination (namely, bacteria and chlorine residual) are expected to differ. To reduce duplicative monitoring, the District requests the ability to collect effluent samples at only one location under these conditions, and to report the result as representative of both outfalls when appropriate (i.e., when not blending). The two outfalls have separate on-line continuous pH and flow metering.

As a related matter, the District suggests that only one set of average weekly and average monthly CBOD and TSS values and average monthly removal rates should be reported, rather than one per outfall. CBOD and TSS values represent the efficiency of secondary treatment, which is identical for both outfalls (except during blending). Blending results will be incorporated using flow volume-weighted averaging.

The requested revisions are shown below.

(Page 5)

B. Percent Removal. The average monthly percent removal of CBOD₅ and TSS at each of Discharge Point Nos. 001 and 002 shall not be less than 85 percent (i.e., in each calendar month, the arithmetic mean of CBOD₅ and TSS, by concentration, for effluent samples collected at Monitoring Locations EFF-001 and EFF-002_EFF-001b combined, and EFF-002, as described in the MRP-shall not exceed 15 percent of the arithmetic mean of the CBOD5 and TSS, by concentration, for influent samples collected at Monitoring Location INF-001 as described in the MRP). During blending, the effluent samples collected at EFF-001b shall be flow-weighted with effluent samples collected at EFF-001 and EFF-001 and EFF-001.

(Page E-3)

Parameter [1]	Units	Sample Type	Minimum Sampling Frequency
Flow ^{[+} 2]	MGD and MG	Continuous	Continuous/D
CBOD ₅ ^[3]	mg/L	C-24	2/Week
TSS ^[3]	mg/L	C-24	2/Week
Oil and Grease	mg/L	Grab	1/Quarter
рН	standard units	Continuous	Continuous/D ^[4]
Chlorine, Total Residual	mg/L	Continuous	Continuous/D ^[5]
Enterococcus Bacteria	MPN/100 mL [6]	Grab	2/Week
Acute Toxicity ^[7]	% survival	C-24	1/Month
Chronic Toxicity ^[8]	TUc	C-24	1/Quarter
Temperature	°C	Grab	1/Month
Copper, Total Recoverable	µg/L	C-24	1/Month
Cyanide, Total ^[9]	μg/L	Grab	1/Month
Dioxin-TEQ	pg/L	Grab	2/Year
Ammonia, Total	mg/L as N	C-24	1/Month

Table E-3. Effluent Monitoring – Monitoring Locations EFF-001 and EFF-002

Footnotes:

[1] All parameters, except dioxin-TEQ and acute and chronic toxicity, shall be monitored at both Monitoring Locations EFF-001 and EFF-002 when discharging from both Discharge Point Nos. 001 and 002. Dioxin-TEQ and acute and chronic toxicity may be monitored at either Monitoring Location EFF-001 or EFF-002.

When discharging to Discharge Point No. 1 only: all parameters will be monitored at EFF-001 only. When discharging to Discharge Point No. 2 only: all parameters will be monitored at EFF-002 only.

When discharging to both Discharge Points No. 1 and 2: Flow rate, total residual chlorine, enterococcus bacteria, and pH shall be monitored at both EFF-001 and EFF-002. All other parameters may be monitored at either EFF-001 or EFF-002 and reported for the outfall receiving most of the flow (typically EFF-002).

^[2] The following flow information shall be reported in monthly self-monitoring reports:

- Daily average flow (MGD)
- Total monthly flow volume (MG)

^[3] CBOD₅ and TSS <u>values, including averages and percent removal, shall be calculated and reported for the outfall receiving most of the flow (typically EFF-002). If blending occurred during the month, sample results from EFF-001b shall be flow-weighted with results from EFF-001 and EFF-002 separately for each outfall. CBOD₅ and TSS samples shall be collected concurrently with influent samples.</u>

(Page F-33 to F-34)

Table 1-10. Womtoring Requirements Summary					
Parameter	Influent INF-001	Effluent EFF-001 and/or EFF-002 ^[1] EFF-001b		Sludge and Biosolids	Receiving Water
Flow	Continuous/D	Continuous/D	1/Day		Support RMP
Volume of Partially-Treated Wastewater Discharged			1/Blending Event		
Blending Duration			1/Blending Event		
CBOD ₅	2/Week	2/Week	1/Year ^[2]		
TSS	2/Week	2/Week	1/Day		
Oil and Grease		1/Quarter			
pН		Continuous/D	1/ Year ^[2]		Support RMP
Chlorine, Total Residual		Continuous/D	Continuous/D		
Enterococcus		2/Week	1/Day		Support RMP
Acute Toxicity		1/Month			Support RMP
Chronic Toxicity		1/Quarter			Support RMP
Temperature		1/Month	1/Year ^[2]		Support RMP
Ammonia, Total		1/Month	1/Year ^[2]		Support RMP
Copper, Total Recoverable		1/Month	1/Year ^[2]		Support RMP
Cyanide, Total	1/Month	1/Month	1/Year ^[2]	Once	Support RMP
Dioxin-TEQ		2/Year			Support RMP
Remaining Priority Pollutants		1/Year			Support RMP
VOCs	2/Year	2/Year		Once	
BNAs	2/Year	2/Year		Once	
Hexavalent Chromium	1/Month	1/Month		Once	
Metals	1/Month	1/Month		Once	
Mercury	1/Month	1/Month		Once	

Table F-10.	Monitoring	Requirements	Summarv

Sampling Frequencies:

Continuous/D = measured continuously, and recorded and reported daily

1/Day = once per day

1/Blending Event = once per blending event

2/Week = twice per week

1/Month = once per month

1/Quarter = once per quarter

2/Year = twice per year

1/Year = once per year

Footnotes:

[1] All parameters, except dioxin TEQ and acute and chronic toxicity, shall be monitored at both Monitoring Locations EFF-001 and EFF-002 when discharging from both Discharge Point Nos. 001 and 002. Dioxin-TEQ and acute and chronic toxicity may be monitored at either Monitoring Location EFF-001 or EFF-002.

When discharging to Discharge Point No. 1 only: all parameters will be monitored at EFF-001 only. When discharging to Discharge Point No. 2 only: all parameters will be monitored at EFF-002 only. When discharging to both Discharge Points No. 1 and 2: Flow rate, total residual chlorine, enterococcus bacteria, and pH shall be monitored at both EFF-001 and EFF-002. All other parameters may be monitored at either EFF-001 or EFF-002 and reported for the outfall receiving most of the flow (typically EFF-002).

^[2] If a TSS sample collected during a blending event exceeds 45 mg/L, the frequency is to be once per day.

4. The District requests that language allowing pH adjustment during acute toxicity testing be modified to more accurately reflect the methods and equipment used during flow-through bioassays.

District laboratory staff adjusts pH using a combination of a continuous pH-sensor/analyzer and automatic addition of analytical-grade acid, so the reference to "manual" adjustment should be removed.

(Page E-6)

4. If the Discharger demonstrates that specific identifiable substances in the discharge are rapidly rendered harmless upon discharge to the receiving water, compliance with the acute toxicity limit may be determined after test samples are adjusted to remove the influence of those substances. Written acknowledgement that the Executive Officer concurs with the Discharger's demonstration and that the adjustment will not remove the influence of other substances must be obtained prior to any such adjustment. The Discharger may manually adjust the pH of acute toxicity samples prior to performing bioassays to minimize ammonia toxicity interference.

5. The District requests the correction of Sanitary Sewer Overflow (SSO) Rates for 2016 and for the San Francisco Bay Region.

The SSO rates for 2016 should be removed or updated, as they are incomplete (per footnote 1, which indicates the information is only complete through June 2016). The SSO rates for the San Francisco Bay region appear to be have been calculated erroneously, as they do not match other recently adopted permits in the region, including those for the East Bay Municipal Utility District (Order No. R2-2015-0018), City of Pacifica (Order No. R2-2017-0013), and Central Contra Costa Sanitary District (Order No. R2-2017-0009). Suggested revisions to Table F-4 are shown below.

(Page F-7)

	Length (miles)	Average Age (years)	2012	2013	2014	2015	2016
Vallejo <u>Flood & Wastewater</u> Sanitation and Flood Control District	590	47	3.2	2.9	3.4	3.4	2.2
Solano County median (> 100 miles) (main and lower lateral lines)	426	37	6.5	6.1	8.9	6.1	3.7
San Francisco Bay Region median of all 132 systems	46	45	3.7 <u>5.2</u>	4 <u>.2</u> <u>5.2</u>	4.4 <u>6.3</u>	2.0 <u>3.7</u>	4 .2

9

Table F-4. Collection System and SSO Rates (SSO/100 miles) (Values based on CIWOS data analysis completed in January 2017)^[1]

6. The District requests the correction of minor errors in the Water Quality-Based Effluent Limitation calculations (Table F-9).

- The maximum background value for Dioxin-TEQ is erroneously listed as the average value. The suggested revision below is consistent with other recently adopted permits in the region, including those for East Bay Municipal Utility District (Order No. R2-2015-0018) and Central Contra Costa Sanitary District (Order No. R2-2017-0009).
- The table incorrectly reports the water quality objectives for total ammonia (chronic objective of 1.7 mg/L and acute objective of 4.9 mg/L, as correctly listed on page F-16 of the Tentative Order). The subsequent revisions to the table below are those values that vary based on the water quality objectives.

The suggested revisions above are consolidated in the table below.

(Pages F-26 – F-27)

1	able r-9. wQ	DEL Calcula	10115		
POLLUTANTS	Cyanide	Copper	Dioxin-TEQ	Ammonia (Acute)	Ammonia (Chronic)
Units	μg/L	μg/L	μg/L	mg/L as N	mg/L as N
Basis and Criteria type	CTR HH	Basin Plan Site Specific Objective	CTR HH	Basin Plan Aquatic Life	Basin Plan Aquatic Life
Criteria -Acute				5.9 4.9	
Criteria -Chronic					1.8 1.7
Site Specific Objective Criteria -Acute	9.4	9.4			
Site Specific Objective Criteria -Chronic	2.9	6.0			
Water Effects Ratio (WER)	1	1	1	1	1
Lowest WQO	2.9	6.0	1.4E-08	5.9 4.9	1.8 1.7
Site Specific Translator - MDEL		0.66			
Site Specific Translator - AMEL		0.38			
Dilution Factor (D) (if applicable)	9	9	0	25	25
No. of samples per month	4	4	4	4	30
Aquatic life criteria analysis required? (Y/N)	Y	Y	N	Y	Y
HH criteria analysis required? (Y/N)	Y	N	Y	N	N
Applicable Acute WQO	9.4	14		5.9 4.9	
Applicable Chronic WQO	2.9	16			1.8 1.7
HH criteria	2.2E+05		1.4E-08		
Background (Maximum Conc for Aquatic Life calc)	0.40	2.5	<u>5.3E-08</u>	0.19	0.11
Background (Average Conc for Human Health calc)	0.40		<u>2.0</u> 5.3 E-08		

Table F-9. WQBEL Calculations

POLLUTANTS	Cyanide	Copper	Dioxin-TEQ	Ammonia (Acute)	Ammonia (Chronic)
Is the pollutant on the 303d list and/or bioaccumulative (Y/N)?	N	N	Y	N	N
ECA acute	90	119		149 123	
ECA chronic	25	135			41
ECA HH	2.2E+06		1.4E-08		
No. of data points <10 or at least 80% of data reported non detect? (Y/N)	N	N	Y	Ν	N
Avg of effluent data points	1.4	7.3	N/A	18	18
Std Dev of effluent data points	0.71	1.9	N/A	7.1	7.1
CV calculated	0.52	0.26		0.39	0.39
CV (Selected) - Final	0.52	0.26	0.60	0.39	0.39
ECA acute mult99	0.36	0.57		0.45	
ECA chronic mult99	0.57	0.75			0.95
LTA acute	33	68		67 55	
LTA chronic	14	101			40 39
minimum of LTAs	14	68		67 <u>55</u>	<u>40 39</u>
AMEL mult95	1.5	1.2	1.6	1.4 1.3	1.1
MDEL mult99	2.8	1.8	3.1	2.2	2.2
AMEL (aq life)	21	84		90 <u>74</u>	44
MDEL (aq life)	40	119		<u>149 123</u>	89
MDEL/AMEL Multiplier	1.9	1.4	2.0	1.7	2.0
AMEL (human hlth)	2.2.E+06		1.4.E-08		
MDEL (human hlth)	4.1.E+06		2.8.E-08		
minimum of AMEL for Aq. life vs HH	21	84	1.4E-08	90<u>74</u>	44
minimum of MDEL for Aq. Life vs HH	40	120	2.8E-08	<u>49 123</u>	89
	10		1 4 5 00		
Previous order limit - AMEL	19	89	1.4.E-08	44	44
Previous order limit - MDEL	40	119	2.8.E-08	86	86
Final limit - AMEL	19	84	1.4E-08	44	44
Final limit - MDEL	40	120	2.8E-08	86	86

7. The following minor errors were found in the Tentative Order, and requested corrections are indicated.

The inclusion of latitude and longitude information for the outfalls to the nearest 0.00001 degrees erroneously implies a precision of just one meter. By contrast, the previous permit specified location to the nearest second (about 30 meters). Rounding to 0.0001 degrees is

more consistent with the precision level of latitude and longitude information in the previous permit.

(Page 1)

Discharge Point	Effluent Description	Discharge Point Latitude	Discharge Point Longitude	Receiving Water
001	Secondary treated effluent	38.0647 2	-122.2283 3	Carquinez Strait
002	Secondary treated effluent	38.0897 2	-122.2533 3	Mare Island Strait, a tributary to Carquinez Strait

(Page E-3)

^[2] CBOD₅ and TSS samples shall be collected currently concurrently with effluent samples.

(Table E-7 on page E-13)

1/Year	Closest-October January 1 before or after Order effective date ^[1]	January 1 through December 31
--------	--	-------------------------------

(Page F-32)

2. Effluent Monitoring. Effluent monitoring at Monitoring Locations EFF-001 and EFF-002 is necessary to evaluate compliance with this Order's effluent limitations, conduct future reasonable potential analyses, and evaluate compliance with Prohibition III.D, which prohibits average dry weather influent-effluent flow greater than 15.5 MGD. Effluent monitoring at Monitoring Location EFF-001b is necessary to evaluate compliance during wet weather blending events and to differentiate these data from those collected when no bypass is taking place.

APPENDIX C

Response to Comments

CALIFORNIA REGIONAL WATER QUALITY CONTROL BOARD SAN FRANCISCO BAY REGION

RESPONSE TO WRITTEN COMMENTS

on the Tentative Order for Vallejo Flood and Wastewater District (formerly Vallejo Sanitation and Flood Control District) Wastewater Treatment Plant and Wastewater Collection System, Vallejo, Solano County

On August 21, 2017, the Regional Water Board received written comments from the Vallejo Flood and Wastewater District (formerly Vallejo Sanitation and Flood Control District) regarding a tentative order distributed on July 21, 2017, for public comment.

Regional Water Board staff has summarized the comments, shown below in *italics* (paraphrased for brevity) and followed each comment with a response. For the full content and context of the comments, please refer to the comment letter.

All revisions to the tentative order are shown with underline <u>text</u> for additions and strikethrough text for deletions.

Vallejo Flood and Wastewater District

Comment 1: The District requests that the tentative order reference its new name, the Vallejo Flood and Wastewater District.

Response: We agree and revised Table 1 as follows:

	8	
DischargerVallejo Flood and Wastewater District (formerly Vallejo Sanitation ar Flood Control District)		
Facility NameVallejo Sanitation and Flood and Wastewater Control District Wastewater Treatment Plant and its collection system		
Facility Address	450 Ryder Street Vallejo, CA 94590 Solano County	
:	:	

Table 1. Discharger Information

We revised section I as follows:

Information describing Vallejo <u>Flood and Wastewater</u> Sanitation and Flood Control District Wastewater Treatment Plant and its collection system (collectively, the Facility) is summarized in Table 1 and Fact Sheet (Attachment F) sections I and II. We revised Fact Sheet Table F-1 as follows:

WDID	2 482012001
CIWQS Place ID	270006
Discharger	Vallejo Flood and Wastewater District (formerly Vallejo Sanitation and Flood Control District)
Facility Name	Vallejo <u>Flood and Wastewater</u> Sanitation and Flood Control District Wastewater Treatment Plant and its collection system
:	

Table F-1. Facility Information

We revised Fact Sheet section I.A as follows:

The Vallejo <u>Flood and Wastewater District (formerly the</u> Sanitation and Flood Control District) (Discharger) owns and operates the Vallejo <u>Flood and</u> <u>Wastewater</u> <u>Sanitation and Flood Control</u> District Wastewater Treatment Plant and its wastewater collection system (collectively, the Facility). The Facility provides secondary treatment of wastewater collected from its service area and discharges to Carquinez Strait (Discharge Point No. 001) and Mare Island Strait (Discharge Point No. 002), a tributary to Carquinez Strait.

Finally, we revised the document headers to reflect the District's new name.

Comment 2: The District requests that we revise Table 5 to combine the requirement to develop a private sewer lateral ordinance (Task 6) with the requirement to continue and expand the District's Upper Lateral Program (Task 8). The District states that, contrary to the tentative order's implication, it already has a private sewer lateral ordinance, which establishes the District's Upper Lateral Program.

The District states that its Upper Lateral Program provides District funding for voluntary replacement of upper sewer laterals; the District raises these funds through a dedicated sewer service charge. The District states that an ordinance for mandatory upper lateral replacement at point of sale, as required by Task 6, would be incompatible with the Upper Lateral Program and points out that Task 8 states that the District need not continue the Upper Lateral Program once it adopts a private sewer lateral ordinance. Also, the District states that the Upper Lateral Program is more appropriate for its service area, in which a substantial number of property sales are third-party sales resulting from foreclosures or sales of otherwise distressed properties; the District states that much of its service area is low-income or otherwise disadvantaged. The additional cost of mandatory upper lateral repair or replacement at point of sale could cause many such sales to be abandoned; meanwhile, the Upper Lateral Program provides funding that is otherwise unavailable to many of the District's customers. Thus, the District states that the Upper Lateral Program may result in more upper lateral replacements and repairs than a mandatory point-of-sale ordinance would. Finally, the District states that the substantial number of foreclosure and distressed sales in its service area would make administering a mandatory point-of-sale ordinance very complex.

The District also points out that the Upper Lateral Program provides it flexibility to target areas where inflow and infiltration (I/I) is greatest and repairs are most needed. The District lists

several upper lateral repair projects it was able to add to sewer main repair projects through the Upper Lateral Program, and proposes to pursue additional projects that combine sewer main, middle lateral, and upper lateral repairs and replacements.

Response: We agree. We have encouraged mandatory point-of-sale upper lateral ordinances because they are generally the most effective approach; however, we concur that the District's Upper Lateral Program is likely to be as effective, particularly if expanded through significant outreach, considering the low-income and disadvantaged parts of the District's service area. We revised Table 5 as follows:

Task	Compliance Date
	:
 5. Update 10-Year CIP Update the 10-Year CIP adopted in June 2017 based on the Asset Management Program required by Task 4 	July 1, 2021
6. Develop Private Sewer Lateral Ordinance Review the ordinances of Bay Area communities that have successfully adopted measures requiring inspection of private sewer laterals (e.g., upon ownership change). Develop a lateral inspection ordinance appropriate for the service area and present it to the Discharger's governing board for consideration. Notify the Regional Water Board at least 30 days prior to presenting the proposal. Report the status of the proposed lateral inspection ordinance. If not adopted, explain why adoption was infeasible (the Regional Water Board may only approve bypasses if the Discharger has implemented all feasible alternatives to avoid them).	With annual SMR due February 1 each year
 7 6. Implement and Revise Ryder Street Storage Basin Standard Operating Procedures (SOPs) Continue to implement and revise as necessary SOPs for the Ryder Street Storage Basin to reduce blended effluent discharges to the greatest extent permitted in light of the basin's primary purpose of preventing sanitary sewer overflows 	With annual SMR due February 1 each year
 8 <u>7</u>. Continue and Expand Upper Lateral Program a. Make at least \$450,000 per year available for direct reimbursements to property owners for repair or replacement of upper laterals and promote the program to commercial and residential customers directly and through community groups and local media. Such outreach shall include targeted outreach to introduce the Upper Lateral Program to realtors and to property sellers and buyers at the point of sale. The Discharger shall also target combined sewer main / lower lateral / upper lateral repair projects at portions of its service area with high I/I. b. Report estimated number of upper laterals needing repair or replacement, number of upper laterals repaired or replaced, amount property owners were reimbursed, and public outreach efforts to promote program. Task 8 is no longer required if the residents of the Discharger's service area become subject to a private sewer lateral ordinance developed pursuant to Task 6. 	Report with annual SMR due February 1 each year

Task	Compliance Date
<u>c.</u> Review sections of the District Code governing the Upper Lateral Program. Propose modifications to increase the Upper Lateral Program's effectiveness and the number of laterals replaced annually to the District's Board of Directors.	
9 <u>8</u> . Update Sanitary Sewer Overflow Elimination Plan (SSOEP) Prepare a new volume for the District's 2000-2010 SSOEP that documents current conditions and facilities, and updates evaluations, findings, and recommendations for reducing I/I	Submit with application for permit reissuance 270 days prior to Order expiration date
10 9. No Feasible Alternatives Analysis If seeking to continue to bypassing peak wet weather flows around the secondary treatment units based on 40 C.F.R. 122.41(m)(4)(i)(A)-(C), complete a utility analysis	Submit with application for permit reissuance 270 days prior to Order expiration date

We revised Fact Sheet section IV.A.3.b as follows:

...The Discharger also found that limiting collection system extensions would not reduce blending because little population growth is expected. Finally, the Discharger found an expanded revising its existing private sewer lateral ordinance to expand its Upper Lateral Program more appropriate for its service area than preferable to a mandatory point-of-sale private sewer lateral ordinance because the former it provides financial incentive for homeowners to repair sewer laterals without a change in ownership and provides direct funding to its low-income and disadvantaged communities; however, it did not find the latter infeasible.

Comment 3: The District requests that we revise the tentative order to allow the District to monitor most pollutants at a single monitoring location when it discharges secondary-treated effluent at both Carquinez Strait (Discharge Point No. 001) and Mare Island Strait (Discharge Point No. 002). The Discharger typically discharges secondary-treated effluent at both discharge points for days to weeks immediately before or after discharging blended effluent at Discharge Point No. 001 (during wet weather). The District's secondary treatment systems treat all wastewater (except when blending); therefore, monitoring at a single location can accurately represent conventional pollutants and toxic pollutants at both discharge points. The District disinfects and dechlorinates effluent independently at each outfall; therefore, the District should continue to monitor pollutants directly related to chlorination and de-chlorination, such as bacteria and chlorine residual, separately at each outfall. The District should also continue to monitor flow and pH at each outfall.

The District also suggests that it report carbonaceous biochemical oxygen demand (CBOD₅) and total suspended solids (TSS) monthly average concentration and percent removal for both outfalls combined, rather than separately at each outfall, to represent its secondary treatment efficiency accurately. The District proposes to include blended effluent in its overall monthly average concentration and percent removal calculations through flow volume-weighted averaging.

Response: We agree. We revised section IV.B of the tentative order as follows:

Percent Removal. The average monthly percent removal of CBOD₅ and TSS at each of Discharge Point Nos. 001 and 002 <u>combined</u> shall not be less than 85 percent (i.e., in each calendar month, the arithmetic mean of CBOD₅ and TSS₇ by concentration<u>s</u>, for in effluent samples collected at Monitoring Locations EFF-001 and EFF-001b combined, and EFF-002, as described in the MRP, shall not exceed 15 percent of the arithmetic mean of the CBOD₅ and TSS₇ by concentration<u>s</u>, for in influent samples collected at Monitoring Location INF-001 as described in the MRP). For a calendar month in which the Discharger discharges blended effluent at Discharge Point No. 001, the CBOD₅ and TSS monthly arithmetic mean and percent removal shall include results of blended effluent samples collected at Monitoring Location EFF-001b flow-weighted with effluent samples collected at Monitoring Locations EFF-002.

We revised the footnotes to MRP Table E-3 as follows:

- ^[1] When discharging from Discharge Point No. 001 only, all All parameters, except dioxin-TEQ and acute and chronic toxicity, shall be monitored at both Monitoring Locations EFF-001; when discharging from Discharge Point No. 002 only, all parameters shall be monitored at Monitoring Location and EFF-002. wWhen discharging from Discharge Point Nos. 001 and 002. Dioxin TEQ and acute and chronic toxicity may be monitored at either Monitoring Location EFF-001 or EFF-002. flow, total residual chlorine, enterococcus bacteria, and pH shall be monitored at both Monitoring Locations EFF-001 and EFF-002; all other parameters shall be monitored at Monitoring Location EFF-001 or EFF-002.
- ^[2] The following flow information shall be reported in monthly selfmonitoring reports:
 - Daily average flow (MGD)
 - Total monthly flow volume (MG)
- ^[3] CBOD₅ and TSS monthly average concentration and percent removal shall be calculated and reported separately for each outfall for Discharge Point Nos. 001 and 002 combined. For a calendar month in which the Discharger discharges blended effluent at Discharge Point No. 001, the CBOD₅ and TSS monthly average and percent removal calculations shall include flow-weighted results of blended effluent samples collected at Monitoring Location EFF-001b. CBOD₅ and TSS samples shall be collected concurrently with influent samples.
- ^[4] If pH is monitored continuously, the minimum, maximum, and average pH for each day shall be reported in self-monitoring report.
- ł

We revised footnote 1 to Fact Sheet Table F-10 as follows:

^[1] When discharging from Discharge Point No. 001 only, all All parameters, except dioxin-TEQ and acute and chronic toxicity, shall be monitored at both Monitoring Locations EFF-001: when discharging from Discharge Point No. 002 only, all parameters shall be monitored at Monitoring Location and EFF-002. wWhen discharging from Discharge Point Nos. 001 and 002... Dioxin-TEQ and acute and chronic toxicity may be monitored at either Monitoring Location EFF-001 or EFF-002. flow, total residual chlorine, enterococcus bacteria, and pH shall be monitored at both Monitoring Locations EFF-001 and EFF-002; all other parameters shall be monitored at Monitoring Location EFF-001 or EFF-002.

Comment 4: The District requests that we remove the reference to "manual" pH adjustment of acute toxicity samples in the Monitoring and Reporting Program (MRP). District laboratory staff uses an automated system to adjust the pH of acute toxicity samples.

Response: We agree and revised MRP section V.A.4 as follows:

If the Discharger demonstrates that specific identifiable substances in the discharge are rapidly rendered harmless upon discharge to the receiving water, compliance with the acute toxicity limit may be determined after test samples are adjusted to remove the influence of those substances. Written acknowledgement that the Executive Officer concurs with the Discharger's demonstration and that the adjustment will not remove the influence of other substances must be obtained prior to any such adjustment. The Discharger may manually adjust the pH of acute toxicity samples prior to performing bioassays to minimize ammonia toxicity interference.

Comment 5: The District requests that we revise Fact Sheet Table F-4 to remove or update the sanitary sewer overflow (SSO) rates for 2016 and to revise the SSO rates for the San Francisco Bay Region. The District points out that the 2016 SSO rates do not represent the entire year and the SSO rates for the Region do not match those listed in other recent permits.

Response: We partly agree. The 2016 SSO rates in the tentative order were correct for the District and Solano County; however, the SSO rates for the Region were based on partial data for 2016 and were incorrect for 2012-15. We revised Fact Sheet Table F-4 to include Regional SSO rates based on data for all of 2016 and to correct the 2012-15 Regional SSO rates as follows:

	Length (miles)	Average Age (years)	2012	2013	2014	2015	2016
Vallejo <u>Flood and</u> <u>Wastewater</u> Sanitation and Flood Control District	590	47	3.2	2.9	3.4	3.4	2.2
Solano County median (> 100 miles) (main and lower lateral lines)	426	37	6.5	6.1	8.9	6.1	3.7
San Francisco Bay Region median of all 132 <u>133</u> systems	46	45	3.7 <u>5.2</u>	4 <u>.2</u> 5.2	4.4 <u>6.3</u>	2.0 <u>3.7</u>	4 <u>.2</u> 4.3

Table F-4. Collection System and SSO Rates (SSO/100 miles)
(Values based on CIWOS data analysis completed in January March 2017) ^[1]

Footnote:

^[1] The State Water Board's *Enrollee's Guide to the SSO Database* defines "Total number of SSOs per 100 miles of Sewer" as "... the number of SSOs, for which the reporting Enrollee is responsible, for every 100 miles of pipe or sewer lines in an Enrollee's sanitary sewer system. Due to the large variation in facility specific characteristics, this metric should only be viewed as a rough comparison of the operation and maintenance performance of Enrollees and their sanitary sewer systems." The information in this table is complete through June 2016.

Comment 6: The District requests that we correct minor errors in Fact Sheet Table F-9. Specifically, the District comments that the tentative order erroneously lists the maximum background dioxin toxicity equivalents (dioxin-TEQ) concentration as the average, and incorrectly reports the water quality objectives for total ammonia. The District comments that Fact Sheet section IV.C.2.a.i correctly indicates the chronic ammonia objective of 1.7 milligrams per liter (mg/L) and acute objective of 4.9 mg/L.

Response: We agree and revised Fact Sheet Table F-9 as follows:

Table F-9. WQBEL Calculations					
POLLUTANTS	:	Copper	Dioxin- TEQ	Ammonia (Acute)	Ammonia (Chronic)
Units	:	μg/L	μg/L	mg/L as N	mg/L as N
Basis and Criteria type	:	Basin Plan Site Specific Objective	CTR HH	Basin Plan Aquatic Life	Basin Plan Aquatic Life
Criteria -Acute	:			<u>4.9</u> 5.9	
Criteria -Chronic	:				1.8 <u>1.7</u>
Site Specific Objective Criteria - Acute	1	9.4			
	:	:			:
Water Effects Ratio (WER)	:	1	1	1	1
Lowest WQO	:	6.0	1.4E-08	<u>4.9</u> 5.9	<u>1.8</u> <u>1.7</u>
Site Specific Translator - MDEL	:	0.66			
	:	1		:	:
	:				
Applicable Acute WQO	:	14		<u>4.9</u> 5.9	
Applicable Chronic WQO	:	16			<u>1.8 1.7</u>
HH criteria	:		1.4E-08		
Background (Maximum Conc for Aquatic Life calc)	:	2.5	<u>5.3E-08</u>	0.19	0.11
Background (Average Conc for Human Health calc)	:		5.3E-08 <u>2.0</u> E-08		
Is the pollutant on the 303d list and/or bioaccumulative (Y/N)?	:	N	Y	Ν	Ν
ECA acute	:	119		149 123	
ECA chronic	:	113		<u></u>	41
	:	135	:		41
: ECA chronic mult99	:	: 0.75	:	:	: 0.95
	:				
LTA acute		68		67 <u>55</u>	

 Table F-9. WQBEL Calculations

POLLUTANTS	÷	Copper	Dioxin- TEQ	Ammonia (Acute)	Ammonia (Chronic)
LTA chronic	:	101			40
minimum of LTAs	:	68		67 <u>55</u>	40
	:				
AMEL mult95	:	1.2	1.6	<u>1.4 1.3</u>	1.1
MDEL mult99	:	1.8	3.1	2.2	2.2
AMEL (aq life)	:	84		90 <u>74</u>	44
MDEL (aq life)	:	119		149 <u>123</u>	89
	:				
:	:			:	:
	:				
minimum of AMEL for Aq. life vs HH	:	84	1.4E-08	90 <u>74</u>	44
minimum of MDEL for Aq. Life vs HH	:	119	2.8E-08	149 <u>123</u>	89
	:				
:	:				

Comment 7: The District requests several minor revisions.

Response: We agree and revised Table 2 of the tentative order as follows:

 Table 2. Discharge Locations

Discharge Point	Effluent Description	Discharge Point Latitude	Discharge Point Longitude	Receiving Water
001	Secondary treated effluent	38.0647 2	-122.2283 3	Carquinez Strait
002	Secondary treated effluent	38.0897 2	-122.2533 3	Mare Island Strait, a tributary to Carquinez Strait

We revised footnote 2 of MRP Table E-2 as follows:

^[2] CBOD₅ and TSS samples shall be collected <u>con</u>currently with effluent samples.

We revised MRP Table E-7 as follows:

Table E-7. Monitoring Periods

Sampling Frequency	Monitoring Period Begins On	Monitoring Period
:	1	:
1/Quarter	Closest January 1, April 1, July 1, or October 1 before or after Order effective date ^[1]	January 1 through March 31 April 1 through June 30 July 1 through September 30 October 1 through December 31
1/Year	Closest October January 1 before or after Order effective date ^[1]	January 1 through December 31

Sampling Frequency	Monitoring Period Begins On	Monitoring Period
2/Year	Closest January 1 or July 1 before or after Order effective date ^[1]	January 1 through June 30 July 1 through December 31
:	: :	: :

We revised Fact Sheet section VII.A.2 as follows:

Effluent Monitoring. Effluent monitoring at Monitoring Locations EFF-001 and EFF-002 is necessary to evaluate compliance with this Order's effluent limitations, conduct future reasonable potential analyses, and evaluate compliance with Prohibition III.D, which prohibits average dry weather influent effluent flow greater than 15.5 MGD. Effluent monitoring at Monitoring Location EFF-001b is necessary to evaluate compliance during wet weather blending events and to differentiate these data from those collected when no bypass is taking place.