# Leaching Fractions Achieved in South Delta Soils under Alfalfa Culture

Michelle Leinfelder-Miles

**Delta Crops Resource Management Advisor** 

UC Cooperative Extension, San Joaquin County

State Water Resources Control Board Hearing

Stockton, CA

December 16, 2016



Why is salinity an important consideration in (Delta) agriculture? Salt problems occur on approximately one-third of all irrigated land in the world.

- In general,
  - Parent material weathers to form salts.
  - Some soil amendments may contain salt.
  - Salts are carried in irrigation water.
  - Influenced by shallow, saline groundwater.

- In the Delta,
  - Many soils have low permeability and are difficult to leach.
  - Surface water used for irrigation, and quality may be degraded when it reaches the Delta.
  - Below sea level.

# **Effects of Salinity on Plant Growth**

• Osmotic stress

(most common means by which salt impairs plant growth)

- Specific ion toxicities
- Degraded soil conditions that limit plant water availability





# Leaching is the Primary Management Strategy for Salinity

- Leaching must be practiced when soil salinity has the potential to impact yield.
- Leaching occurs when water is applied in excess of soil moisture depletion due to evapotranspiration (ET).
- Leaching may occur during the rainy season or whenever an irrigation event occurs.
- Leaching fraction (Lf) is the fraction of the total applied water that passes below the root zone.
- The purpose of this study was to gain knowledge of the current leaching fractions achieved in south Delta soils under alfalfa culture.

## **Research Project:**

#### Leaching Fractions Achieved in South Delta Soils under Alfalfa Culture (2013-2015)

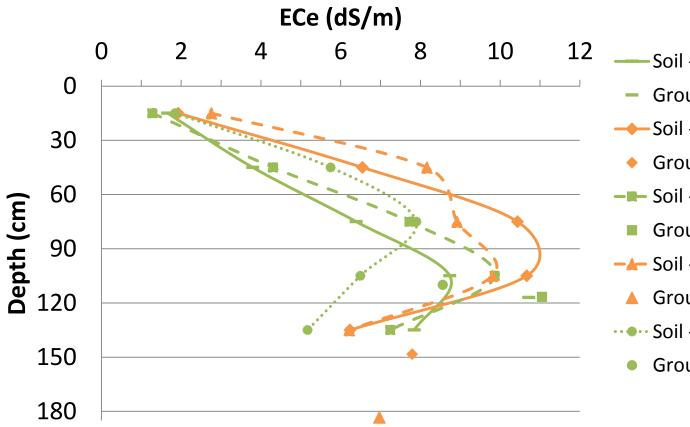
Site	Water Source	Soil Series
1	San Joaquin River	Merritt silty clay loam
2	Old River	Merritt silty clay loam
3	San Joaquin River	Merritt silty clay loam
4	Middle River	Merritt silty clay loam
5	Paradise Cut	Grangeville fine sandy loam
6	Grant Line Canal	Grangeville fine sandy loam
7	North Canal	Ryde clay loam



	2013				2014			
Site	RZ Dep	ECe†	ECw*	Lf	RZ Dep	ECe†	ECw*	Lf
	(cm)	(dS/m)	(dS/m)	(%)	(cm)	(dS/m)	(dS/m)	(%)
1	100	11.2	0.54	3	120	9.8	0.54	3
2	150	14.1	0.74	3	130	9.8	0.88	5
3	140	1.4	0.57	21	140	1.2	0.40	18
4	150	9.5	0.47	3	120	10.7	0.57	2
5	130	3.6	1.78	25	130	4.1	1.93	26
6	120	8.1	0.85	6	130	9.8	0.87	5
7	140	3.1	0.36	7	150	3.8	0.49	8

+Salinity of the soil saturated paste at the base of the root zone.\*Seasonal average applied water salinity.

Soil Salinity – Site 1 – Silty Clay Loam

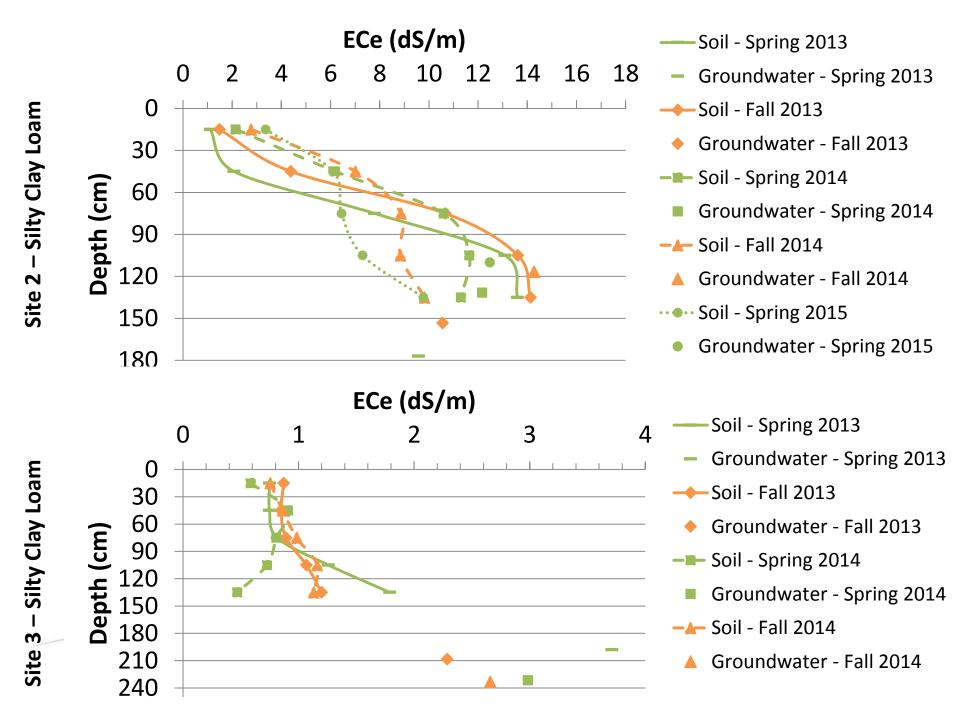


- ----- Soil Spring 2013
- Groundwater Spring 2013
- Groundwater Fall 2013

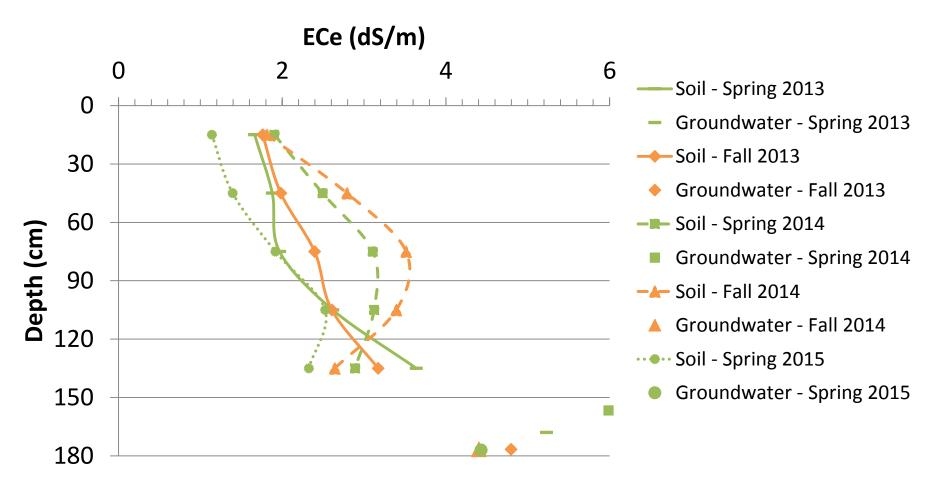
-- Soil - Spring 2014

- Groundwater Spring 2014
- Soil Fall 2014
- 🔺 Groundwater Fall 2014
- ••••• Soil Spring 2015
  - Groundwater Spring 2015

- Soil salinity increased from spring to fall in both 2013 and 2014.
- Shallow spring groundwater appeared to be impairing leaching .



#### Soil Salinity – Site 5 – Fine Sandy Loam



 Highest seasonal applied water salinity, but lower root zone salinity compared to other sites. This soil was more easily leached than the clay loam soils.

	20	)13	2014			
	Number of	Annual Yield	Number of	Annual Yield		
Site	Cuttings	(tons/acre)	Cuttings	(tons/acre)		
1	6	8.2	6	5.6		
2	6	11.9	6	9.3		
3	6	8.3	7	4.4		
4	6	8.1	6	5.4		
5	5	9.8	5	9.2		
6	6	10.4	6	8.2		
7	6	8.4	6	7.8		



# Conclusions

- Salinity is a problem in the Delta because soils have low permeability, surface irrigation water may be degraded, saline groundwater is shallow, and elevation is below sea level.
- Under current water quality conditions, data illustrate that achieved leaching fractions are low and salts are building up in the soil to levels that have the potential to reduce crop yields.
- The Delta's unique growing conditions and best management practices put constraints on growers' ability to leach salts.
- Salinity will continue to impact Delta agriculture, especially under conditions of limited water supplies or higher surface water salinity.

